Report Builder

Lightcast Q2 2022 Data Set

March 2023

Parameters

Select Timeframe: Mar 2021 - Feb 2023

:

Description
Summary
Advertised Salary
Advertised Wage Trend
Regions
Skills
Certifications
Companies

D .		
KP	אוכ	۱nc
110	510	1113

Code	Description
E06000007	Warrington
E06000049	Cheshire East

Minimum Experience Required: Any

Education Level: Any

Keyword Search:

Posting Type: Active Postings

Description
Occupations
Job Titles
Industries
Posting Sources
Skill Subcategories
Trends
Timeseries

Description

E06000050 Cheshire West and Chester

Code

Job Postings Summary

284,375

Unique Postings 753,843 Total Postings 3:1

Posting Intensity

Regional Average: 3:1

33 days

Median Posting Duration Regional Average: 33 days

There were **753**,843 total job postings for your selection from March 2021 to February 2023, of which **284**,375 were unique. These numbers give us a Posting Intensity of **3-to-1**, meaning that for every 3 postings there is 1 unique job posting.

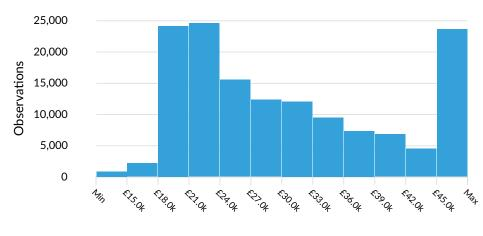
This is close to the Posting Intensity for all other occupations and companies in the region (3-to-1), indicating that they are putting average effort toward hiring for this position.

Advertised Salary

There are 143,140 advertised salary observations (50% of the 284,375 matching postings).

£27.7k

Median Advertised Salary

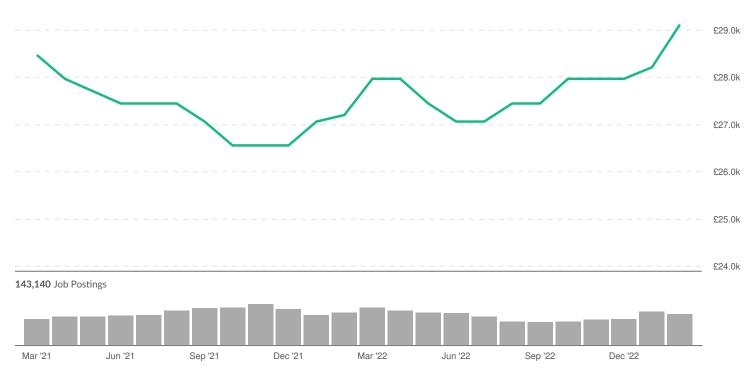


Advertised Salary

Advertised Wage Trend



£27.7k Median



Top Cities Posting

City	Total/Unique (Mar 2021 - Feb 2023)	Posting Intensity	Median Posting Duration
Warrington	207,581 / 83,238	2:1	33 days
Chester, Cheshire West and Chester	185,906 / 65,565	3:1	33 days
Crewe, Cheshire East	91,138 / 32,833	3:1	33 days
Macclesfield, Cheshire East	70,629 / 21,583	3:1	33 days
Ellesmere Port, Cheshire West and Chester	36,261 / 15,281	2:1	35 days
Knutsford, Cheshire East	28,284 / 11,858	2:1	33 days
Wilmslow, Cheshire East	22,778 / 10,036	2:1	33 days
Northwich, Cheshire West and Chester	22,752 / 9,964	2:1	33 days
Winsford, Cheshire West and Chester	15,707 / 5,843	3:1	33 days
Nantwich, Cheshire East	13,610 / 5,722	2:1	32 days
Congleton, Cheshire East	11,836 / 4,641	3:1	35 days
Sandbach, Cheshire East	7,958 / 3,482	2:1	33 days
Alderley Edge, Cheshire East	8,397 / 3,410	2:1	31 days
Middlewich, Cheshire East	6,362 / 2,740	2:1	32 days
Frodsham, Cheshire West and Chester	5,271 / 1,830	3:1	33 days
Lymm, Warrington	5,198 / 1,259	4:1	35 days
Neston, Cheshire West and Chester	2,991 / 1,214	2:1	33 days
Poynton, Cheshire East	4,187 / 1,203	3:1	34 days
Tarporley, Cheshire West and Chester	4,102 / 1,154	4:1	32 days
Malpas, Cheshire West and Chester	1,083 / 606	2:1	34 days
Great Sankey, Warrington	1,009 / 581	2:1	36 days
Disley, Cheshire East	711 / 288	2:1	32 days
Latchford, Warrington	92 / 44	2:1	35 days

Top Local Authorities Posting

Local Authority	Total/Unique (Mar 2021 - Feb 2023)	Posting Intensity	Median Posting Duration
Cheshire West and Chester	274,073 / 101,457	3:1	33 days
Cheshire East	265,890 / 97,796	3:1	33 days
Warrington	213,880 / 85,122	3:1	33 days

Top County/Unitary Authorities Posting

County/Unitary Authority	Total/Unique (Mar 2021 - Feb 2023)	Posting Intensity	Median Posting Duration
Cheshire West and Chester	274,073 / 101,457	3:1	33 days
Cheshire East	265,890 / 97,796	3:1	33 days
Warrington	213,880 / 85,122	3:1	33 days

Top Gov't Office Regions Posting

Gov't Office Region	Total/Unique (Mar 2021 - Feb 2023)	Posting Intensity	Median Posting Duration
North West	5,235,444 / 1,973,487	3:1	33 days

Top Countries Posting

Country	Total/Unique (Mar 2021 - Feb 2023)	Posting Intensity	Median Posting Duration
England	41,283,772 / 15,394,531	3:1	33 days



5,000

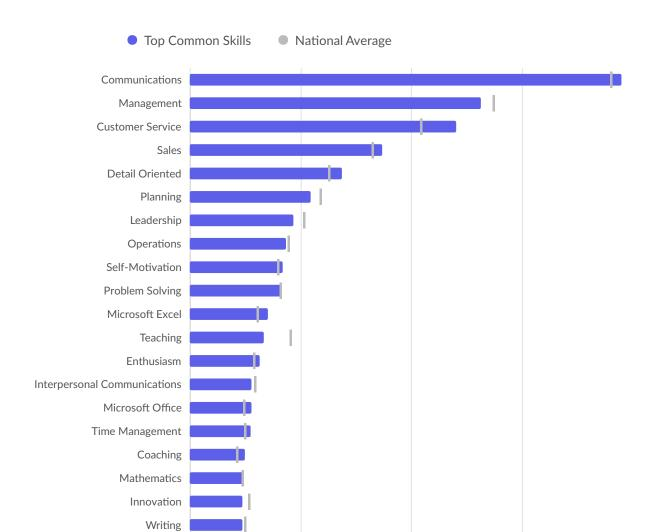
10,000

15,000

Top Specialized Skills	Unique Postings	National Average
Finance	16,699	17,960
Marketing	14,027	16,617
Auditing	12,512	13,819
Accounting	12,376	14,068
Key Performance Indicators (KPIs)	12,310	10,434
Warehousing	10,579	9,192
Invoicing	10,356	8,402
Nursing	8,156	6,576
Personal Care	7,345	4,969
Mental Health	6,913	5,644
Customer Relationship Management	6,572	6,438
Procurement	6,508	6,624
Agile Methodology	6,282	9,680

0

Risk Analysis	6,193	6,183
Business Development	5,749	7,683
Sales Prospecting	5,415	5,303
Housekeeping	5,283	4,213
Supply Chain	5,186	4,283
Data Analysis	5,091	6,154
Purchasing	5,084	4,495



Top Common Skills	Unique Postings	National Average
Communications	77,967	75,903
Management	52,567	54,685
Customer Service	48,056	41,534
Sales	34,814	32,829
Detail Oriented	27,492	24,899
Planning	21,851	23,487
Leadership	18,674	20,433
Operations	17,430	17,724
Self-Motivation	16,753	15,682
Problem Solving	16,507	16,157
Microsoft Excel	14,143	12,025
Teaching	13,342	18,031
Enthusiasm	12,591	11,462

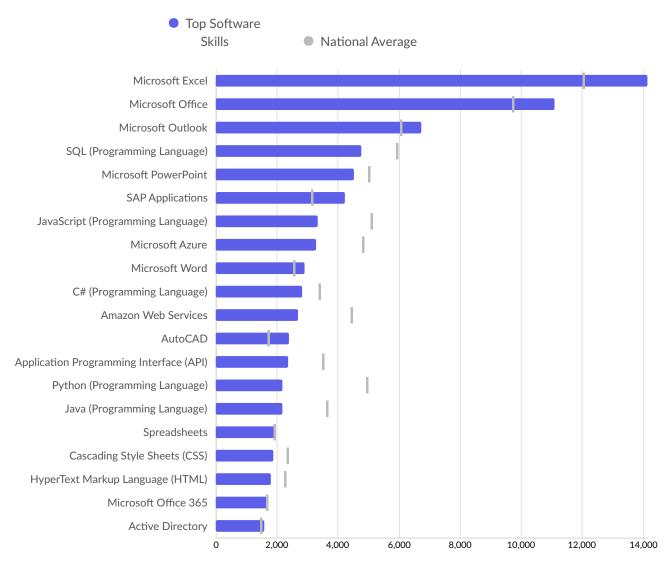
20,000

40,000

60,000

0

Microsoft Office 11,085 9,694 Time Management 11,016 9,757 Coaching 9,899 8,367 Mathematics 9,653 9,400 Innovation 9,557 10,492			
Time Management 11,016 9,757 Coaching 9,899 8,367 Mathematics 9,653 9,400 Innovation 9,557 10,492	Interpersonal Communications	11,126	11,561
Coaching 9,899 8,367 Mathematics 9,653 9,400 Innovation 9,557 10,492	Microsoft Office	11,085	9,694
Mathematics 9,653 9,400 Innovation 9,557 10,492	Time Management	11,016	9,757
Innovation 9,557 10,492	Coaching	9,899	8,367
	Mathematics	9,653	9,400
Writing 9,536 9,831	Innovation	9,557	10,492
	Writing	9,536	9,831



Top Software Skills	Unique Postings	National Average
Microsoft Excel	14,143	12,025
Microsoft Office	11,099	9,694
Microsoft Outlook	6,746	6,045
SQL (Programming Language)	4,762	5,909
Microsoft PowerPoint	4,514	4,971
SAP Applications	4,223	3,132
JavaScript (Programming Language)	3,350	5,052
Microsoft Azure	3,287	4,789
Microsoft Word	2,908	2,538
C# (Programming Language)	2,835	3,364
Amazon Web Services	2,682	4,422
AutoCAD	2,391	1,690

Application Programming Interface (API)	2,376	3,474
Python (Programming Language)	2,181	4,935
Java (Programming Language)	2,172	3,618
Spreadsheets	1,942	1,878
Cascading Style Sheets (CSS)	1,875	2,306
HyperText Markup Language (HTML)	1,803	2,229
Microsoft Office 365	1,706	1,656
Active Directory	1,593	1,443

Top Certifications

Advanced Life Support 172 Association Of Chartered Certified Accountants 4.329 Association Of Proposal Management Professionals (APMP) Certification 108 Basic Life Support (BLS) Certification 108 Certified Information Privacy Professional 101 Certified Information Security Manager 150 Certified Information System Auditor (CISA) 167 Certified Information Systems Security Professional 307 Certified Internet Webmaster 225 Certified Internet Webmaster 25 Chartered Accountant 111 Chartered Financial Analyst 127 Chartered Financial Analyst 127 Chartered Institute Of Management Accountants (CIMA) 3,30 Cipp Level 3 229 Cipp Level 5 229 Cipp Certified Network Associate 23 Cisc Certified Network Professional 15 Cipp Level 5 22 Cipp Certified Security Professional 16 Cipp Certified Security Professional 16 Cipp Certified Security Professional 12 Cipp Till		Postings with Certification
Association Of Proposal Management Professionals (APMP) Certification 142 Basic Life Support (BLS) Certification 108 Certified Information Privacy Professional 161 Certified Information Security Manager 150 Certified Information System Auditor (CISA) 166 Certified Information Systems Security Professional 307 Certified Internet Webmaster 225 Chartered Accountant 111 Chartered Engineer 155 Chartered Financial Analyst 127 Chartered Financial Analyst 27 Chartered Institute Of Management Accountants (CIMA) 3370 Chartered Institute Of Personnel And Development (CIPD) Certified 703 CIPD Level 3 229 CISCo Certified Network Associate 253 Cisco Certified Network Professional 156 Cisco Certified Security Professional 156 Cisco Certified Security Professional 156 CinnoTIA A+ 188 CompTIA Network+ 193 CompTIA Network+ 193 CompTIA Network+ 249 Core Domestic G	Advanced Life Support	172
Basic Life Support (BLS) Certification 161 Certified Information Privacy Professional 161 Certified Information Security Manager 150 Certified Information Systems Auditor (CISA) 169 Certified Information Systems Security Professional 307 Certified Internet Webmaster 225 Chartered Accountant 111 Chartered Engineer 155 Chartered Financial Analyst 127 Chartered Financial Analyst 229 Clapb Level 3 229 CIPD Level 3 229 CIPD Level 5 229 Closc Certified Network Associate 253 Cisco Certified Network Professional 156 Cisco Certified Security Professional 156 CompTIA Network+ 157 </td <td>Association Of Chartered Certified Accountants</td> <td>4,329</td>	Association Of Chartered Certified Accountants	4,329
Certified Information Privacy Professional 150 Certified Information Security Manager 150 Certified Information System Auditor (CISA) 169 Certified Information Systems Security Professional 307 Certified Internet Webmaster 225 Chartered Accountant 111 Chartered Engineer 155 Chartered Financial Analyst 127 Chartered Institute Of Management Accountants (CIMA) 3370 Clap Level 3 29 CIPD Level 3 29 CIPD Level 5 29 Cisco Certified Network Associate 23 Cisco Certified Network Professional 156 Cisco Certified Security Professional 158 Cisco Certified Security Profe	Association Of Proposal Management Professionals (APMP) Certification	142
Certified Information Security Manager 150 Certified Information System Auditor (CISA) 169 Certified Information System Security Professional 307 Certified International Property Specialist 663 Certified Internet Webmaster 225 Chartered Accountant 111 Chartered Engineer 155 Chartered Financial Analyst 127 Chartered Institute Of Management Accountants (CIMA) 3,370 Chartered Institute Of Personnel And Development (CIPD) Certified 703 CIPD Level 3 229 CIPD Level 5 292 Cisco Certified Network Associate 253 Cisco Certified Network Professional 156 Cisco Certified Security Professional 91 Clinical Nurse Specialist (CNS) 212 CompTIA A+ 188 CompTIA Certification 126 CompTIA Security+ 138 Core Domestic Gas Safety (CCN1) 248 CSCS Card 2,690	Basic Life Support (BLS) Certification	108
Certified Information Systems Auditor (CISA) 169 Certified Information Systems Security Professional 307 Certified International Property Specialist 663 Certified Internet Webmaster 225 Chartered Accountant 111 Chartered Engineer 155 Chartered Financial Analyst 127 Chartered Institute Of Management Accountants (CIMA) 3,370 Chartered Institute Of Personnel And Development (CIPD) Certified 703 CIPD Level 3 229 CIPD Level 5 292 Cisco Certified Network Associate 253 Cisco Certified Network Professional 156 Cisco Certified Security Professional 91 Clinical Nurse Specialist (CNS) 212 CompTIA A+ 188 CompTIA Network+ 193 CompTIA Network+ 193 Core Domestic Gas Safety (CCN1) 248 CSC Sard 2,690	Certified Information Privacy Professional	161
Certified Information Systems Security Professional 307 Certified International Property Specialist 663 Certified Internet Webmaster 225 Chartered Accountant 111 Chartered Engineer 155 Chartered Engineer 155 Chartered Institute Of Management Accountants (CIMA) 3,370 Chartered Institute Of Management Accountants (CIMA) 3,370 Chartered Institute Of Personnel And Development (CIPD) Certified 703 CIPD Level 3 229 CIPD Level 5 292 CISCO Certified Network Associate 253 Cisco Certified Network Associate 253 Cisco Certified Security Professional 156 CIsco Certified Security Professional 91 Clinical Nurse Specialist (CNS) 212 CompTIA A+ 188 CompTIA Certification 126 CompTIA Network+ 1973 CompTIA Security+ 198 Core Domestic Gas Safety (CCN1) 248 CSCS Card 269	Certified Information Security Manager	150
Certified International Property Specialist 663 Certified Internet Webmaster 225 Chartered Accountant 111 Chartered Engineer 155 Chartered Financial Analyst 127 Chartered Institute Of Management Accountants (CIMA) 3,370 Chartered Institute Of Personnel And Development (CIPD) Certified 703 CIPD Level 3 229 CIPD Level 5 292 Cisco Certified Network Associate 253 Cisco Certified Network Professional 156 Cisco Certified Security Professional 91 Clinical Nurse Specialist (CNS) 212 CompTIA A+ 188 CompTIA Network+ 193 CompTIA Network+ 193 CompTIA Network+ 193 CompTIA Security+ 188 Core Domestic Gas Safety (CCN1) 248 CSC Card 2,690	Certified Information System Auditor (CISA)	169
Certified Internet Webmaster 225 Chartered Accountant 111 Chartered Engineer 155 Chartered Financial Analyst 127 Chartered Institute Of Management Accountants (CIMA) 3,370 Chartered Institute Of Personnel And Development (CIPD) Certified 703 CIPD Level 3 229 CIPD Level 5 292 Cisco Certified Network Associate 253 Cisco Certified Network Professional 156 Cisco Certified Security Professional 91 Clinical Nurse Specialist (CNS) 212 CompTIAA+ 188 CompTIA Certification 126 CompTIA Network+ 193 CompTIA Security+ 138 Core Domestic Gas Safety (CCN1) 248 CSCS Card 2,690	Certified Information Systems Security Professional	307
Chartered Accountant 111 Chartered Engineer 155 Chartered Financial Analyst 127 Chartered Institute Of Management Accountants (CIMA) 3,370 Chartered Institute Of Personnel And Development (CIPD) Certified 703 CIPD Level 3 229 CIPD Level 5 292 Cisco Certified Network Associate 253 Cisco Certified Network Professional 156 Cisco Certified Security Professional 91 Clinical Nurse Specialist (CNS) 212 CompTIA + 188 CompTIA Network+ 193 CompTIA Security+ 138 Core Domestic Gas Safety (CCN1) 248 CSCS Card 2,690	Certified International Property Specialist	663
Chartered Engineer 155 Chartered Financial Analyst 127 Chartered Institute Of Management Accountants (CIMA) 3,370 Chartered Institute Of Personnel And Development (CIPD) Certified 703 CIPD Level 3 229 CIPD Level 5 292 Cisco Certified Network Associate 253 Cisco Certified Network Professional 156 Cisco Certified Security Professional 91 Clinical Nurse Specialist (CNS) 212 CompTIA A+ 188 CompTIA Network+ 193 CompTIA Network+ 193 CompTIA Security+ 138 Core Domestic Gas Safety (CCN1) 248 CSCS Card 2,690	Certified Internet Webmaster	225
Chartered Financial Analyst Chartered Institute Of Management Accountants (CIMA) 3,370 Chartered Institute Of Personnel And Development (CIPD) Certified 703 CIPD Level 3 229 CIPD Level 5 292 Cisco Certified Network Associate 253 Cisco Certified Network Professional 256 Cisco Certified Security Professional 261 Clinical Nurse Specialist (CNS) 272 CompTIA A+ 278 CompTIA Certification 278 CompTIA Network+ 279 CompTIA Network+ 279 CompTIA Security+ 270 270 270 270 270 270 270 270 270 270	Chartered Accountant	111
Chartered Institute Of Management Accountants (CIMA) 3,370 Chartered Institute Of Personnel And Development (CIPD) Certified 703 CIPD Level 3 229 CIPD Level 5 292 Cisco Certified Network Associate 253 Cisco Certified Security Professional 156 Cisco Certified Security Professional 91 Clinical Nurse Specialist (CNS) 212 CompTIA A+ 188 CompTIA Certification 126 CompTIA Network+ 193 CompTIA Security+ 138 Core Domestic Gas Safety (CCN1) 248 CSCS Card 2,690	Chartered Engineer	155
Chartered Institute Of Personnel And Development (CIPD) Certified 703 CIPD Level 3 229 CIPD Level 5 292 Cisco Certified Network Associate 253 Cisco Certified Network Professional 156 Cisco Certified Security Professional 91 Clinical Nurse Specialist (CNS) 212 CompTIA A+ 188 CompTIA Certification 126 CompTIA Network+ 193 CompTIA Security+ 193 CompTIA Security+ 193 Core Domestic Gas Safety (CCN1) 248 CSCS Card 2,690	Chartered Financial Analyst	127
CIPD Level 3 229 CIPD Level 5 292 Cisco Certified Network Associate 253 Cisco Certified Network Professional 156 Cisco Certified Security Professional 91 Clinical Nurse Specialist (CNS) 212 CompTIAA+ 188 CompTIA Certification 126 CompTIA Network+ 193 CompTIA Security+ 138 Core Domestic Gas Safety (CCN1) 248 CSCS Card 2,690	Chartered Institute Of Management Accountants (CIMA)	3,370
CIPD Level 5 Cisco Certified Network Associate Cisco Certified Network Professional Cisco Certified Security Professional Cisco Certified Security Professional Clinical Nurse Specialist (CNS) 212 CompTIAA+ 188 CompTIA Certification 126 CompTIA Network+ 193 CompTIA Security+ 138 Core Domestic Gas Safety (CCN1) 248 CSCS Card 2,690	Chartered Institute Of Personnel And Development (CIPD) Certified	703
Cisco Certified Network Associate253Cisco Certified Network Professional156Cisco Certified Security Professional91Clinical Nurse Specialist (CNS)212CompTIAA+188CompTIA Certification126CompTIA Network+193CompTIA Security+138Core Domestic Gas Safety (CCN1)248CSCS Card2,690	CIPD Level 3	229
Cisco Certified Network Professional156Cisco Certified Security Professional91Clinical Nurse Specialist (CNS)212CompTIAA+188CompTIA Certification126CompTIA Network+193CompTIA Security+138Core Domestic Gas Safety (CCN1)248CSCS Card2,690	CIPD Level 5	292
Cisco Certified Security Professional 91 Clinical Nurse Specialist (CNS) 212 CompTIA A+ 188 CompTIA Certification 126 CompTIA Network+ 193 CompTIA Security+ 138 Core Domestic Gas Safety (CCN1) 248 CSCS Card 2,690	Cisco Certified Network Associate	253
Clinical Nurse Specialist (CNS) CompTIA A+ 188 CompTIA Certification 126 CompTIA Network+ 193 CompTIA Security+ 138 Core Domestic Gas Safety (CCN1) 248 CSCS Card 2,690	Cisco Certified Network Professional	156
CompTIA A+188CompTIA Certification126CompTIA Network+193CompTIA Security+138Core Domestic Gas Safety (CCN1)248CSCS Card2,690	Cisco Certified Security Professional	91
CompTIA Certification126CompTIA Network+193CompTIA Security+138Core Domestic Gas Safety (CCN1)248CSCS Card2,690	Clinical Nurse Specialist (CNS)	212
CompTIA Network+ CompTIA Security+ Core Domestic Gas Safety (CCN1) CSCS Card 2,690	CompTIA A+	188
CompTIA Security+ Core Domestic Gas Safety (CCN1) CSCS Card 2,690	CompTIA Certification	126
Core Domestic Gas Safety (CCN1) CSCS Card 248	CompTIA Network+	193
CSCS Card 2,690	CompTIA Security+	138
	Core Domestic Gas Safety (CCN1)	248
First Aid Certification 223	CSCS Card	2,690
	First Aid Certification	223

Forklift Certification	108
Functional Skills Qualification	1,497
Gas Meter Safety (MET1)	97
IOSH Managing Safely	223
ITIL Certifications	372
ITIL Foundation Certification	233
Licensed Professional Counselor (LPC)	110
Master Of Business Administration (MBA)	231
Microsoft Certified Professional	219
Microsoft Certified Systems Administrator (MCSA)	87
Microsoft Certified Systems Engineer	137
National Examination Board In Occupational Safety And Health (NEBOSH) Certified	123
NEBOSH Certificate	152
NEBOSH Diploma	193
Nurse Practitioner (APRN-CNP)	870
Personal Trainer Certification	122
Post Graduate Certificate In Education (PGCE)	1,262
PRINCE2 (PRojects IN Controlled Environments 2)	670
Project Management Professional Certification	162
Registered Nurse (RN)	6,055
Security Clearance	1,753
Valid Driver's License	865

Top Companies Posting

NHS 113,113/13,341 8:1 34 days Hays 8,385/3,939 2:1 33 days Adecco 6,511/2,838 2:1 33 days Barclays 7,524/2,449 3:1 30 days Reed 5,803/2,271 3:1 35 days Randstad 4,713/2,051 2:1 34 days Newcross Healthcare Solutions 4,116/1,946 2:1 34 days Michael Page 3,664/1,789 2:1 27 days Warrington Borough Council 2,766/1,766 2:1 29 days Rise Technical Recruitment Ltd 4,360/1,647 3:1 34 days Academics 4,720/1,443 3:1 34 days Search Consultancy 3,785/1,409 3:1 34 days Jacobs Engineering Group 5,967/1,309 5:1 33 days Pertemps Network 2,552/1,165 2:1 34 days Cheshire West And Chester Council 2,407/1,050 2:1 34 days Cheshire East Council 1,693/803 2:1 35 days	Company	Total/Unique (Mar 2021 - Feb 2023)	Posting Intensity	Median Posting Duration
Adecco 6,511 / 2,838 2:1 33 days Barclays 7,524 / 2,449 3:1 30 days Reed 5,803 / 2,271 3:1 35 days Randstad 4,713 / 2,051 2:1 31 days Newcross Healthcare Solutions 4,116 / 1,946 2:1 34 days Michael Page 3,664 / 1,789 2:1 27 days Warrington Borough Council 2,766 / 1,766 2:1 29 days Rise Technical Recruitment Ltd 4,360 / 1,647 3:1 33 days Academics 4,720 / 1,443 3:1 34 days Search Consultancy 3,785 / 1,409 3:1 34 days AstraZeneca 2,825 / 1,372 2:1 31 days Jacobs Engineering Group 5,967 / 1,309 5:1 33 days Pertemps Network 2,552 / 1,165 2:1 34 days Simply Education 2,661 / 1,151 2:1 34 days Cheshire West And Chester Council 2,407 / 1,050 2:1 34 days ManpowerGroup 2,418 / 932 3:1 32 days Radius Payment Solutions Limited 1,672 / 83	NHS	113,113 / 13,341	8:1	34 days
Barclays 7,524 / 2,449 3:1 30 days Reed 5,803 / 2,271 3:1 35 days Randstad 4,713 / 2,051 2:1 31 days Newcross Healthcare Solutions 4,116 / 1,946 2:1 34 days Michael Page 3,664 / 1,789 2:1 27 days Warrington Borough Council 2,766 / 1,766 2:1 29 days Rise Technical Recruitment Ltd 4,360 / 1,647 3:1 33 days Academics 4,720 / 1,443 3:1 34 days Search Consultancy 3,785 / 1,409 3:1 34 days AstraZeneca 2,825 / 1,372 2:1 31 days Jacobs Engineering Group 5,967 / 1,309 5:1 33 days Pertemps Network 2,552 / 1,165 2:1 34 days Simply Education 2,661 / 1,151 2:1 34 days Cheshire West And Chester Council 2,407 / 1,050 2:1 31 days ManpowerGroup 2,418 / 932 3:1 32 days Redius Payment Solutions Limited 1,693 / 830 2:1 35 days Hc-One 4,368 / 823<	Hays	8,385 / 3,939	2:1	33 days
Reed 5,803 / 2,271 3:1 35 days Randstad 4,713 / 2,051 2:1 31 days Newcross Healthcare Solutions 4,116 / 1,946 2:1 34 days Michael Page 3,664 / 1,769 2:1 27 days Warrington Borough Council 2,766 / 1,766 2:1 29 days Rise Technical Recruitment Ltd 4,360 / 1,647 3:1 33 days Academics 4,720 / 1,443 3:1 34 days Search Consultancy 3,785 / 1,409 3:1 34 days AstraZeneca 2,825 / 1,372 2:1 31 days Jacobs Engineering Group 5,967 / 1,309 5:1 33 days Pertemps Network 2,552 / 1,165 2:1 34 days Simply Education 2,661 / 1,151 2:1 34 days Cheshire West And Chester Council 2,407 / 1,050 2:1 31 days ManpowerGroup 2,418 / 932 3:1 27 days Cheshire East Council 1,572 / 835 2:1 30 days Millbank Holdings Limited 1,672 / 835 2:1 35 days Hc-One 4,368 /	Adecco	6,511 / 2,838	2:1	33 days
Randstad 4,713 / 2,051 2:1 31 days Newcross Healthcare Solutions 4,116 / 1,946 2:1 34 days Michael Page 3,664 / 1,769 2:1 27 days Warrington Borough Council 2,766 / 1,766 2:1 29 days Rise Technical Recruitment Ltd 4,360 / 1,647 3:1 33 days Academics 4,720 / 1,443 3:1 34 days Search Consultancy 3,785 / 1,409 3:1 34 days AstraZeneca 2,825 / 1,372 2:1 31 days Jacobs Engineering Group 5,967 / 1,309 5:1 33 days Pertemps Network 2,552 / 1,165 2:1 34 days Simply Education 2,661 / 1,151 2:1 34 days Cheshire West And Chester Council 2,407 / 1,050 2:1 31 days ManpowerGroup 2,418 / 932 3:1 27 days Cheshire East Council 1,587 / 864 2:1 30 days Millbank Holdings Limited 1,672 / 835 2:1 35 days Hc-One 4,368 / 823 5:1 37 days Morson International	Barclays	7,524 / 2,449	3:1	30 days
Newcross Healthcare Solutions 4,116 / 1,946 2:1 34 days Michael Page 3,664 / 1,789 2:1 27 days Warrington Borough Council 2,766 / 1,766 2:1 29 days Rise Technical Recruitment Ltd 4,360 / 1,647 3:1 33 days Academics 4,720 / 1,443 3:1 34 days Search Consultancy 3,785 / 1,409 3:1 34 days AstraZeneca 2,825 / 1,372 2:1 31 days Jacobs Engineering Group 5,967 / 1,309 5:1 33 days Pertemps Network 2,552 / 1,165 2:1 34 days Simply Education 2,661 / 1,151 2:1 34 days Cheshire West And Chester Council 2,407 / 1,050 2:1 31 days ManpowerGroup 2,418 / 932 3:1 27 days Cheshire East Council 1,587 / 864 2:1 32 days Radius Payment Solutions Limited 1,693 / 830 2:1 35 days Hc-One 4,368 / 823 5:1 37 days Morson International 1,472 / 789 2:1 33 days Amazon	Reed	5,803 / 2,271	3:1	35 days
Michael Page 3,664 / 1,789 2:1 27 days Warrington Borough Council 2,766 / 1,766 2:1 29 days Rise Technical Recruitment Ltd 4,360 / 1,647 3:1 33 days Academics 4,720 / 1,443 3:1 34 days Search Consultancy 3,785 / 1,409 3:1 34 days AstraZeneca 2,825 / 1,372 2:1 31 days Jacobs Engineering Group 5,967 / 1,309 5:1 33 days Pertemps Network 2,552 / 1,165 2:1 38 days Simply Education 2,661 / 1,151 2:1 34 days Cheshire West And Chester Council 2,407 / 1,050 2:1 31 days ManpowerGroup 2,418 / 932 3:1 27 days Cheshire East Council 1,587 / 864 2:1 30 days Millbank Holdings Limited 1,693 / 830 2:1 35 days Hc-One 4,368 / 823 5:1 37 days Morson International 1,472 / 789 2:1 33 days Amazon 5,535 / 766 7:1 32 days Barchester Plc 9,057 / 696 <td>Randstad</td> <td>4,713 / 2,051</td> <td>2:1</td> <td>31 days</td>	Randstad	4,713 / 2,051	2:1	31 days
Warrington Borough Council 2,766 / 1,766 2:1 29 days Rise Technical Recruitment Ltd 4,360 / 1,647 3:1 33 days Academics 4,720 / 1,443 3:1 34 days Search Consultancy 3,785 / 1,409 3:1 34 days AstraZeneca 2,825 / 1,372 2:1 31 days Jacobs Engineering Group 5,967 / 1,309 5:1 33 days Pertemps Network 2,552 / 1,165 2:1 38 days Simply Education 2,661 / 1,151 2:1 34 days Cheshire West And Chester Council 2,407 / 1,050 2:1 31 days ManpowerGroup 2,418 / 932 3:1 27 days Cheshire East Council 1,587 / 864 2:1 32 days Radius Payment Solutions Limited 1,672 / 835 2:1 30 days Millbank Holdings Limited 1,693 / 830 2:1 35 days Mc-One 4,368 / 823 5:1 37 days Morson International 1,472 / 789 2:1 33 days Amazon 5,535 / 766 7:1 21 days	Newcross Healthcare Solutions	4,116 / 1,946	2:1	34 days
Rise Technical Recruitment Ltd 4,360 / 1,647 3:1 33 days Academics 4,720 / 1,443 3:1 34 days Search Consultancy 3,785 / 1,409 3:1 34 days AstraZeneca 2,825 / 1,372 2:1 31 days Jacobs Engineering Group 5,967 / 1,309 5:1 33 days Pertemps Network 2,552 / 1,165 2:1 38 days Simply Education 2,661 / 1,151 2:1 34 days Cheshire West And Chester Council 2,407 / 1,050 2:1 31 days ManpowerGroup 2,418 / 932 3:1 27 days Cheshire East Council 1,587 / 864 2:1 32 days Radius Payment Solutions Limited 1,672 / 835 2:1 30 days Millbank Holdings Limited 1,693 / 830 2:1 37 days Mc-One 4,368 / 823 5:1 37 days Morson International 1,472 / 789 2:1 33 days Barchester Plc 9,057 / 696 13:1 28 days	Michael Page	3,664 / 1,789	2:1	27 days
Academics 4,720 / 1,443 3:1 34 days Search Consultancy 3,785 / 1,409 3:1 34 days AstraZeneca 2,825 / 1,372 2:1 31 days Jacobs Engineering Group 5,967 / 1,309 5:1 33 days Pertemps Network 2,552 / 1,165 2:1 38 days Simply Education 2,661 / 1,151 2:1 34 days Cheshire West And Chester Council 2,407 / 1,050 2:1 31 days ManpowerGroup 2,418 / 932 3:1 27 days Cheshire East Council 1,587 / 864 2:1 32 days Radius Payment Solutions Limited 1,672 / 835 2:1 35 days Millbank Holdings Limited 1,693 / 830 2:1 35 days Hc-One 4,368 / 823 5:1 37 days Morson International 1,472 / 789 2:1 33 days Amazon 5,535 / 766 7:1 21 days Barchester Plc 9,057 / 696 13:1 28 days	Warrington Borough Council	2,766 / 1,766	2:1	29 days
Search Consultancy 3,785 / 1,409 3:1 34 days AstraZeneca 2,825 / 1,372 2:1 31 days Jacobs Engineering Group 5,967 / 1,309 5:1 33 days Pertemps Network 2,552 / 1,165 2:1 38 days Simply Education 2,661 / 1,151 2:1 34 days Cheshire West And Chester Council 2,407 / 1,050 2:1 31 days ManpowerGroup 2,418 / 932 3:1 27 days Cheshire East Council 1,587 / 864 2:1 32 days Radius Payment Solutions Limited 1,672 / 835 2:1 35 days Millbank Holdings Limited 1,693 / 830 2:1 35 days Hc-One 4,368 / 823 5:1 37 days Morson International 1,472 / 789 2:1 33 days Amazon 5,535 / 766 7:1 31 days Barchester Plc 9,057 / 696 13:1 28 days	Rise Technical Recruitment Ltd	4,360 / 1,647	3:1	33 days
AstraZeneca 2,825 / 1,372 2:1 31 days Jacobs Engineering Group 5,967 / 1,309 5:1 33 days Pertemps Network 2,552 / 1,165 2:1 38 days Simply Education 2,661 / 1,151 2:1 34 days Cheshire West And Chester Council 2,407 / 1,050 2:1 31 days ManpowerGroup 2,418 / 932 3:1 27 days Cheshire East Council 1,587 / 864 2:1 32 days Radius Payment Solutions Limited 1,672 / 835 2:1 30 days Millbank Holdings Limited 1,693 / 830 2:1 35 days Hc-One 4,368 / 823 5:1 37 days Morson International 1,472 / 789 2:1 33 days Amazon 5,535 / 766 7:1 21 days Barchester Plc 9,057 / 696 13:1 28 days	Academics	4,720 / 1,443	3:1	34 days
Jacobs Engineering Group 5,967 / 1,309 5 : 1 33 days Pertemps Network 2,552 / 1,165 2 : 1 38 days Simply Education 2,661 / 1,151 2 : 1 34 days Cheshire West And Chester Council 2,407 / 1,050 2 : 1 31 days ManpowerGroup 2,418 / 932 3 : 1 27 days Cheshire East Council 1,587 / 864 2 : 1 32 days Radius Payment Solutions Limited 1,672 / 835 2 : 1 30 days Millbank Holdings Limited 1,693 / 830 2 : 1 35 days Hc-One 4,368 / 823 5 : 1 37 days Morson International 1,472 / 789 2 : 1 33 days Amazon 5,535 / 766 7 : 1 21 days Barchester Plc 9,057 / 696 13 : 1 28 days	Search Consultancy	3,785 / 1,409	3:1	34 days
Pertemps Network 2,552 / 1,165 2:1 38 days Simply Education 2,661 / 1,151 2:1 34 days Cheshire West And Chester Council 2,407 / 1,050 2:1 31 days ManpowerGroup 2,418 / 932 3:1 27 days Cheshire East Council 1,587 / 864 2:1 32 days Radius Payment Solutions Limited 1,672 / 835 2:1 30 days Millbank Holdings Limited 1,693 / 830 2:1 35 days Hc-One 4,368 / 823 5:1 37 days Morson International 1,472 / 789 2:1 33 days Amazon 5,535 / 766 7:1 21 days Barchester Plc 9,057 / 696 13:1 28 days	AstraZeneca	2,825 / 1,372	2:1	31 days
Simply Education 2,661 / 1,151 2:1 34 days Cheshire West And Chester Council 2,407 / 1,050 2:1 31 days ManpowerGroup 2,418 / 932 3:1 27 days Cheshire East Council 1,587 / 864 2:1 32 days Radius Payment Solutions Limited 1,672 / 835 2:1 30 days Millbank Holdings Limited 1,693 / 830 2:1 35 days Hc-One 4,368 / 823 5:1 37 days Morson International 1,472 / 789 2:1 33 days Amazon 5,535 / 766 7:1 21 days Barchester Plc 9,057 / 696 13:1 28 days	Jacobs Engineering Group	5,967 / 1,309	5:1	33 days
Cheshire West And Chester Council 2,407 / 1,050 2 : 1 31 days ManpowerGroup 2,418 / 932 3 : 1 27 days Cheshire East Council 1,587 / 864 2 : 1 32 days Radius Payment Solutions Limited 1,672 / 835 2 : 1 30 days Millbank Holdings Limited 1,693 / 830 2 : 1 35 days Hc-One 4,368 / 823 5 : 1 37 days Morson International 1,472 / 789 2 : 1 33 days Amazon 5,535 / 766 7 : 1 21 days Barchester Plc 9,057 / 696 13 : 1 28 days	Pertemps Network	2,552 / 1,165	2:1	38 days
ManpowerGroup 2,418 / 932 3:1 27 days Cheshire East Council 1,587 / 864 2:1 32 days Radius Payment Solutions Limited 1,672 / 835 2:1 30 days Millbank Holdings Limited 1,693 / 830 2:1 35 days Hc-One 4,368 / 823 5:1 37 days Morson International 1,472 / 789 2:1 33 days Amazon 5,535 / 766 7:1 21 days Barchester Plc 9,057 / 696 13:1 28 days	Simply Education	2,661 / 1,151	2:1	34 days
Cheshire East Council 1,587 / 864 2:1 32 days Radius Payment Solutions Limited 1,672 / 835 2:1 30 days Millbank Holdings Limited 1,693 / 830 2:1 35 days Hc-One 4,368 / 823 5:1 37 days Morson International 1,472 / 789 2:1 33 days Amazon 5,535 / 766 7:1 21 days Barchester Plc 9,057 / 696 13:1 28 days	Cheshire West And Chester Council	2,407 / 1,050	2:1	31 days
Radius Payment Solutions Limited 1,672 / 835 2:1 30 days Millbank Holdings Limited 1,693 / 830 2:1 35 days Hc-One 4,368 / 823 5:1 37 days Morson International 1,472 / 789 2:1 33 days Amazon 5,535 / 766 7:1 21 days Barchester Plc 9,057 / 696 13:1 28 days	ManpowerGroup	2,418 / 932	3:1	27 days
Millbank Holdings Limited 1,693 / 830 2:1 35 days Hc-One 4,368 / 823 5:1 37 days Morson International 1,472 / 789 2:1 33 days Amazon 5,535 / 766 7:1 21 days Barchester Plc 9,057 / 696 13:1 28 days	Cheshire East Council	1,587 / 864	2:1	32 days
Hc-One 4,368 / 823 5:1 37 days Morson International 1,472 / 789 2:1 33 days Amazon 5,535 / 766 7:1 21 days Barchester Plc 9,057 / 696 13:1 28 days	Radius Payment Solutions Limited	1,672 / 835	2:1	30 days
Morson International 1,472 / 789 2:1 33 days Amazon 5,535 / 766 7:1 21 days Barchester Plc 9,057 / 696 13:1 28 days	Millbank Holdings Limited	1,693 / 830	2:1	35 days
Amazon 5,535 / 766 7:1 21 days Barchester Plc 9,057 / 696 13:1 28 days	Hc-One	4,368 / 823	5:1	37 days
Barchester Plc 9,057 / 696 13 : 1 28 days	Morson International	1,472 / 789	2:1	33 days
	Amazon	5,535 / 766	7:1	21 days
Meridian Business Support 2,413 / 695 3:1 34 days	Barchester Plc	9,057 / 696	13:1	28 days
	Meridian Business Support	2,413 / 695	3:1	34 days

Co-operative Group	2,266 / 687	3:1	23 days
Perfect Placement Uk	1,308 / 683	2:1	36 days
Maria Mallaband Care Group	3,426 / 655	5:1	34 days
Teacheractive	1,341 / 653	2:1	37 days
Whitbread	1,606 / 646	2:1	37 days
Robert Walters	1,188 / 614	2:1	33 days
University Of Chester	964 / 593	2:1	34 days
Integra People	1,191 / 584	2:1	36 days
Rullion Group	1,312 / 568	2:1	34 days
Best Connection Group	1,335 / 554	2:1	36 days
Nigel Frank	961 / 540	2:1	36 days
Blue Arrow	1,915 / 531	4:1	36 days
SRG Europe	1,539 / 531	3:1	35 days
Resourcing	1,176 / 530	2:1	35 days
Spire Healthcare	3,402 / 529	6:1	38 days
Ck Group	1,346 / 523	3:1	34 days
Penguin Recruitment	1,202 / 515	2:1	36 days
Bupa	1,656 / 502	3:1	32 days
Exclusive Education Ltd	1,040 / 477	2:1	35 days
Bennett & Game Recruitment Limited	1,207 / 471	3:1	38 days
Morrisons	1,084 / 471	2:1	22 days
Brook Street Bureau PLC	1,295 / 468	3:1	35 days
United Utilities	673 / 454	1:1	28 days
Bank of America	1,081 / 446	2:1	28 days

Top Posted Occupations

Occupation	Total/Unique (Mar 2021 - Feb 2023)	Posting Intensity	Median Posting Duration
Office / Administrative Assistant	22,003 / 9,696	2:1	33 days
Registered General Nurse (RGN)	60,956 / 8,857	7:1	35 days
Customer Service Representative	21,086 / 8,335	3:1	33 days
Caregiver / Personal Care Aide	21,768 / 6,580	3:1	35 days
Software Developer / Engineer	14,783 / 6,298	2:1	31 days
Care assistant	22,455 / 5,477	4:1	35 days
Bookkeeper / Accounting Clerk	10,256 / 5,111	2:1	31 days
Account Manager / Representative	11,292 / 5,107	2:1	34 days
Project Manager	11,200 / 4,854	2:1	32 days
Teaching Assistant	10,563 / 4,797	2:1	34 days
General cleaner	10,352 / 4,355	2:1	34 days
Labourer / Material Handler	11,246 / 4,252	3:1	33 days
Accountant	8,365 / 3,799	2:1	30 days
Chef	8,331 / 3,793	2:1	33 days
Sales Assistant	6,662 / 3,040	2:1	35 days
Computer Support Specialist	6,416 / 2,959	2:1	31 days
Retail Sales Associate	7,673 / 2,906	3:1	33 days
Delivery Driver	7,254 / 2,848	3:1	33 days
Food Service Team Member	5,818 / 2,680	2:1	33 days
Production Worker	6,329 / 2,637	2:1	35 days
Receptionist	5,547 / 2,569	2:1	31 days
Sales Representative	5,636 / 2,521	2:1	34 days
Data / Data Mining Analyst	5,321 / 2,459	2:1	31 days
Nursing Assistant / Healthcare Assistant	12,884 / 2,420	5:1	34 days
Human Resources / Labour Relations Specialist	5,455 / 2,385	2:1	32 days

Financial Manager	4,292 / 2,245	2:1	32 days
Sales Manager	4,380 / 2,228	2:1	33 days
Retail Store Manager / Supervisor	4,745 / 2,125	2:1	33 days
Automotive Service Technician / Mechanic	5,645 / 2,122	3:1	35 days
Recruiter	4,594 / 2,114	2:1	34 days
Mechanical Engineer	5,926 / 2,089	3:1	35 days
Maintenance Technician	5,129 / 2,066	2:1	34 days
Warehouse / Inventory Associate	8,938 / 1,959	5:1	33 days
Tutor	4,287 / 1,926	2:1	33 days
Civil Engineer	4,307 / 1,836	2:1	34 days
Marketing Manager	3,112 / 1,692	2:1	32 days
Primary School Teacher	3,812 / 1,659	2:1	35 days
Lawyer	3,853 / 1,642	2:1	34 days
Physician	7,837 / 1,610	5:1	34 days
Construction Helper / Worker	2,749 / 1,521	2:1	35 days
Electrical Engineer	3,769 / 1,457	3:1	34 days
Credit Analyst / Authoriser	2,926 / 1,410	2:1	32 days
Payroll Specialist	3,072 / 1,370	2:1	31 days
Kitchen Staff	3,476 / 1,364	3:1	35 days
Nursery nurses, assistants and playworkers	3,004 / 1,356	2:1	34 days
Senior Administrator	2,730 / 1,306	2:1	31 days
Maid / Housekeeping Staff	3,244 / 1,257	3:1	33 days
Healthcare Manager	4,126 / 1,245	3:1	35 days
IT Project Manager	2,612 / 1,205	2:1	30 days
Quantity surveyors	2,256 / 1,205	2:1	37 days

Top Posted Job Titles

Job Title	Total/Unique (Mar 2021 - Feb 2023)	Posting Intensity	Median Posting Duration
Support Workers	15,045 / 4,242	4:1	35 days
Care Assistants	10,499 / 2,666	4:1	35 days
Warehouse Operatives	10,728 / 2,488	4:1	33 days
Customer Service Advisors	5,387 / 2,028	3:1	35 days
Health Care Assistants	9,358 / 1,825	5:1	34 days
Cleaners	4,826 / 1,815	3:1	34 days
Administrators	3,674 / 1,700	2:1	33 days
Teaching Assistants	3,794 / 1,551	2:1	33 days
Registered Nurses	8,222 / 1,487	6:1	35 days
Account Assistants	2,620 / 1,309	2:1	31 days
Staff Nurses	12,895 / 1,289	10:1	36 days
Production Operatives	3,495 / 1,214	3:1	35 days
Registered General Nurses	7,636 / 1,181	6:1	34 days
Management Accountants	2,293 / 1,072	2:1	31 days
Sales Executives	2,215 / 1,003	2:1	35 days
Project Managers	2,037 / 940	2:1	33 days
Receptionists	2,045 / 916	2:1	30 days
Labourers	1,977 / 899	2:1	34 days
Quantity Surveyors	1,658 / 892	2:1	37 days
Credit Controllers	1,751 / 867	2:1	33 days
Vehicle Technicians	2,130 / 839	3:1	36 days
Apprentices	1,406 / 814	2:1	34 days
Recruitment Consultants	1,734 / 808	2:1	35 days
Kitchen Assistants	2,238 / 783	3:1	34 days
Sales Assistants	1,795 / 716	3:1	33 days
Forklift Drivers	1,921 / 701	3:1	36 days
Lightoget	Lighteast O2 2022 Data Set Highteast in		Page 10/39

Night Assistants	2,840 / 667	4:1	35 days
Chefs	1,673 / 653	3:1	32 days
Team Members	1,477 / 653	2:1	32 days
Primary Teachers	1,658 / 649	3:1	36 days
Purchase Ledger Clerks	1,210 / 647	2:1	32 days
Delivery Drivers	1,549 / 637	2:1	34 days
Account Managers	1,232 / 622	2:1	34 days
Finance Assistants	1,252 / 617	2:1	32 days
Human Resources Advisors	1,189 / 603	2:1	32 days
Housekeepers	1,697 / 600	3:1	33 days
Administrative Assistants	1,289 / 599	2:1	31 days
Business Development Managers	1,199 / 598	2:1	35 days
Sales Advisors	1,463 / 596	2:1	34 days
Deputy Managers	1,646 / 593	3:1	34 days
SEN Teaching Assistants	1,326 / 578	2:1	34 days
Sous Chefs	1,186 / 568	2:1	32 days
Marketing Executives	1,022 / 562	2:1	31 days
Wait Staff	1,307 / 560	2:1	33 days
Team Leads	1,226 / 555	2:1	32 days
Assistant Managers	1,170 / 554	2:1	32 days
Chefs De Partie	1,269 / 548	2:1	32 days
Cover Supervisors	1,159 / 538	2:1	34 days
Finance Managers	980 / 538	2:1	30 days
Buyers	1,111 / 537	2:1	33 days

Top Industries

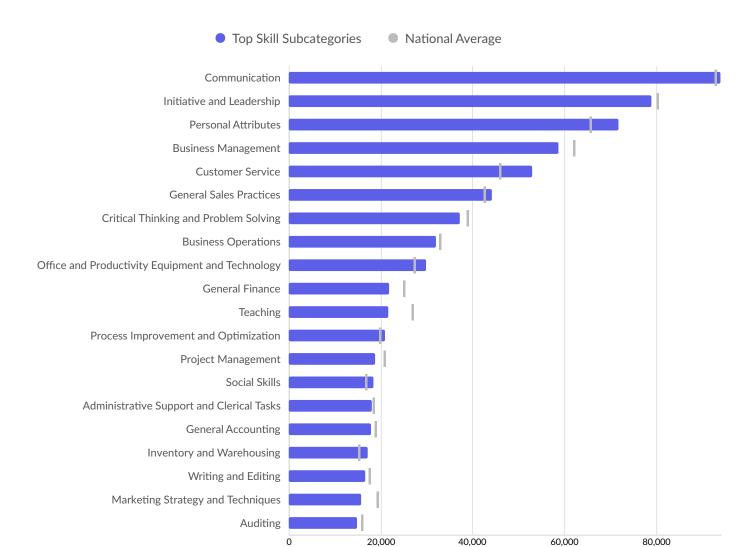
	Total/Unique (Mar 2021 - Feb 2023)	Posting Intensity	Median Posting Duration
Employment Activities	176,224 / 72,024	2:1	34 days
Human Health Activities	130,858 / 18,296	7:1	34 days
Retail Trade, Except of Motor Vehicles and Motorcycles	24,921 / 10,239	2:1	30 days
Activities of Head Offices; Management Consultancy Activities	15,691 / 7,646	2:1	34 days
Residential Care Activities	35,893 / 6,882	5:1	34 days
Food and Beverage Service Activities	14,524 / 6,695	2:1	34 days
Public Administration and Defence; Compulsory Social Security	11,186 / 5,463	2:1	30 days
Financial Service Activities, Except Insurance and Pension Funding	13,698 / 5,069	3:1	29 days
Education	9,604 / 4,987	2:1	30 days
Architectural and Engineering Activities; Technical Testing and Analysis	13,709 / 4,445	3:1	34 days
Wholesale Trade, Except of Motor Vehicles and Motorcycles	8,821 / 4,362	2:1	34 days
Computer Programming, Consultancy and Related Activities	8,584 / 3,976	2:1	33 days
Accommodation	7,591 / 3,678	2:1	32 days
Office Administrative, Office Support and Other Business Support Activities	6,615 / 3,475	2:1	34 days
Wholesale and Retail Trade and Repair of Motor Vehicles and Motorcycles	8,262 / 3,347	2:1	29 days
Real Estate Activities	5,946 / 2,774	2:1	32 days
Construction of Buildings	5,917 / 2,726	2:1	34 days
Social Work Activities Without Accommodation	4,338 / 2,068	2:1	34 days
Other Personal Service Activities	3,928 / 2,048	2:1	34 days
Services to Buildings and Landscape Activities	4,609 / 1,979	2:1	34 days
Warehousing and Support Activities for Transportation	7,331 / 1,593	5:1	28 days
Manufacture of Basic Pharmaceutical Products and Pharmaceutical Preparations	3,081 / 1,479	2:1	31 days
Specialised Construction Activities	2,331 / 1,390	2:1	35 days
Other Professional, Scientific and Technical Activities	3,059 / 1,367	2:1	36 days
Legal and Accounting Activities	2,442 / 1,216	2:1	35 days
Land Transport and Transport Via Pipelines	2,804 / 1,154	2:1	35 days
Advertising and Market Research	2,013 / 1,103	2:1	36 days
Security and Investigation Activities	2,195 / 1,032	2:1	35 days

Sports Activities and Amusement and Recreation Activities	3,056 / 987	3:1	30 days
Insurance, Reinsurance and Pension Funding, Except Compulsory Social Security	2,594 / 849	3:1	34 days
Civil Engineering	1,524 / 796	2:1	34 days
Manufacture of Food Products	1,207 / 701	2:1	33 days
Postal and Courier Activities	2,424 / 670	4:1	34 days
Activities Auxiliary to Financial Services and Insurance Activities	1,382 / 625	2:1	34 days
Telecommunications	1,522 / 619	2:1	30 days
Manufacture of Computer, Electronic and Optical Products	943 / 617	2:1	24 days
Manufacture of Beverages	1,539 / 602	3:1	33 days
Scientific Research and Development	995 / 579	2:1	32 days
Publishing Activities	1,182 / 566	2:1	32 days
Manufacture of Machinery and Equipment n.e.c.	1,147 / 547	2:1	37 days
Rental and Leasing Activities	842 / 491	2:1	34 days
Electricity, Gas, Steam and Air Conditioning Supply	815 / 484	2:1	32 days
Activities of Membership Organisations	839 / 483	2:1	28 days
Travel Agency, Tour Operator and Other Reservation Service and Related Activities	947 / 461	2:1	31 days
Manufacture of Other Transport Equipment	1,098 / 436	3:1	32 days
Manufacture of Fabricated Metal Products, Except Machinery and Equipment	960 / 435	2:1	35 days
Creative, Arts and Entertainment Activities	827 / 403	2:1	29 days
Libraries, Archives, Museums and Other Cultural Activities	946 / 393	2:1	33 days
Other Manufacturing	585 / 380	2:1	34 days
Water Transport	644 / 351	2:1	35 days

Top Posting Sources

Website	Postings on Website (Mar 2021 - Feb 2023)
indeed.com	45,162
dwp.gov.uk	40,038
reed.co.uk	37,919
starjobsearch.co.uk	32,674
fish4.co.uk	29,479
cv-library.co.uk	26,286
independent.co.uk	23,584
careerbuilder.co.uk	20,123
simplyhired.co.uk	12,353
careerjet.co.uk	12,178
jobs.nhs.uk	9,432
jobisjob.co.uk	9,156
britishjobs.co.uk	7,482
engineeringjobs.co.uk	7,391
gumtree.com	7,164
jobmedic.co.uk	6,382
constructionjobs.co.uk	5,828
leisurejobs.com	5,535
dejobs.org	5,306
healthjobsuk.com	5,055
joblift.co.uk	3,892
jora.com	3,847
jobs4network.co.uk	3,434
jobserve.com	2,993
theguardian.com	2,520
jobrapido.com	2,387
accaglobal.com	2,226

tiptopjob.com	2,051
carehome.co.uk	2,035
monster.co.uk	2,034
e4s.co.uk	1,737
findapprenticeship.service.gov.uk	1,733
jobs.barclays	1,710
oilandgasjobsearch.com	1,661
myworkdayjobs.com	1,546
warrington.gov.uk	1,525
newcrosshealthcare.com	1,516
hiredonline.co.uk	1,507
indeed.co.uk	1,392
technojobs.co.uk	1,270
adecco.co.uk	1,267
livevacancies.co.uk	1,177
adzuna.co.uk	1,119
jobstoday.co.uk	1,104
supplychainonline.co.uk	1,032
thetimes.co.uk	899
search.co.uk	807
pagepersonnel.co.uk	806
searchukjobs.com	762
theitjob.com	716

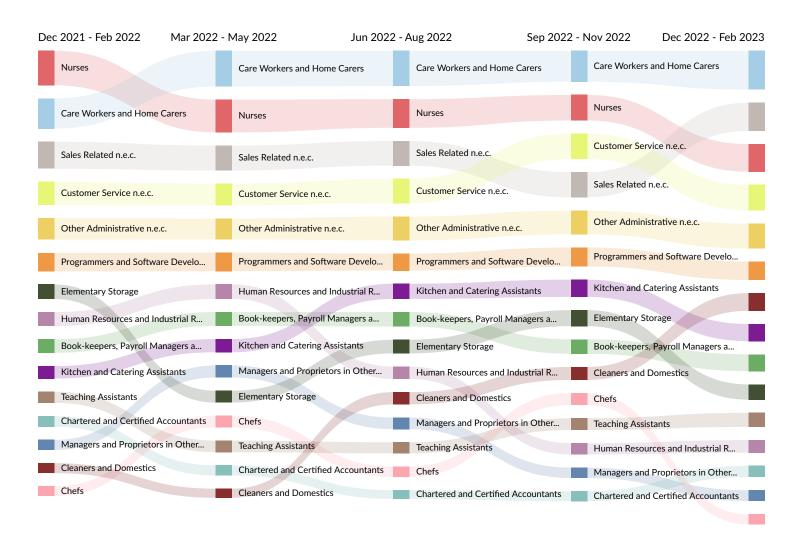


Top Skill Subcategories	Unique Postings	National Average
Communication	94,012	92,790
Initiative and Leadership	78,967	79,970
Personal Attributes	71,807	65,564
Business Management	58,696	61,974
Customer Service	53,067	45,866
General Sales Practices	44,168	42,517
Critical Thinking and Problem Solving	37,203	38,749
Business Operations	32,090	32,774
Office and Productivity Equipment and Technology	29,888	27,144
General Finance	21,907	24,900
Teaching	21,633	26,715
Process Improvement and Optimization	20,914	19,611
Project Management	18,824	20,539

Social Skills	18,470	16,569
Administrative Support and Clerical Tasks	18,108	18,329
General Accounting	17,868	18,583
Inventory and Warehousing	17,122	15,128
Writing and Editing	16,639	17,320
Marketing Strategy and Techniques	15,781	19,216
Auditing	14,877	15,756

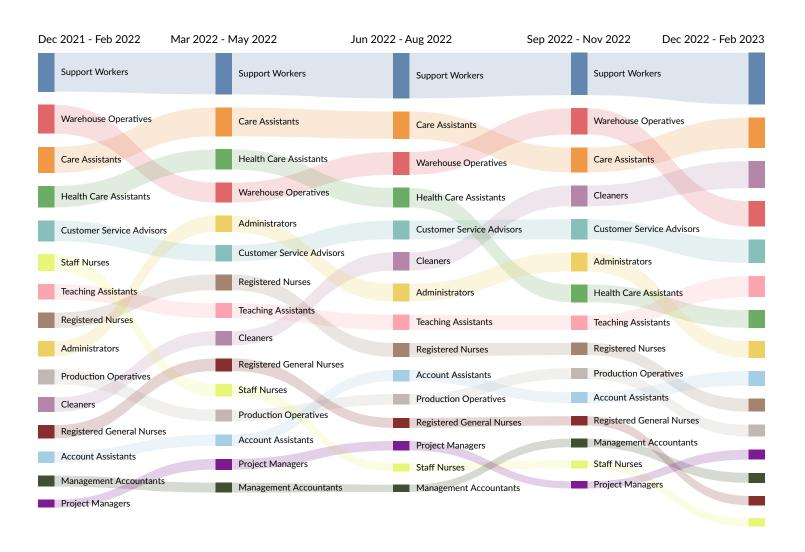
Occupation Trends in Job Postings by Quarter

The chart below captures the postings trend for the top 15 occupations posted for based on your filters.



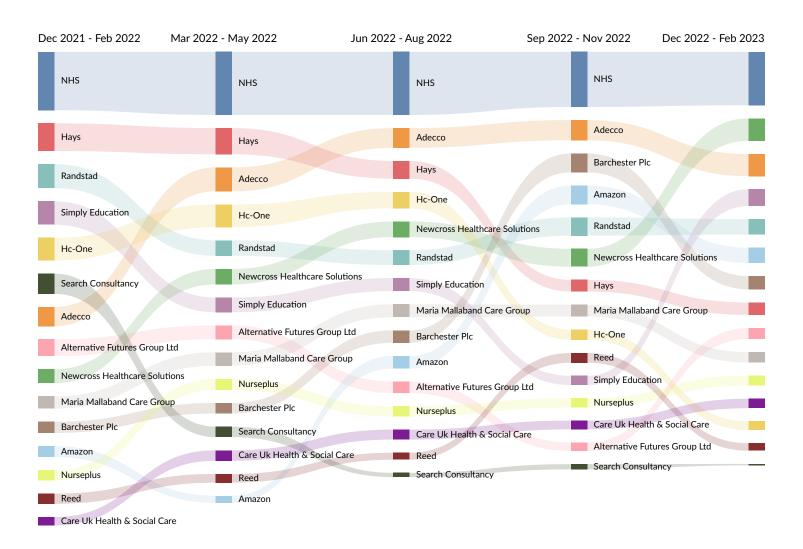
Job Title Trends in Job Postings by Quarter

The chart below captures the postings trend for the top 15 job titles posted for based on your filters.



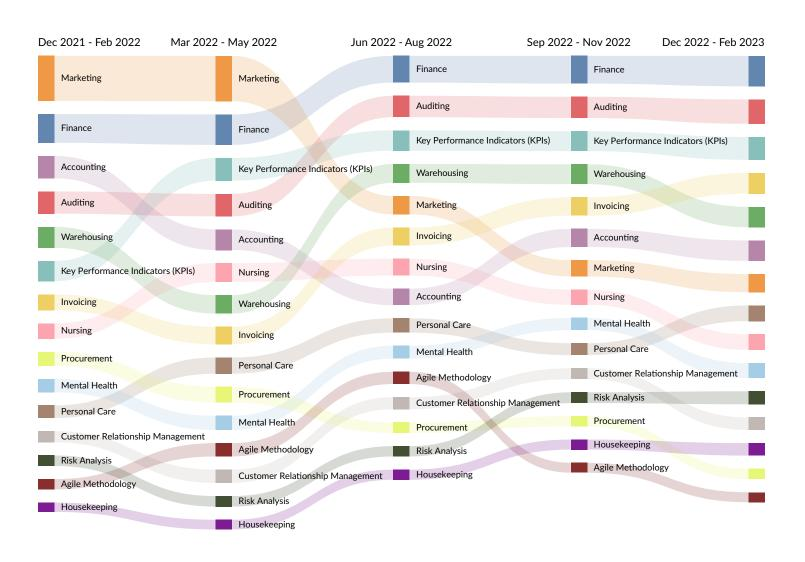
Company Trends in Job Postings by Quarter

The chart below captures the postings trend for the top 15 companies posted for based on your filters.



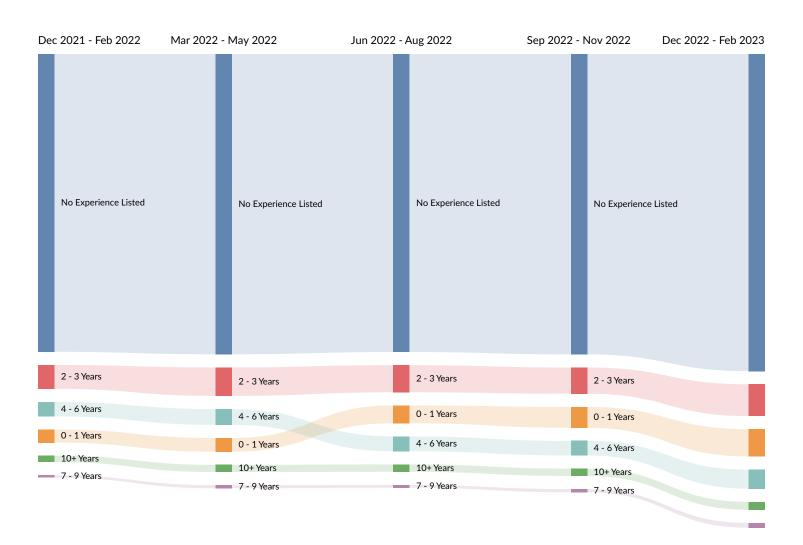
Skill Trends in Job Postings by Quarter

The chart below captures the postings trend for the top 15 skills posted for based on your filters.



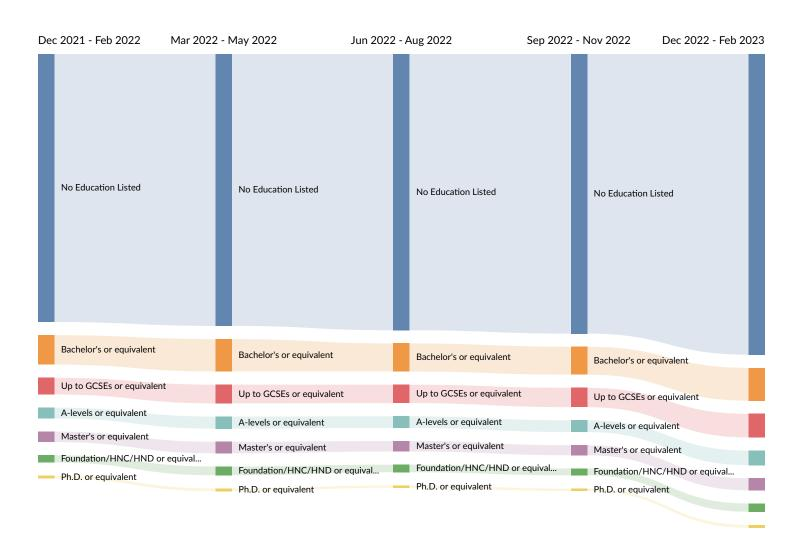
Minimum Experience Requirement Trends in Job Postings by Quarter

The chart below captures the trend for the experience requirements by quarter shown in postings in your region based on your filters.



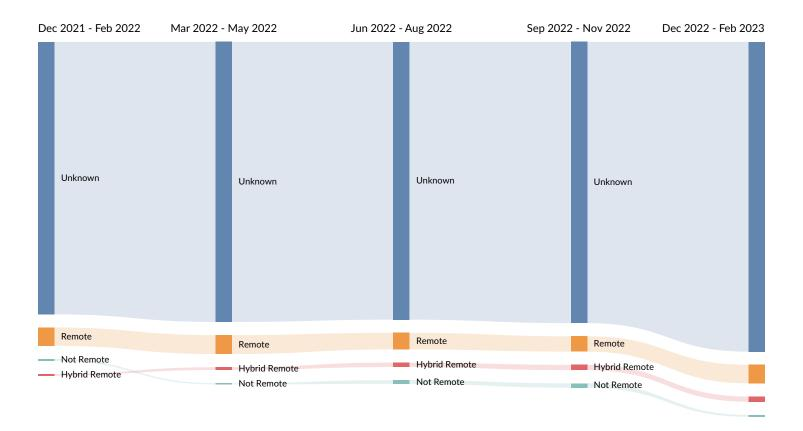
Educational Requirement Trends in Job Postings by Quarter

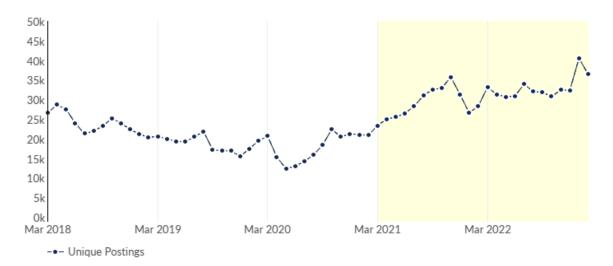
The chart below captures the quarterly trend for the educational requirements shown in postings in your region based on your filters.



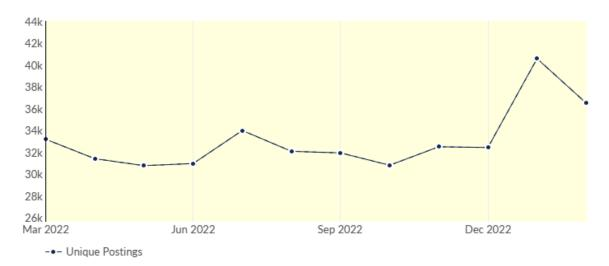
Remote Trends in Job Postings by Quarter

The chart below captures the remote posting trends based on your filters.



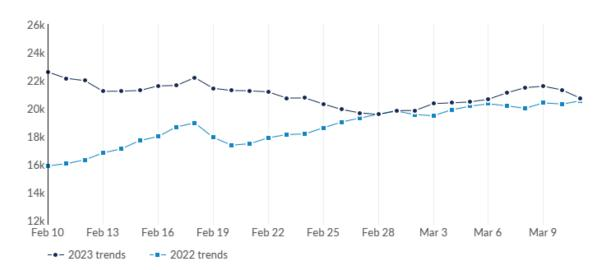


Month	Unique Postings	Posting Intensity
Feb 2023	36,493	3:1
Jan 2023	40,573	3:1
Dec 2022	32,408	3:1
Nov 2022	32,478	3:1
Oct 2022	30,781	3:1
Sep 2022	31,913	3:1
Aug 2022	32,062	3:1
Jul 2022	33,972	3:1
Jun 2022	30,937	3:1
May 2022	30,743	3:1
Apr 2022	31,380	3:1
Mar 2022	33,163	3:1



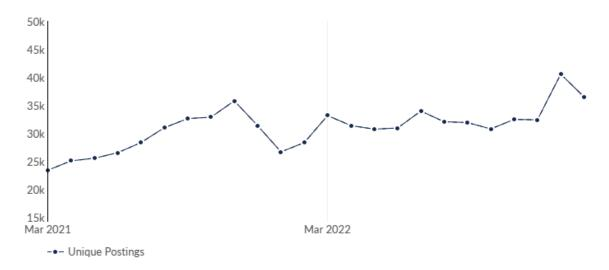
Month	Unique Postings	Posting Intensity
Feb 2023	36,493	3:1
Jan 2023	40,573	3:1
Dec 2022	32,408	3:1
Nov 2022	32,478	3:1
Oct 2022	30,781	3:1
Sep 2022	31,913	3:1
Aug 2022	32,062	3:1
Jul 2022	33,972	3:1
Jun 2022	30,937	3:1
May 2022	30,743	3:1
Apr 2022	31,380	3:1
Mar 2022	33,163	3:1

This view displays the most recent 30 days of job postings activity to show near-term trends. It does not reflect your timeframe.



Day	Unique Postings	Last Year's Unique Postings	% Change
February 10, 2023	22,588	15,896	+42.1%
February 11, 2023	22,141	16,041	+38.0%
February 12, 2023	21,980	16,320	+34.7%
February 13, 2023	21,214	16,813	+26.2%
February 14, 2023	21,225	17,108	+24.1%
February 15, 2023	21,272	17,696	+20.2%
February 16, 2023	21,602	17,984	+20.1%
February 17, 2023	21,630	18,674	+15.8%
February 18, 2023	22,194	18,952	+17.1%
February 19, 2023	21,428	17,921	+19.6%
February 20, 2023	21,272	17,366	+22.5%
February 21, 2023	21,250	17,472	+21.6%
February 22, 2023	21,175	17,895	+18.3%
February 23, 2023	20,730	18,123	+14.4%
February 24, 2023	20,741	18,170	+14.1%
February 25, 2023	20,305	18,603	+9.1%
February 26, 2023	19,920	19,020	+4.7%
February 27, 2023	19,667	19,306	+1.9%

February 28, 2023	19,568	19,579	-0.1%
March 1, 2023	19,837	19,801	+0.2%
March 2, 2023	19,844	19,550	+1.5%
March 3, 2023	20,333	19,470	+4.4%
March 4, 2023	20,392	19,895	+2.5%
March 5, 2023	20,452	20,151	+1.5%
March 6, 2023	20,649	20,324	+1.6%
March 7, 2023	21,103	20,179	+4.6%
March 8, 2023	21,475	19,999	+7.4%
March 9, 2023	21,575	20,391	+5.8%
March 10, 2023	21,316	20,305	+5.0%
March 11, 2023	20,726	20,520	+1.0%



Month	Unique Postings	Posting Intensity
Feb 2023	36,493	3:1
Jan 2023	40,573	3:1
Dec 2022	32,408	3:1
Nov 2022	32,478	3:1
Oct 2022	30,781	3:1
Sep 2022	31,913	3:1
Aug 2022	32,062	3:1
Jul 2022	33,972	3:1
Jun 2022	30,937	3:1
May 2022	30,743	3:1
Apr 2022	31,380	3:1
Mar 2022	33,163	3:1

Appendix A - Data Sources and Calculations

Lightcast Job Postings

Job postings are collected from various sources and processed/enriched to provide information such as standardized company name, occupation, skills, and geography.