Report Builder

Lightcast Q2 2022 Data Set

March 2023

Parameters

Select Timeframe: Mar 2021 - Feb 2023

:

Description	Description
Summary	Occupations
Advertised Salary	Job Titles
Advertised Wage Trend	Industries
Regions	Posting Sources
Skills	Skill Subcategories
Certifications	Trends
Companies	Timeseries

Regions:

Code	Description	Code	Description
E06000007	Warrington	E06000050	Cheshire West and Chester
E06000049	Cheshire East		

Lightcast Occupations:

Results should include

Code	Description	
9	Engineering	

Minimum Experience Required: Any

Education Level: Any

Keyword Search:

Posting Type: Active Postings

Job Postings Summary

13,848

Unique Postings 33,476 Total Postings 2:1

Posting Intensity

Regional Average: 3:1

34 days

Median Posting Duration Regional Average: 33 days

There were 33,476 total job postings for your selection from March 2021 to February 2023, of which 13,848 were unique. These numbers give us a Posting Intensity of 2-to-1, meaning that for every 2 postings there is 1 unique job posting.

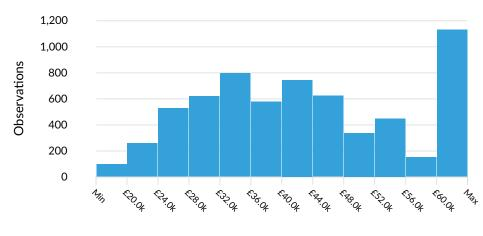
This is close to the Posting Intensity for all other occupations and companies in the region (3-to-1), indicating that they are putting average effort toward hiring for this position.

Advertised Salary

There are 6,286 advertised salary observations (45% of the 13,848 matching postings).

£40.1k

Median Advertised Salary

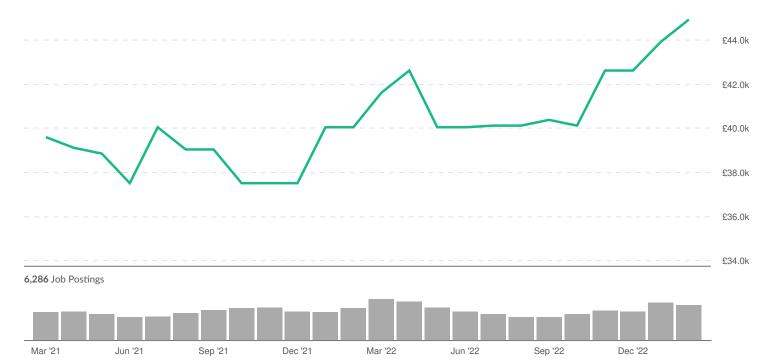


Advertised Salary

Advertised Wage Trend



£40.1k Median



Top Cities Posting

City	Total/Unique (Mar 2021 - Feb 2023)	Posting Intensity	Median Posting Duration
Warrington	17,646 / 6,867	3:1	34 days
Chester, Cheshire West and Chester	5,836 / 2,532	2:1	34 days
Crewe, Cheshire East	3,345 / 1,426	2:1	34 days
Ellesmere Port, Cheshire West and Chester	1,366 / 659	2:1	35 days
Knutsford, Cheshire East	1,420 / 573	2:1	34 days
Macclesfield, Cheshire East	1,300 / 560	2:1	33 days
Northwich, Cheshire West and Chester	595 / 262	2:1	31 days
Wilmslow, Cheshire East	491 / 250	2:1	38 days
Winsford, Cheshire West and Chester	384 / 179	2:1	32 days
Congleton, Cheshire East	307 / 148	2:1	39 days
Nantwich, Cheshire East	152 / 79	2:1	30 days
Middlewich, Cheshire East	148 / 59	3:1	32 days
Alderley Edge, Cheshire East	107 / 56	2:1	30 days
Lymm, Warrington	85 / 36	2:1	37 days
Frodsham, Cheshire West and Chester	59 / 35	2:1	34 days
Sandbach, Cheshire East	59 / 35	2:1	32 days
Poynton, Cheshire East	43 / 27	2:1	29 days
Neston, Cheshire West and Chester	65 / 25	3:1	47 days
Disley, Cheshire East	37 / 16	2:1	24 days
Great Sankey, Warrington	16 / 12	1:1	21 days
Tarporley, Cheshire West and Chester	9 / 7	1:1	45 days
Malpas, Cheshire West and Chester	5 / 4	1:1	18 days
Latchford, Warrington	1/1	1:1	n/a

Top Local Authorities Posting

Local Authority	Total/Unique (Mar 2021 - Feb 2023)	Posting Intensity	Median Posting Duration
Warrington	17,748 / 6,916	3:1	34 days
Cheshire West and Chester	8,319 / 3,703	2:1	34 days
Cheshire East	7,409 / 3,229	2:1	34 days

Top County/Unitary Authorities Posting

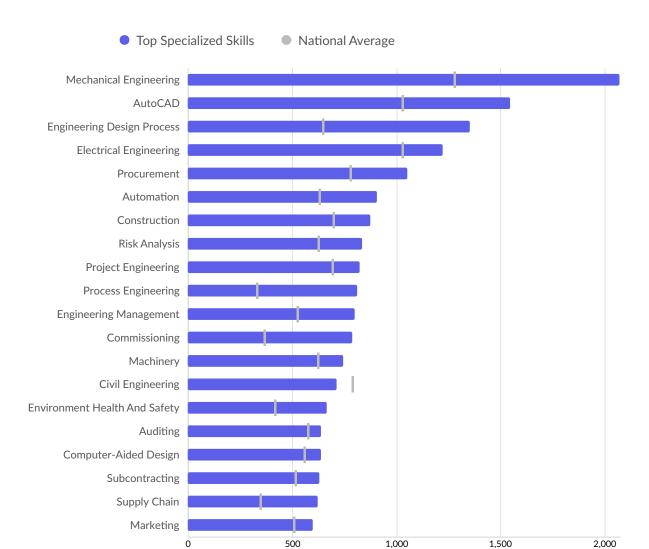
County/Unitary Authority	Total/Unique (Mar 2021 - Feb 2023)	Posting Intensity	Median Posting Duration
Warrington	17,748 / 6,916	3:1	34 days
Cheshire West and Chester	8,319 / 3,703	2:1	34 days
Cheshire East	7,409 / 3,229	2:1	34 days

Top Gov't Office Regions Posting

Gov't Office Region	Total/Unique (Mar 2021 - Feb 2023)	Posting Intensity	Median Posting Duration
North West	180,556 / 79,301	2:1	35 days

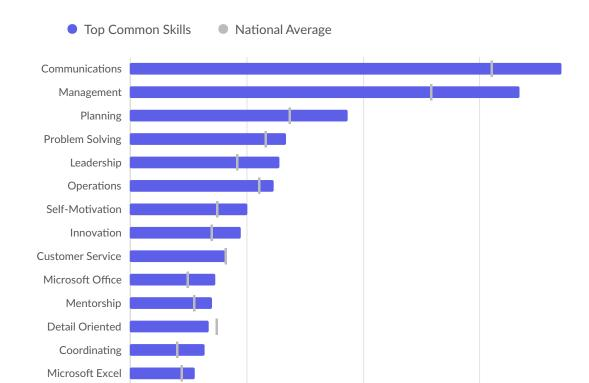
Top Countries Posting

Country	Total/Unique (Mar 2021 - Feb 2023)	Posting Intensity	Median Posting Duration
England	1,485,289 / 632,117	2:1	34 days



Top Specialized Skills	Unique Postings	National Average
Mechanical Engineering	2,070	1,272
AutoCAD	1,546	1,026
Engineering Design Process	1,354	641
Electrical Engineering	1,224	1,024
Procurement	1,051	776
Automation	907	627
Construction	877	695
Risk Analysis	837	623
Project Engineering	823	690
Process Engineering	813	325
Engineering Management	801	519
Commissioning	790	364
Machinery	747	620

Civil Engineering	713	783
Environment Health And Safety	666	412
Auditing	638	572
Computer-Aided Design	637	556
Subcontracting	632	514
Supply Chain	622	344
Marketing	598	506



2,000

3,000

Top Common Skills	Unique Postings	National Average
Communications	3,703	3,096
Management	3,344	2,573
Planning	1,866	1,360
Problem Solving	1,343	1,160
Leadership	1,284	909
Operations	1,231	1,101
Self-Motivation	1,012	738
Innovation	951	691
Customer Service	819	811
Microsoft Office	735	484
Mentorship	705	542
Detail Oriented	674	731
Coordinating	645	395

1,000

Sales

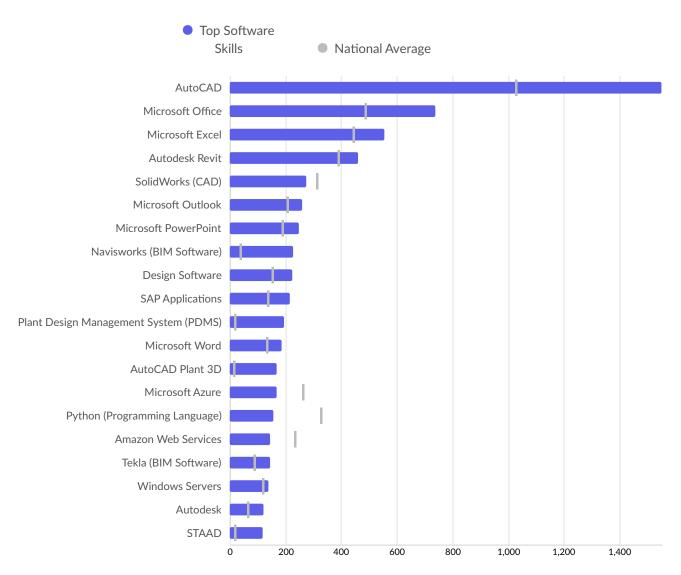
Writing

Presentations
Influencing Skills

Computer Literacy

Interpersonal Communications

Microsoft Excel	554	440
Sales	543	593
Presentations	503	358
Influencing Skills	498	371
Interpersonal Communications	486	433
Writing	485	366
Computer Literacy	466	344



Top Software Skills	Unique Postings	National Average
AutoCAD	1,550	1,026
Microsoft Office	739	484
Microsoft Excel	554	440
Autodesk Revit	461	388
SolidWorks (CAD)	275	309
Microsoft Outlook	259	205
Microsoft PowerPoint	248	185
Navisworks (BIM Software)	227	36
Design Software	224	151
SAP Applications	216	132
Plant Design Management System (PDMS)	195	14
Microsoft Word	186	131

AutoCAD Plant 3D	169	13
Microsoft Azure	167	259
Python (Programming Language)	156	326
Amazon Web Services	145	231
Tekla (BIM Software)	144	86
Windows Servers	140	114
Autodesk	121	63
STAAD	118	14

Top Certifications

	Postings with Certification
Association Of Proposal Management Professionals (APMP) Certification	4
Certificate In Advanced English (CAE)	5
Certified Business Manager	27
Certified Engineering Technologist	5
Certified Information System Auditor (CISA)	5
Certified Information Systems Security Professional	5
Certified International Property Specialist	9
Certified Lead Auditor	4
Certified Reliability Engineer	5
Certified Scrum Master	5
Chartered Engineer	127
Cisco Certified Internetwork Expert	3
Cisco Certified Network Associate	21
Cisco Certified Network Professional	11
Core Domestic Gas Safety (CCN1)	5
CSCS Card	188
Emergency Nurses Association	6
Enterprise Desktop Administrator (Microsoft Certified IT Professional)	4
First Aid Certification	10
Functional Skills Qualification	27
Gas Meter Safety (MET1)	8
HVAC Certification	3
IOSH Managing Safely	37
ITIL Certifications	17
ITIL Foundation Certification	9
Licensed Professional Counselor (LPC)	4
Linux/GNU Certified Administrator	5
Master Of Business Administration (MBA)	9

Microsoft Certified IT Professional	4
Microsoft Certified Professional	8
Microsoft Certified Systems Administrator (MCSA)	13
Microsoft Certified Systems Engineer	17
National Examination Board In Occupational Safety And Health (NEBOSH) Certified	17
NEBOSH Certificate	25
NEBOSH Diploma	31
Neonatal Resuscitation Program Certification (NRP)	12
Post Graduate Certificate In Education (PGCE)	16
PRINCE2 (PRojects IN Controlled Environments 2)	49
Product Certification	24
Project Management Professional Certification	9
Quality Certification	4
Registered Nurse (RN)	3
Security Clearance	518
Six Sigma Black Belt	7
Six Sigma Green Belt	24
Six Sigma Yellow Belt	3
Software Development Engineer in Test	5
Top Secret-Sensitive Compartmented Information (TS/SCI Clearance)	4
Valid Driver's License	40
Value Methodology Practitioner	4

Top Companies Posting

Company	Total/Unique (Mar 2021 - Feb 2023)	Posting Intensity	Median Posting Duration
Jacobs Engineering Group	2,905 / 580	5:1	24 days
Rise Technical Recruitment Ltd	1,174 / 409	3:1	34 days
Millbank Holdings Limited	818 / 378	2:1	35 days
Hays	506 / 251	2:1	33 days
Morson International	459 / 223	2:1	37 days
Penguin Recruitment	541 / 218	2:1	34 days
SNC-Lavalin	262 / 153	2:1	18 days
Bennett & Game Recruitment Limited	391 / 144	3:1	41 days
Bilfinger	226 / 122	2:1	35 days
AECOM	335 / 120	3:1	31 days
Adecco	298 / 116	3:1	37 days
AstraZeneca	265 / 110	2:1	32 days
Barclays	282 / 105	3:1	27 days
Hunter Selection	257 / 104	2:1	37 days
Calibre Search	210 / 98	2:1	38 days
Cdi Anderselite	180 / 98	2:1	32 days
Michael Page	219 / 96	2:1	32 days
Bentley Motors	134 / 92	1:1	24 days
Conrad Consulting	217 / 92	2:1	35 days
Rullion Group	225 / 91	2:1	36 days
Randstad	170 / 83	2:1	39 days
Carrington West	181 / 71	3:1	40 days
Building Careers	185 / 70	3:1	37 days
Babcock International	185 / 68	3:1	36 days
Matchtech	202 / 66	3:1	38 days
Bilfinger Industrial Services - USA	98 / 65	2:1	60 days

Babcock International Group	243 / 58	4:1	30 days
Huxley	213 / 58	4:1	34 days
Nrl Group	101 / 57	2:1	32 days
Waters Group	101 / 57	2:1	50 days
Mase Consulting	94 / 53	2:1	49 days
Eng Bauen	136 / 52	3:1	36 days
Fawkes & Reece	100 / 51	2:1	45 days
Samuel Frank Associates	133 / 50	3:1	27 days
ManpowerGroup	137 / 49	3:1	28 days
Stantec	123 / 49	3:1	14 days
Assystem Uk	247 / 48	5:1	37 days
Balfour Beatty	87 / 47	2:1	32 days
Scantec	103 / 46	2:1	38 days
Gap Technical	99 / 43	2:1	23 days
Russell Taylor	75 / 42	2:1	31 days
Advanced Resource Managers	65 / 38	2:1	23 days
Arcadis	64 / 37	2:1	14 days
United Utilities	59 / 37	2:1	25 days
Brandon James	66 / 36	2:1	27 days
Sellafield Ltd	75 / 36	2:1	29 days
Axiom	109 / 34	3:1	12 days
Continental	86 / 33	3:1	n/a
Assystem Energy & Infrastructure	74 / 30	2:1	38 days
NHS	143 / 30	5:1	27 days

Top Posted Occupations

Career Area	Total/Unique (Mar 2021 - Feb 2023)	Posting Intensity	Median Posting Duration
Engineering	33,476 / 13,848	2:1	34 days

Top Posted Job Titles

Quantity Surveyors 1.651 / 889 2:1 37 days Mechanical Engineers 1.124 / 455 2:1 35 days Process Engineers 1.039 / 346 3:1 34 days Electrical Engineers 722 / 312 2:1 33 days Project Engineers 619 / 293 2:1 32 days Surveyors 511 / 250 2:1 32 days Mechanical Design Engineers 612 / 242 3:1 36 days Mechanical Engineers 644 / 231 3:1 36 days Mechanical Fitters 588 / 225 3:1 31 days Structural Engineers 523 / 211 2:1 34 days Structural Engineers 490 / 190 3:1 37 days Engineering Managers 428 / 187 2:1 32 days Site Engineers 367 / 171 2:1 32 days Site Engineers 284 / 159 2:1 34 days Principal Mechanical Engineers 462 / 146 3:1 37 days Building Surveyors 256 / 139 2:1 <td< th=""><th>Job Title</th><th>Total/Unique (Mar 2021 - Feb 2023)</th><th>Posting Intensity</th><th>Median Posting Duration</th></td<>	Job Title	Total/Unique (Mar 2021 - Feb 2023)	Posting Intensity	Median Posting Duration
Process Engineers 1,039 / 346 3:1 34 days Electrical Engineers 722 / 312 2:1 33 days Project Engineers 619 / 293 2:1 34 days Surveyors 511 / 250 2:1 32 days Mechanical Design Engineers 612 / 242 3:1 37 days Principal Engineers 644 / 231 3:1 36 days Mechanical Fitters 588 / 225 3:1 31 days Infrastructure Engineers 523 / 211 2:1 31 days Structural Engineers 514 / 209 2:1 34 days Structural Engineers 490 / 190 3:1 37 days Engineering Managers 428 / 187 2:1 32 days Site Engineers 367 / 171 2:1 32 days Site Engineers 284 / 159 2:1 34 days Assistant Quantity Surveyors 298 / 152 2:1 35 days Principal Mechanical Engineers 462 / 146 3:1 37 days Architectural Technicians 256 / 139 2:1<	Quantity Surveyors	1,651 / 889	2:1	37 days
Electrical Engineers 722 / 312 2:1 33 days Project Engineers 619 / 293 2:1 34 days Surveyors 511 / 250 2:1 32 days Mechanical Design Engineers 612 / 242 3:1 37 days Principal Engineers 644 / 231 3:1 36 days Mechanical Fitters 588 / 225 3:1 31 days Infrastructure Engineers 523 / 211 2:1 31 days Structural Engineers 514 / 209 2:1 34 days Electrical Design Engineers 490 / 190 3:1 37 days Engineering Managers 428 / 187 2:1 36 days Quality Engineers 367 / 171 2:1 32 days Site Engineers 284 / 159 2:1 34 days Assistant Quantity Surveyors 298 / 152 2:1 35 days Principal Mechanical Engineers 462 / 146 3:1 37 days Architectural Technicians 256 / 139 2:1 32 days Manufacturing Engineers 268 / 106	Mechanical Engineers	1,124 / 455	2:1	35 days
Project Engineers 619 / 293 2:1 34 days Surveyors 511 / 250 2:1 32 days Mechanical Design Engineers 612 / 242 3:1 37 days Principal Engineers 644 / 231 3:1 36 days Mechanical Fitters 588 / 225 3:1 31 days Infrastructure Engineers 523 / 211 2:1 31 days Structural Engineers 514 / 209 2:1 34 days Electrical Design Engineers 490 / 190 3:1 37 days Engineering Managers 428 / 187 2:1 36 days Quality Engineers 367 / 171 2:1 32 days Site Engineers 284 / 159 2:1 34 days Principal Mechanical Engineers 462 / 146 3:1 37 days Principal Mechanical Engineers 266 / 139 2:1 32 days Manufacturing Engineers 267 / 139 2:1 35 days Control Systems Engineers 268 / 106 3:1 43 days Continuous Improvement Engineers 278	Process Engineers	1,039 / 346	3:1	34 days
Surveyors 511/250 2:1 32 days Mechanical Design Engineers 612/242 3:1 37 days Principal Engineers 644/231 3:1 36 days Mechanical Fitters 588/225 3:1 31 days Infrastructure Engineers 523/211 2:1 31 days Structural Engineers 514/209 2:1 34 days Electrical Design Engineers 490/190 3:1 37 days Engineering Managers 428/187 2:1 36 days Quality Engineers 367/171 2:1 32 days Site Engineers 284/159 2:1 35 days Principal Mechanical Engineers 462/146 3:1 37 days Architectural Technicians 256/139 2:1 32 days Manufacturing Engineers 268/106 3:1 35 days Control Systems Engineers 268/106 3:1 43 days Continuous Improvement Engineers 278/105 3:1 36 days Mechanical Designers 415/101 4:1	Electrical Engineers	722 / 312	2:1	33 days
Mechanical Design Engineers 612 / 242 3:1 37 days Principal Engineers 644 / 231 3:1 36 days Mechanical Fitters 588 / 225 3:1 31 days Infrastructure Engineers 523 / 211 2:1 31 days Structural Engineers 514 / 209 2:1 34 days Electrical Design Engineers 490 / 190 3:1 37 days Engineering Managers 428 / 187 2:1 36 days Quality Engineers 367 / 171 2:1 32 days Site Engineers 284 / 159 2:1 34 days Assistant Quantity Surveyors 298 / 152 2:1 35 days Principal Mechanical Engineers 462 / 146 3:1 37 days Architectural Technicians 256 / 139 2:1 35 days Manufacturing Engineers 268 / 106 3:1 35 days Control Systems Engineers 268 / 106 3:1 43 days Continuous Improvement Engineers 278 / 105 3:1 36 days Mechanical Designers 415 / 101 4:1 36 days Civil/Structur	Project Engineers	619 / 293	2:1	34 days
Principal Engineers 644 / 231 3:1 36 days Mechanical Fitters 588 / 225 3:1 31 days Infrastructure Engineers 523 / 211 2:1 31 days Structural Engineers 514 / 209 2:1 34 days Electrical Design Engineers 490 / 190 3:1 37 days Engineering Managers 428 / 187 2:1 36 days Quality Engineers 367 / 171 2:1 32 days Site Engineers 284 / 159 2:1 34 days Assistant Quantity Surveyors 298 / 152 2:1 35 days Principal Mechanical Engineers 462 / 146 3:1 37 days Architectural Technicians 256 / 139 2:1 37 days Building Surveyors 262 / 139 2:1 35 days Control Systems Engineers 268 / 106 3:1 43 days Control Systems Engineers 268 / 106 3:1 43 days Continuous Improvement Engineers 278 / 105 3:1 36 days Civil/Structural Engineers 296 / 99 3:1 35 days Electronics Engi	Surveyors	511 / 250	2:1	32 days
Mechanical Fitters 588 / 225 3:1 31 days Infrastructure Engineers 523 / 211 2:1 31 days Structural Engineers 514 / 209 2:1 34 days Electrical Design Engineers 490 / 190 3:1 37 days Engineering Managers 428 / 187 2:1 36 days Quality Engineers 367 / 171 2:1 32 days Site Engineers 284 / 159 2:1 34 days Assistant Quantity Surveyors 298 / 152 2:1 35 days Principal Mechanical Engineers 462 / 146 3:1 37 days Building Surveyors 262 / 139 2:1 32 days Manufacturing Engineers 263 / 106 3:1 35 days Control Systems Engineers 268 / 106 3:1 43 days Continuous Improvement Engineers 278 / 105 3:1 36 days Mechanical Designers 415 / 101 4:1 36 days Civil/Structural Engineers 296 / 99 3:1 35 days Electronics Engineers 237 / 99 2:1 41 days	Mechanical Design Engineers	612 / 242	3:1	37 days
Infrastructure Engineers 523 / 211 2:1 31 days Structural Engineers 514 / 209 2:1 34 days Electrical Design Engineers 490 / 190 3:1 37 days Engineering Managers 428 / 187 2:1 36 days Quality Engineers 367 / 171 2:1 32 days Site Engineers 284 / 159 2:1 34 days Assistant Quantity Surveyors 298 / 152 2:1 35 days Principal Mechanical Engineers 462 / 146 3:1 37 days Architectural Technicians 256 / 139 2:1 32 days Manufacturing Engineers 262 / 139 2:1 35 days Control Systems Engineers 268 / 106 3:1 43 days Continuous Improvement Engineers 278 / 105 3:1 36 days Mechanical Designers 415 / 101 4:1 36 days Civil/Structural Engineers 296 / 99 3:1 35 days Electronics Engineers 237 / 99 2:1 41 days	Principal Engineers	644 / 231	3:1	36 days
Structural Engineers 514/209 2:1 34 days Electrical Design Engineers 490/190 3:1 37 days Engineering Managers 428/187 2:1 36 days Quality Engineers 367/171 2:1 32 days Site Engineers 284/159 2:1 34 days Assistant Quantity Surveyors 298/152 2:1 35 days Principal Mechanical Engineers 462/146 3:1 37 days Architectural Technicians 256/139 2:1 37 days Building Surveyors 262/139 2:1 32 days Manufacturing Engineers 253/111 2:1 35 days Control Systems Engineers 268/106 3:1 43 days Continuous Improvement Engineers 278/105 3:1 36 days Mechanical Designers 415/101 4:1 36 days Electronics Engineers 296/99 3:1 35 days	Mechanical Fitters	588 / 225	3:1	31 days
Electrical Design Engineers 490 / 190 3:1 37 days Engineering Managers 428 / 187 2:1 36 days Quality Engineers 367 / 171 2:1 32 days Site Engineers 284 / 159 2:1 34 days Assistant Quantity Surveyors 298 / 152 2:1 35 days Principal Mechanical Engineers 462 / 146 3:1 37 days Architectural Technicians 256 / 139 2:1 32 days Building Surveyors 262 / 139 2:1 32 days Control Systems Engineers 253 / 111 2:1 35 days Control Systems Engineers 268 / 106 3:1 43 days Mechanical Designers 278 / 105 3:1 36 days Mechanical Designers 415 / 101 4:1 36 days Electronics Engineers 296 / 99 3:1 35 days	Infrastructure Engineers	523 / 211	2:1	31 days
Engineering Managers 428 / 187 2:1 36 days Quality Engineers 367 / 171 2:1 32 days Site Engineers 284 / 159 2:1 34 days Assistant Quantity Surveyors 298 / 152 2:1 35 days Principal Mechanical Engineers 462 / 146 3:1 37 days Architectural Technicians 256 / 139 2:1 37 days Building Surveyors 262 / 139 2:1 32 days Manufacturing Engineers 253 / 111 2:1 35 days Control Systems Engineers 268 / 106 3:1 43 days Continuous Improvement Engineers 278 / 105 3:1 36 days Mechanical Designers 415 / 101 4:1 36 days Electronics Engineers 296 / 99 3:1 35 days	Structural Engineers	514 / 209	2:1	34 days
Quality Engineers 367 / 171 2 : 1 32 days Site Engineers 284 / 159 2 : 1 34 days Assistant Quantity Surveyors 298 / 152 2 : 1 35 days Principal Mechanical Engineers 462 / 146 3 : 1 37 days Architectural Technicians 256 / 139 2 : 1 37 days Building Surveyors 262 / 139 2 : 1 32 days Manufacturing Engineers 253 / 111 2 : 1 35 days Control Systems Engineers 268 / 106 3 : 1 43 days Continuous Improvement Engineers 278 / 105 3 : 1 36 days Mechanical Designers 415 / 101 4 : 1 36 days Civil/Structural Engineers 296 / 99 3 : 1 35 days Electronics Engineers 237 / 99 2 : 1 41 days	Electrical Design Engineers	490 / 190	3:1	37 days
Site Engineers 284 / 159 2:1 34 days Assistant Quantity Surveyors 298 / 152 2:1 35 days Principal Mechanical Engineers 462 / 146 3:1 37 days Architectural Technicians 256 / 139 2:1 37 days Building Surveyors 262 / 139 2:1 32 days Manufacturing Engineers 253 / 111 2:1 35 days Control Systems Engineers 268 / 106 3:1 43 days Continuous Improvement Engineers 278 / 105 3:1 36 days Mechanical Designers 415 / 101 4:1 36 days Civil/Structural Engineers 296 / 99 3:1 35 days Electronics Engineers 237 / 99 2:1 41 days	Engineering Managers	428 / 187	2:1	36 days
Assistant Quantity Surveyors 298 / 152	Quality Engineers	367 / 171	2:1	32 days
Principal Mechanical Engineers 462 / 146 3:1 37 days Architectural Technicians 256 / 139 2:1 37 days Building Surveyors 262 / 139 2:1 32 days Manufacturing Engineers 253 / 111 2:1 35 days Control Systems Engineers 268 / 106 3:1 43 days Continuous Improvement Engineers 278 / 105 3:1 36 days Mechanical Designers 415 / 101 4:1 36 days Civil/Structural Engineers 296 / 99 3:1 35 days Electronics Engineers 237 / 99 2:1 41 days	Site Engineers	284 / 159	2:1	34 days
Architectural Technicians 256 / 139 2:1 37 days Building Surveyors 262 / 139 2:1 32 days Manufacturing Engineers 253 / 111 2:1 35 days Control Systems Engineers 268 / 106 3:1 43 days Continuous Improvement Engineers 278 / 105 3:1 36 days Mechanical Designers 415 / 101 4:1 35 days Electronics Engineers 237 / 99 2:1 41 days	Assistant Quantity Surveyors	298 / 152	2:1	35 days
Building Surveyors 262 / 139 2:1 32 days Manufacturing Engineers 253 / 111 2:1 35 days Control Systems Engineers 268 / 106 3:1 43 days Continuous Improvement Engineers 278 / 105 3:1 36 days Mechanical Designers 415 / 101 4:1 35 days Civil/Structural Engineers 296 / 99 3:1 41 days	Principal Mechanical Engineers	462 / 146	3:1	37 days
Manufacturing Engineers 253 / 111 2:1 35 days Control Systems Engineers 268 / 106 3:1 43 days Continuous Improvement Engineers 278 / 105 3:1 36 days Mechanical Designers 415 / 101 4:1 35 days Civil/Structural Engineers 296 / 99 3:1 35 days Electronics Engineers 237 / 99 2:1 41 days	Architectural Technicians	256 / 139	2:1	37 days
Control Systems Engineers 268 / 106 3:1 43 days Continuous Improvement Engineers 278 / 105 3:1 36 days Mechanical Designers 415 / 101 4:1 36 days Civil/Structural Engineers 296 / 99 3:1 35 days Electronics Engineers 237 / 99 2:1 41 days	Building Surveyors	262 / 139	2:1	32 days
Continuous Improvement Engineers 278 / 105 3:1 36 days Mechanical Designers 415 / 101 4:1 36 days Civil/Structural Engineers 296 / 99 3:1 35 days Electronics Engineers 237 / 99 2:1 41 days	Manufacturing Engineers	253 / 111	2:1	35 days
Mechanical Designers415 / 1014:136 daysCivil/Structural Engineers296 / 993:135 daysElectronics Engineers237 / 992:141 days	Control Systems Engineers	268 / 106	3:1	43 days
Civil/Structural Engineers 296 / 99 3:1 35 days Electronics Engineers 237 / 99 2:1 41 days	Continuous Improvement Engineers	278 / 105	3:1	36 days
Electronics Engineers 237 / 99 2:1 41 days	Mechanical Designers	415 / 101	4:1	36 days
	Civil/Structural Engineers	296 / 99	3:1	35 days
CAD Technicians 178 / 95 2 : 1 33 days	Electronics Engineers	237 / 99	2:1	41 days
	CAD Technicians	178 / 95	2:1	33 days

Graduate Engineers	162 / 94	2:1	36 days
Civil Engineers	154 / 87	2:1	34 days
Manufacturing Technicians	203 / 81	3:1	33 days
Maintenance Engineers	154 / 79	2:1	29 days
Planning Engineers	330 / 79	4:1	33 days
Electronic Design Engineers	225 / 74	3:1	31 days
Test Engineers	162 / 71	2:1	38 days
Design Managers	109 / 69	2:1	31 days
Engineers	111 / 67	2:1	37 days
Quality Assurance Engineers	151 / 67	2:1	29 days
HVAC Engineers	712 / 64	11:1	35 days
Engineering Project Leads	130 / 62	2:1	36 days
Project Engineering Managers	213 / 62	3:1	33 days
Mechanical Technicians	110 / 58	2:1	35 days
Architectural Technologists	167 / 56	3:1	35 days
Engineering Technicians	116 / 55	2:1	31 days
Production Engineers	104 / 52	2:1	36 days
Production Technicians	90 / 52	2:1	30 days
Geotechnical Engineers	100 / 51	2:1	36 days
Automation Engineers	140 / 50	3:1	35 days
Piping Designers	96 / 50	2:1	29 days
Controls Engineers	114 / 46	2:1	36 days
Environmental Engineers	85 / 46	2:1	31 days
Lead Mechanical Engineers	206 / 45	5:1	40 days

Top Industries

	Total/Unique (Mar 2021 - Feb 2023)	Posting Intensity	Median Posting Duration
Employment Activities	12,483 / 5,244	2:1	35 days
Architectural and Engineering Activities; Technical Testing and Analysis	5,519 / 1,307	4:1	34 days
Activities of Head Offices; Management Consultancy Activities	813 / 437	2:1	32 days
Construction of Buildings	585 / 279	2:1	35 days
Financial Service Activities, Except Insurance and Pension Funding	422 / 176	2:1	26 days
Computer Programming, Consultancy and Related Activities	399 / 168	2:1	29 days
Other Professional, Scientific and Technical Activities	458 / 137	3:1	35 days
Civil Engineering	267 / 127	2:1	33 days
Office Administrative, Office Support and Other Business Support Activities	235 / 116	2:1	40 days
Wholesale and Retail Trade and Repair of Motor Vehicles and Motorcycles	168 / 114	1:1	24 days
Wholesale Trade, Except of Motor Vehicles and Motorcycles	193 / 114	2:1	43 days
Manufacture of Basic Pharmaceutical Products and Pharmaceutical Preparations	266 / 111	2:1	28 days
Other Personal Service Activities	199 / 110	2:1	31 days
Specialised Construction Activities	203 / 107	2:1	37 days
Manufacture of Other Transport Equipment	316 / 102	3:1	30 days
Human Health Activities	273 / 102	3:1	30 days
Electricity, Gas, Steam and Air Conditioning Supply	197 / 101	2:1	32 days
Real Estate Activities	204 / 95	2:1	30 days
Education	179 / 92	2:1	33 days
Manufacture of Computer, Electronic and Optical Products	210 / 88	2:1	33 days
Retail Trade, Except of Motor Vehicles and Motorcycles	187 / 86	2:1	31 days
Manufacture of Machinery and Equipment n.e.c.	198 / 73	3:1	43 days
Public Administration and Defence; Compulsory Social Security	120 / 63	2:1	34 days
Scientific Research and Development	105 / 53	2:1	39 days
Land Transport and Transport Via Pipelines	153 / 41	4:1	35 days
Warehousing and Support Activities for Transportation	56 / 33	2:1	36 days
Advertising and Market Research	55 / 31	2:1	45 days
Food and Beverage Service Activities	57 / 30	2:1	34 days

Services to Buildings and Landscape Activities	71 / 30	2:1	31 days
Telecommunications	54 / 29	2:1	24 days
Manufacture of Fabricated Metal Products, Except Machinery and Equipment	57 / 28	2:1	33 days
Other Manufacturing	32 / 26	1:1	14 days
Water Collection, Treatment and Supply	38 / 25	2:1	11 days
Remediation Activities and Other Waste Management Services.	34 / 25	1:1	60 days
Activities Auxiliary to Financial Services and Insurance Activities	53 / 25	2:1	34 days
Manufacture of Chemicals and Chemical Products	46 / 23	2:1	31 days
Accommodation	44 / 22	2:1	17 days
Legal and Accounting Activities	25 / 19	1:1	34 days
Postal and Courier Activities	76 / 18	4:1	32 days
Manufacture of Rubber and Plastic Products	36 / 17	2:1	40 days
Repair and Installation of Machinery and Equipment	24 / 17	1:1	29 days
Manufacture of Electrical Equipment	18 / 16	1:1	21 days
Manufacture of Food Products	33 / 15	2:1	35 days
Social Work Activities Without Accommodation	22 / 14	2:1	21 days
Manufacture of Furniture	31 / 12	3:1	31 days
Waste Collection, Treatment and Disposal Activities; Materials Recovery	20 / 12	2:1	42 days
Insurance, Reinsurance and Pension Funding, Except Compulsory Social Security	23 / 12	2:1	29 days
Rental and Leasing Activities	14 / 12	1:1	31 days
Libraries, Archives, Museums and Other Cultural Activities	34 / 11	3:1	55 days
Manufacture of Basic Metals	27 / 9	3:1	37 days

Top Posting Sources

Website	Postings on Website (Mar 2021 - Feb 2023)
engineeringjobs.co.uk	2,319
independent.co.uk	2,178
cv-library.co.uk	2,005
fish4.co.uk	1,785
starjobsearch.co.uk	1,542
reed.co.uk	1,468
dejobs.org	1,049
indeed.com	953
constructionjobs.co.uk	823
dwp.gov.uk	782
careerbuilder.co.uk	714
jobisjob.co.uk	689
careerjet.co.uk	543
oilandgasjobsearch.com	511
britishjobs.co.uk	507
gumtree.com	286
jacobs.com	244
joblift.co.uk	224
taleo.net	198
technojobs.co.uk	198
jora.com	175
tiptopjob.com	156
simplyhired.co.uk	155
thetimes.co.uk	143
jobs4network.co.uk	132
myworkdayjobs.com	118
jobserve.com	109

jobstoday.co.uk	107
jobrapido.com	106
searchukjobs.com	87
indeed.co.uk	81
findapprenticeship.service.gov.uk	79
rigzone.com	79
snclavalin.com	77
risetechnical.co.uk	76
icims.com	75
jobs.barclays	72
conradconsulting.co.uk	71
monster.co.uk	68
gpwrecruitment.co.uk	65
theguardian.com	65
aecom.jobs	62
adecco.co.uk	61
jobmedic.co.uk	61
bentleymotors.com	60
bilfinger.com	59
adzuna.co.uk	52
anderselite.com	51
theconstructionjob.com	50
astrazeneca.com	49



Top Skill Subcategories	Unique Postings	National Average
Initiative and Leadership	4,903	3,695
Communication	4,480	3,763
Business Management	3,853	2,957
Drafting and Engineering Design	3,175	2,119
Critical Thinking and Problem Solving	3,028	2,486
Mechanical Engineering	2,802	1,894
Personal Attributes	2,453	2,103
Quality Assurance and Control	2,321	1,946
Business Operations	2,281	1,948
Project Management	2,278	1,538
Engineering Software	2,172	1,568
Civil and Architectural Engineering	1,971	1,778
Electrical and Computer Engineering	1,728	1,606

1,000

2,000

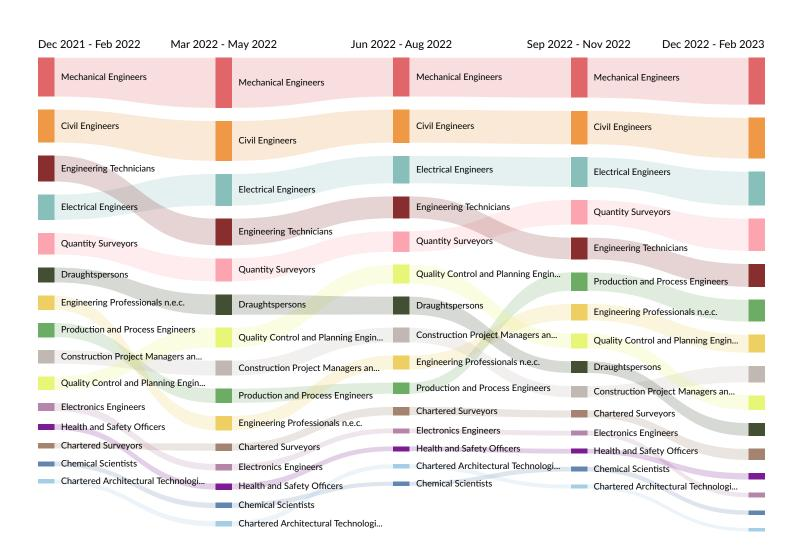
3,000

4,000

Occupational Health and Safety	1,622	948
Engineering, Other	1,542	1,324
Machinery	1,527	1,458
Office and Productivity Equipment and Technology	1,515	1,137
Engineering Practices	1,492	1,159
Process Improvement and Optimization	1,483	1,047
Computer Science	1,393	1,292

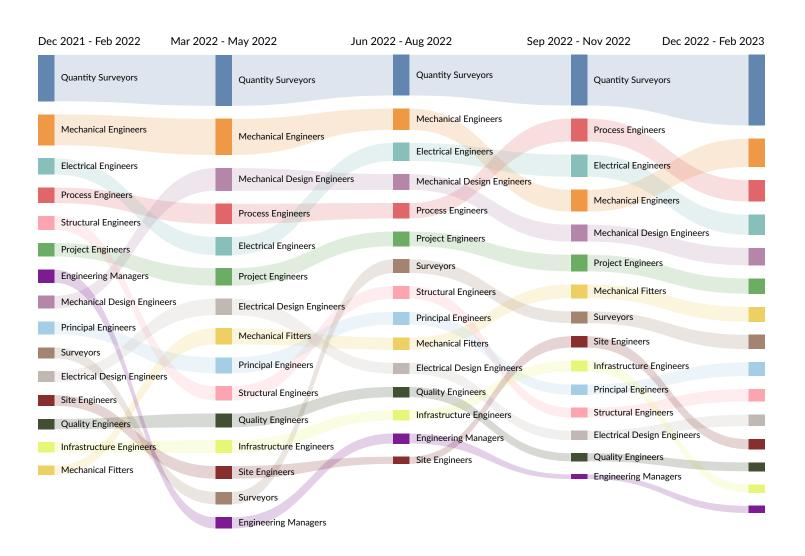
Occupation Trends in Job Postings by Quarter

The chart below captures the postings trend for the top 15 occupations posted for based on your filters.



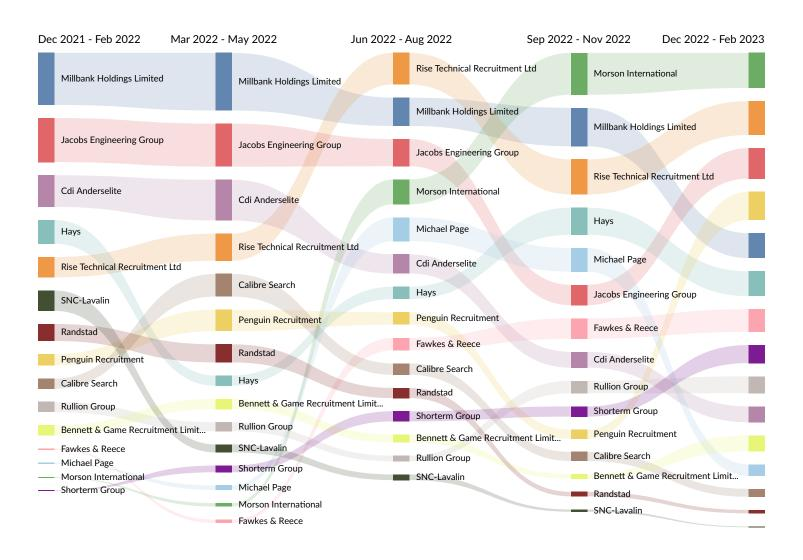
Job Title Trends in Job Postings by Quarter

The chart below captures the postings trend for the top 15 job titles posted for based on your filters.



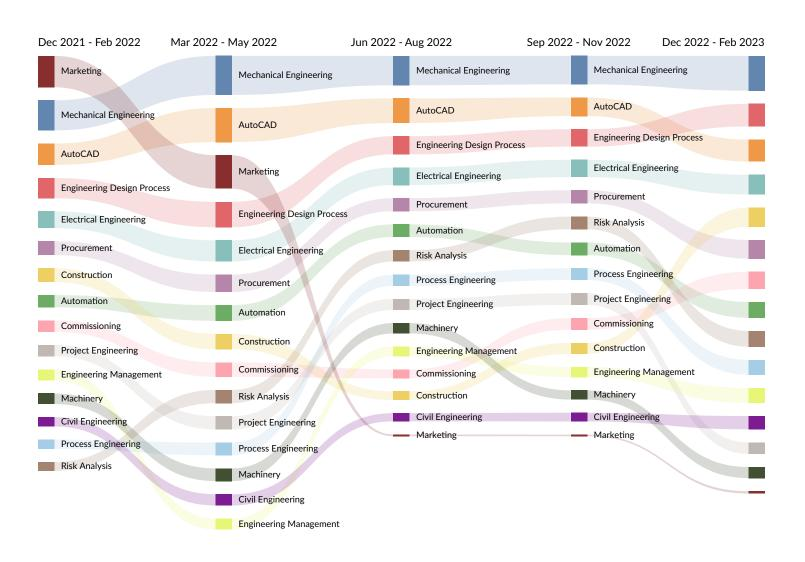
Company Trends in Job Postings by Quarter

The chart below captures the postings trend for the top 15 companies posted for based on your filters.



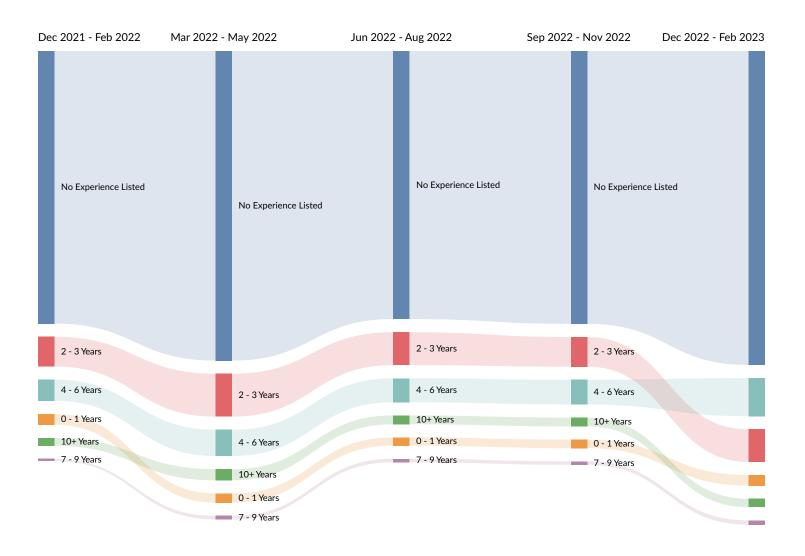
Skill Trends in Job Postings by Quarter

The chart below captures the postings trend for the top 15 skills posted for based on your filters.



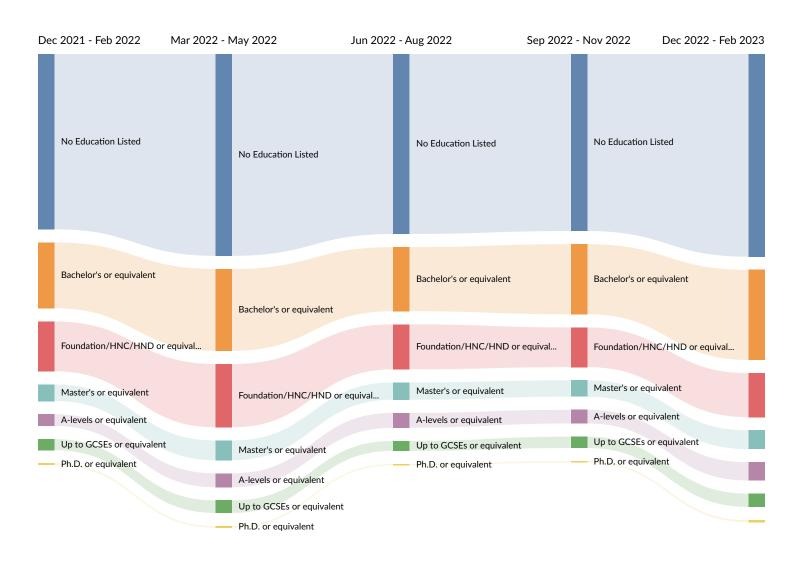
Minimum Experience Requirement Trends in Job Postings by Quarter

The chart below captures the trend for the experience requirements by quarter shown in postings in your region based on your filters.



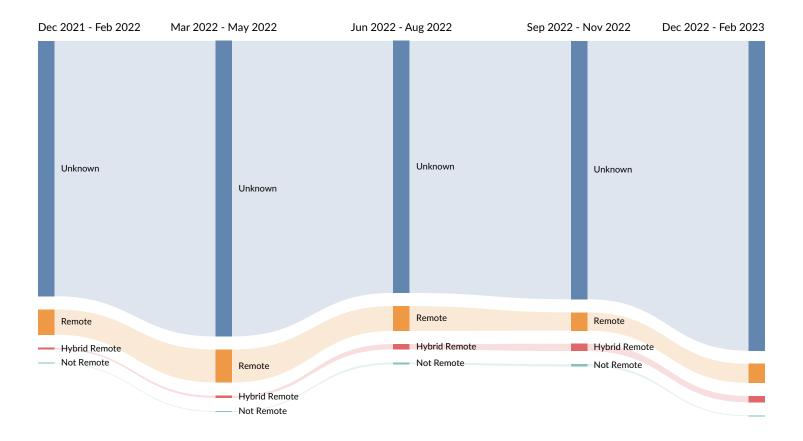
Educational Requirement Trends in Job Postings by Quarter

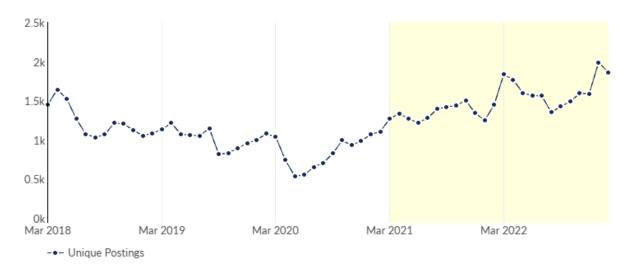
The chart below captures the quarterly trend for the educational requirements shown in postings in your region based on your filters.



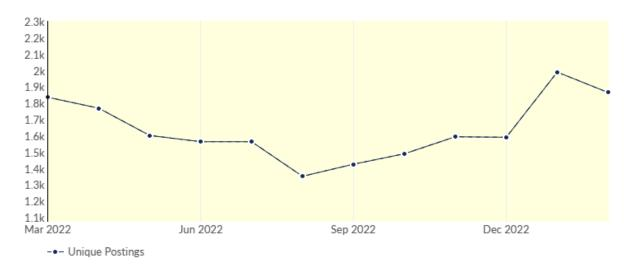
Remote Trends in Job Postings by Quarter

The chart below captures the remote posting trends based on your filters.



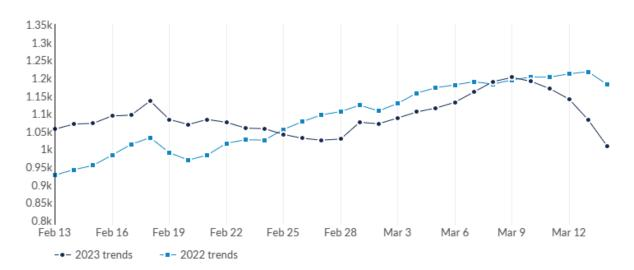


Month	Unique Postings	Posting Intensity
Feb 2023	1,864	2:1
Jan 2023	1,989	3:1
Dec 2022	1,590	3:1
Nov 2022	1,593	3:1
Oct 2022	1,489	2:1
Sep 2022	1,425	2:1
Aug 2022	1,351	2:1
Jul 2022	1,563	2:1
Jun 2022	1,563	2:1
May 2022	1,601	2:1
Apr 2022	1,768	2:1
Mar 2022	1,835	2:1



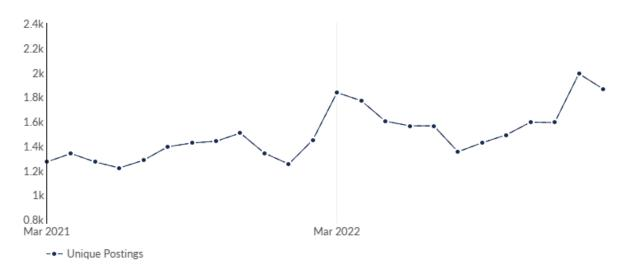
Month	Unique Postings	Posting Intensity
Feb 2023	1,864	2:1
Jan 2023	1,989	3:1
Dec 2022	1,590	3:1
Nov 2022	1,593	3:1
Oct 2022	1,489	2:1
Sep 2022	1,425	2:1
Aug 2022	1,351	2:1
Jul 2022	1,563	2:1
Jun 2022	1,563	2:1
May 2022	1,601	2:1
Apr 2022	1,768	2:1
Mar 2022	1,835	2:1

This view displays the most recent 30 days of job postings activity to show near-term trends. It does not reflect your timeframe.



Day	Unique Postings	Last Year's Unique Postings	% Change
February 13, 2023	1,056	927	+13.9%
February 14, 2023	1,070	942	+13.6%
February 15, 2023	1,072	954	+12.4%
February 16, 2023	1,093	983	+11.2%
February 17, 2023	1,095	1,013	+8.1%
February 18, 2023	1,135	1,032	+10.0%
February 19, 2023	1,083	990	+9.4%
February 20, 2023	1,069	969	+10.3%
February 21, 2023	1,083	983	+10.2%
February 22, 2023	1,075	1,016	+5.8%
February 23, 2023	1,059	1,026	+3.2%
February 24, 2023	1,057	1,025	+3.1%
February 25, 2023	1,041	1,055	-1.3%
February 26, 2023	1,030	1,077	-4.4%
February 27, 2023	1,025	1,096	-6.5%
February 28, 2023	1,028	1,105	-7.0%
March 1, 2023	1,075	1,123	-4.3%
March 2, 2023	1,071	1,107	-3.3%

March 3, 2023	1,087	1,128	-3.6%
March 4, 2023	1,104	1,157	-4.6%
March 5, 2023	1,115	1,172	-4.9%
March 6, 2023	1,131	1,180	-4.2%
March 7, 2023	1,160	1,189	-2.4%
March 8, 2023	1,189	1,182	+0.6%
March 9, 2023	1,201	1,194	+0.6%
March 10, 2023	1,190	1,202	-1.0%
March 11, 2023	1,169	1,202	-2.7%
March 12, 2023	1,140	1,211	-5.9%
March 13, 2023	1,082	1,217	-11.1%
March 14, 2023	1,008	1,181	-14.6%



Month	Unique Postings	Posting Intensity
Feb 2023	1,864	2:1
Jan 2023	1,989	3:1
Dec 2022	1,590	3:1
Nov 2022	1,593	3:1
Oct 2022	1,489	2:1
Sep 2022	1,425	2:1
Aug 2022	1,351	2:1
Jul 2022	1,563	2:1
Jun 2022	1,563	2:1
May 2022	1,601	2:1
Apr 2022	1,768	2:1
Mar 2022	1,835	2:1

Appendix A - Data Sources and Calculations

Lightcast Job Postings

Job postings are collected from various sources and processed/enriched to provide information such as standardized company name, occupation, skills, and geography.