Job Posting Analytics

Lightcast Q1 2025 Data Set

April 2025

Parameters

Select Timeframe: Apr 2024 - Mar 2025

Regions:

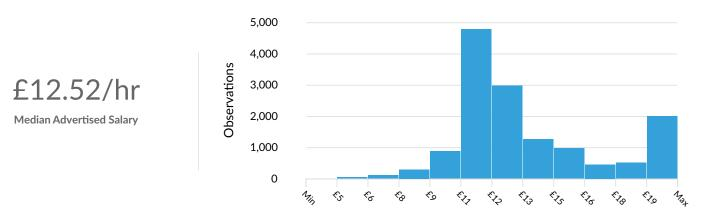
| Code | Description | | | |
|----------------|--------------------------------------|--|--|--|
| E06000050 | Cheshire West and Chester | | | |
| Minimum Expe | erience Required: Any | | | |
| Advertised Sal | ary: Include all postings regardless | | | |
| Education Lev | Education Level: Any | | | |
| Company Type | | | | |
| | | | | |
| Non-Staffing | Companies | | | |
| Keyword Sear | ch: | | | |
| Posting Type: | Active Postings | | | |

Job Postings Overview

31,1403,752Unique PostingsEmployers Competing65,674 Total Postings4,826 Total Employers25 Days2 : 1Median Posting Duration
Regional Average: 27 DaysPosting Intensity

Advertised Salary

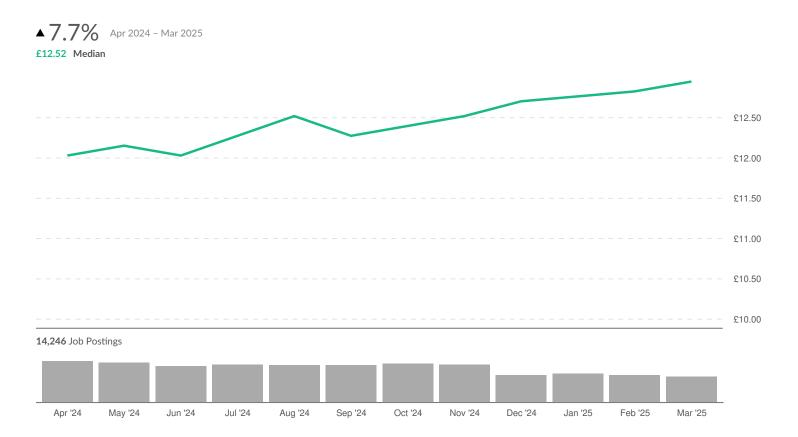
There are **14,245** advertised salary observations (46% of the 31,140 matching postings).



Advertised Salary

Regional Average: 2 : 1

Advertised Salary Trend



Job Postings Regional Breakdown

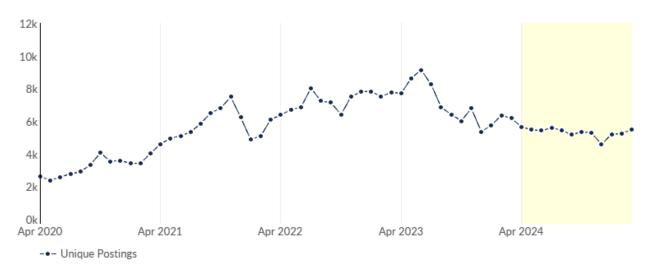


Local Authority

Cheshire West and Chester

Unique Postings (Apr 2024 - Mar 2025)

Unique Postings Trend



| Month | Unique Postings | Posting Intensity |
|----------|-----------------|-------------------|
| Mar 2025 | 5,504 | 2:1 |
| Feb 2025 | 5,230 | 2:1 |
| Jan 2025 | 5,217 | 2:1 |
| Dec 2024 | 4,589 | 2:1 |
| Nov 2024 | 5,291 | 2:1 |
| Oct 2024 | 5,367 | 2:1 |
| Sep 2024 | 5,169 | 2:1 |
| Aug 2024 | 5,462 | 3:1 |
| Jul 2024 | 5,600 | 3:1 |
| Jun 2024 | 5,425 | 3:1 |
| May 2024 | 5,487 | 3:1 |
| Apr 2024 | 5,654 | 3:1 |
| Mar 2024 | 6,193 | 3:1 |
| Feb 2024 | 6,360 | 3:1 |
| Jan 2024 | 5,761 | 3:1 |
| Dec 2023 | 5,365 | 3:1 |
| Nov 2023 | 6,792 | 3:1 |
| Oct 2023 | 6,024 | 3:1 |
| Sep 2023 | 6,422 | 3:1 |
| Aug 2023 | 6,844 | 3:1 |
| | | |

| Lightcast | Lightcast Q1 2025 Data Set lightcast.io | | Page 7/30 |
|-----------|---|-------|-----------|
| Jan 2021 | | 3,424 | 4:1 |
| Feb 2021 | | 3,428 | 4:1 |
| Mar 2021 | | 4,045 | 4:1 |
| Apr 2021 | | 4,613 | 4:1 |
| May 2021 | | 4,965 | 4:1 |
| Jun 2021 | | 5,112 | 4:1 |
| Jul 2021 | | 5,338 | 4:1 |
| Aug 2021 | | 5,869 | 4:1 |
| Sep 2021 | | 6,514 | 4:1 |
| Oct 2021 | | 6,808 | 4:1 |
| Nov 2021 | | 7,493 | 4:1 |
| Dec 2021 | | 6,230 | 4:1 |
| Jan 2022 | | 4,874 | 4:1 |
| Feb 2022 | | 5,110 | 3:1 |
| Mar 2022 | | 6,121 | 3:1 |
| Apr 2022 | | 6,384 | 3:1 |
| May 2022 | | 6,717 | 3:1 |
| Jun 2022 | | 6,857 | 3:1 |
| Jul 2022 | | 8,030 | 3:1 |
| Aug 2022 | | 7,242 | 3:1 |
| Sep 2022 | | 7,148 | 3:1 |
| Oct 2022 | | 6,407 | 3:1 |
| Nov 2022 | | 7,504 | 3:1 |
| Dec 2022 | | 7,814 | 3:1 |
| Jan 2023 | | 7,839 | 3:1 |
| Feb 2023 | | 7,504 | 3:1 |
| Mar 2023 | | 7,782 | 3:1 |
| Apr 2023 | | 7,709 | 3:1 |
| May 2023 | | 8,634 | 3:1 |
| Jun 2023 | | 9,145 | 3:1 |
| Jul 2023 | | 8,248 | 3:1 |

| Dec 2020 | 3,591 | 4:1 |
|----------|-------|-----|
| Nov 2020 | 3,549 | 4:1 |
| Oct 2020 | 4,061 | 4:1 |
| Sep 2020 | 3,343 | 4:1 |
| Aug 2020 | 2,904 | 4:1 |
| Jul 2020 | 2,778 | 3:1 |
| Jun 2020 | 2,589 | 3:1 |
| May 2020 | 2,380 | 3:1 |
| Apr 2020 | 2,631 | 3:1 |
| | | |

Education Breakdown

| Education Level | Unique Postings | % of Total |
|----------------------------------|-----------------|------------|
| Up to GCSEs or equivalent | 2,836 | 9% |
| No Education Listed | 24,710 | 79% |
| A-levels or equivalent | 1,664 | 5% |
| Foundation/HNC/HND or equivalent | 605 | 2% |
| Bachelor's or equivalent | 2,068 | 7% |
| Master's or equivalent | 670 | 2% |
| Ph.D. or equivalent | 134 | 0% |

Minimum Education Breakdown

| Minimum Education Level | Unique Postings (minimum) | Unique Postings (max advertised) | % of Total (minimum) |
|----------------------------------|------------------------------|-------------------------------------|----------------------|
| Up to GCSEs or equivalent | 2,836 | 0 | 9% |
| A-levels or equivalent | 1,056 | 536 | 3% |
| Foundation/HNC/HND or equivalent | 400 | 155 | 1% |
| Bachelor's or equivalent | 1,798 | 252 | 6% |
| Master's or equivalent | 273 | 382 | 1% |
| Ph.D. or equivalent | 67 | 67 | 0% |

Experience Breakdown

| Minimum Experience | Unique Postings | % of Total |
|----------------------|-----------------|------------|
| No Experience Listed | 22,006 | 71% |
| 0 - 1 Years | 4,068 | 13% |
| 2 - 3 Years | 2,530 | 8% |
| 4 - 6 Years | 1,395 | 4% |
| 7 - 9 Years | 221 | 1% |
| 10+ Years | 920 | 3% |

Top Companies Posting

| | Total/Unique (Apr 2024 - Mar 2025) | | Posting Intensity | Median Posting Duration |
|--|------------------------------------|-----|-------------------|----------------------------|
| NHS | 6,839 / 1,923 | 4:1 | | 25 days |
| Cheshire West And Chester Council | 1,378 / 544 | 3:1 | | 21 days |
| Cwp-Gmbh | 685 / 230 | 3:1 | | 22 days |
| Morrisons | 538 / 223 | 2:1 | | 22 days |
| Absolute Interpreting And Translations | 264 / 221 | 1:1 | | 20 days |
| JD Wetherspoon | 420 / 142 | 3:1 | | 21 days |
| University Of Chester | 210 / 141 | 1:1 | | 27 days |
| Disability Positive | 205 / 140 | 1:1 | | 26 days |
| SGS | 254 / 133 | 2:1 | | 33 days |
| Lloyds Banking Group | 333 / 130 | 3:1 | | 23 days |
| Tesco | 866 / 125 | 7:1 | | 17 days |
| MHA | 293 / 124 | 2:1 | | 33 days |
| Chester Zoo | 158 / 124 | 1:1 | | 23 days |
| Ramboll | 268 / 119 | 2:1 | | 31 days |
| ALDI | 304 / 118 | 3:1 | | 16 days |
| Bank of America | 204 / 111 | 2:1 | | 24 days |
| Maid2Clean | 190 / 108 | 2:1 | | 13 days |
| McDonald's | 339 / 108 | 3:1 | | 29 days |
| Carden Park Hotel Limited | 141 / 106 | 1:1 | | 28 days |
| Mitchells & Butlers | 365 / 103 | 4:1 | | 19 days |
| Valor Hospitality Europe Ltd | 497 / 101 | 5:1 | | 29 days |
| Kids Planet Day Nurseries | 286 / 101 | 3:1 | | 26 days |
| Care Uk | 363 / 96 | 4:1 | | 33 days |
| Costa Coffee | 209 / 92 | 2:1 | | 21 days |
| Sytner Group | 235 / 87 | 3:1 | | 29 days |
| McArthurGlen Designer Outlets | 217 / 84 | 3:1 | | 27 days |
| Compass Group | 320 / 84 | 4:1 | | 34 days |
| Roadchef | 206 / 82 | 3:1 | | 11 days |
| | | | | |

| Cheshire College - South and West | 110 / 79 | 1:1 | 18 days |
|-----------------------------------|----------|-----|---------|
| Brio Leisure | 103 / 78 | 1:1 | 20 days |
| The Boots Company | 217 / 76 | 3:1 | 23 days |
| Alternative Futures Group Ltd | 209 / 74 | 3:1 | 18 days |
| Edsential | 156 / 74 | 2:1 | 35 days |
| Inchcape | 195 / 74 | 3:1 | 24 days |
| Asda | 351 / 73 | 5:1 | 21 days |
| Alcedo Care Limited | 273 / 73 | 4:1 | 30 days |
| Cheshire Constabulary | 77 / 72 | 1:1 | 20 days |
| Sodexo | 309 / 72 | 4:1 | 32 days |
| Close Brothers | 186 / 70 | 3:1 | 27 days |
| Psi Talent Measurement | 212 / 70 | 3:1 | 25 days |
| Barchester | 358 / 68 | 5:1 | 25 days |
| Starcare International | 265 / 64 | 4:1 | 31 days |
| Liberty | 148 / 60 | 2:1 | 29 days |
| Holiday Inn | 122 / 59 | 2:1 | 30 days |
| Sanctuary Group | 167 / 58 | 3:1 | 24 days |
| Asda Express | 151 / 55 | 3:1 | 25 days |
| Liberty Gas Group Limited | 137 / 55 | 2:1 | 32 days |
| Sykes Cottages | 87 / 55 | 2:1 | 24 days |
| Dechra Pharmaceuticals Plc | 93 / 53 | 2:1 | 27 days |
| Royal Mail | 115 / 53 | 2:1 | 28 days |
| | | | |

Top Cities Posting

| City | Total/Unique (Apr 2024 - Mar 2025) | Posting Intensity | Median Posting Duration |
|---|---------------------------------------|-------------------|-------------------------------|
| Chester, Cheshire West and Chester | 39,022 / 17,616 | 2:1 | 26 days |
| Ellesmere Port, Cheshire West and Chester | 11,310 / 5,632 | 2:1 | 25 days |
| Northwich, Cheshire West and Chester | 6,861 / 3,592 | 2:1 | 25 days |
| Winsford, Cheshire West and Chester | 4,408 / 2,152 | 2:1 | 26 days |
| Frodsham, Cheshire West and Chester | 1,565 / 748 | 2:1 | 26 days |
| Tarporley, Cheshire West and Chester | 1,102 / 550 | 2:1 | 25 days |
| Neston, Cheshire West and Chester | 905 / 476 | 2:1 | 23 days |
| Malpas, Cheshire West and Chester | 426 / 311 | 1:1 | 24 days |
| Stoak, Cheshire West and Chester | 9 / 7 | 1:1 | 25 days |
| Blacon, Cheshire West and Chester | 2 / 2 | 1:1 | 13 days |

Top Posted Occupations

| | Total/Unique (Apr 2024 - Mar 2025) | Posting Intensity | Median Posting Duration |
|--|------------------------------------|-------------------|----------------------------|
| Care Workers and Home Carers | 4,370 / 1,601 | 3:1 | 30 days |
| Cleaners and Domestics | 3,059 / 1,492 | 2:1 | 24 days |
| Sales Related Occupations n.e.c. | 2,892 / 1,385 | 2:1 | 26 days |
| Kitchen and Catering Assistants | 2,408 / 994 | 2:1 | 27 days |
| Sales and Retail Assistants | 2,428 / 949 | 3:1 | 24 days |
| Customer Service Occupations n.e.c. | 1,837 / 757 | 2:1 | 26 days |
| Managers and Directors in Retail and Wholesale | 1,162 / 525 | 2:1 | 26 days |
| Chefs | 1,109 / 444 | 2:1 | 24 days |
| Bar Staff | 871 / 441 | 2:1 | 33 days |
| Teaching Assistants | 952 / 409 | 2:1 | 27 days |

Top Posted Occupations

| Occupation | Total/Unique (Apr 2024 - Mar 2025) | Posting Intensity | Median Posting Duration |
|---|---|-------------------|-------------------------------|
| Janitor / Cleaner | 2,604 / 1,319 | 2:1 | 24 days |
| Retail Sales Associate | 2,573 / 1,020 | 3:1 | 24 days |
| Home Health Aide | 2,737 / 914 | 3:1 | 30 days |
| Office / Administrative Assistant | 1,573 / 811 | 2:1 | 24 days |
| Customer Service Representative | 1,614 / 702 | 2:1 | 25 days |
| Caregiver / Personal Care Aide | 1,640 / 688 | 2:1 | 30 days |
| Retail Store Manager / Supervisor | 1,484 / 629 | 2:1 | 26 days |
| Sales Representative | 1,217 / 604 | 2:1 | 26 days |
| Registered Nurse | 1,632 / 579 | 3:1 | 23 days |
| Kitchen Staff | 1,326 / 545 | 2:1 | 28 days |
| Sales Assistant | 1,199 / 532 | 2:1 | 25 days |
| Teacher Assistant | 1,020 / 444 | 2:1 | 27 days |
| Chef | 1,109 / 444 | 2:1 | 24 days |
| Bartender | 871 / 441 | 2:1 | 33 days |
| Preschool / Childcare Teacher | 784 / 425 | 2:1 | 26 days |
| Maid / Housekeeping Staff | 882 / 415 | 2:1 | 25 days |
| Waiter / Waitress | 672 / 377 | 2:1 | 27 days |
| Tractor-Trailer Truck Driver | 654 / 364 | 2:1 | 24 days |
| Receptionist | 675 / 329 | 2:1 | 23 days |
| Fast Food / Counter Worker | 821 / 328 | 3:1 | 26 days |
| Sales Delivery Driver | 906 / 302 | 3:1 | 27 days |
| Family / School / General Social Worker | 582 / 278 | 2:1 | 24 days |
| Youth Counselor / Worker | 752 / 278 | 3:1 | 26 days |
| Laborer / Warehouse Worker | 423 / 276 | 2:1 | 20 days |
| Operations Manager / Supervisor | 491 / 262 | 2:1 | 21 days |
| Interpreter / Translator | 309 / 243 | 1:1 | 20 days |
| A state and | Lightgast O1 2025 Data Sat Lightgast is | | Dago 12/20 |

| Business Development / Sales Manager | 437 / 230 | 2:1 | 26 days |
|---|-----------|-----|---------|
| Barista | 424 / 222 | 2:1 | 20 days |
| Restaurant / Food Service Supervisor | 436 / 205 | 2:1 | 29 days |
| Nurse Practitioner | 654 / 194 | 3:1 | 30 days |
| Bookkeeper / Accounting Clerk | 273 / 192 | 1:1 | 25 days |
| Healthcare Administrator | 545 / 192 | 3:1 | 26 days |
| Restaurant / Food Service Manager | 439 / 191 | 2:1 | 23 days |
| Manufacturing Machine Operator | 388 / 188 | 2:1 | 27 days |
| Automotive Service Technician / Mechanic | 483 / 185 | 3:1 | 26 days |
| Dishwasher | 403 / 181 | 2:1 | 26 days |
| Physician | 449 / 176 | 3:1 | 23 days |
| Landscaping / Groundskeeping Worker | 344 / 170 | 2:1 | 23 days |
| Customer Service Manager | 289 / 170 | 2:1 | 24 days |
| Nursing Home / Home Health Administrator | 345 / 170 | 2:1 | 29 days |
| Security Officer | 283 / 167 | 2:1 | 27 days |
| Construction Helper / Worker | 271 / 162 | 2:1 | 17 days |
| Merchandiser | 397 / 157 | 3:1 | 22 days |
| Computer Support Specialist | 249 / 154 | 2:1 | 21 days |
| Project Manager | 235 / 147 | 2:1 | 22 days |
| Tutor | 255 / 146 | 2:1 | 27 days |
| Cook | 306 / 143 | 2:1 | 23 days |
| Maintenance / Service Supervisor | 235 / 131 | 2:1 | 27 days |
| Software Developer / Engineer | 239 / 122 | 2:1 | 27 days |
| Human Resources / Labor Relations Specialist | 228 / 121 | 2:1 | 25 days |
| | | | |

Top Posted Job Titles

| Support Workers 1.870 / 724 3:1 28 days Cleaners 1.123 / 527 2:1 26 days Care Assistants 1.405 / 447 3:1 30 days Team Members 773 / 298 3:1 29 days Sales Assistants 604 / 258 2:1 26 days Health Care Assistants 602 / 236 3:1 28 days Health Care Assistants 622 / 236 3:1 26 days Teaching Assistants 635 / 223 3:1 26 days Delivery Drivers 548 / 185 3:1 26 days Teaching Assistants 635 / 223 3:1 26 days Delivery Drivers 548 / 185 3:1 26 days Team Leads 457 / 174 3:1 26 days Customer Service Advisors 404 / 153 3:1 27 days Cleaning Operatives 280 / 150 2:1 26 days Reciptionists 301 / 135 2:1 26 days Nursery Practitioners 205 / 124 2:1 26 days Receptionists 309 / 133 2:1 26 days | | Total/Unique (Apr 2024 - Mar 2025) | | Posting Intensity | Median Posting Duration |
|---|-----------------------------|------------------------------------|-----|-------------------|----------------------------|
| Care Assistants 1,405 / 447 3:1 30 days Team Members 773 / 298 3:1 29 days Sales Assistants 604 / 258 2:1 26 days Heath Care Assistants 622 / 236 3:1 28 days Kitchen Assistants 501 / 227 2:1 25 days Teaching Assistants 635 / 223 3:1 26 days Delivery Drivers 548 / 185 3:1 26 days Kitchen Porters 395 / 175 2:1 26 days Team Leads 457 / 174 3:1 28 days Kitchen Porters 395 / 175 2:1 26 days Team Leads 457 / 174 3:1 28 days Sustomer Service Advisors 404 / 153 3:1 26 days Customer Service Advisors 404 / 153 3:1 26 days Wait Staff 321 / 142 2:1 25 days Supervisors 242 / 128 2:1 26 days Nursery Practitioners 205 / 124 2:1 26 days Receptionists 307 / 133 2:1 26 days Adminis | Support Workers | 1,870 / 724 | 3:1 | | 28 days |
| Team Members 773 / 298 3:1 29 days Sales Assistants 604 / 258 2:1 26 days Health Care Assistants 501 / 227 2:1 25 days Kitchen Assistants 501 / 227 2:1 26 days Teaching Assistants 501 / 227 2:1 26 days Delivery Drivers 548 / 185 3:1 26 days Kitchen Porters 395 / 175 2:1 26 days Teaching Assistants 637 / 223 3:1 26 days Delivery Drivers 548 / 185 3:1 26 days Tean Leads 457 / 174 3:1 26 days Bar Staff 316 / 154 2:1 26 days Customer Service Advisors 404 / 153 3:1 27 days Cleaning Operatives 280 / 150 2:1 26 days Wait Staff 321 / 142 2:1 26 days Supervisors 242 / 128 2:1 26 days Nursery Practitioners 205 / 124 2:1 26 days Receptionists 307 / 133 2:1 26 days Nursery Pr | Cleaners | 1,123 / 527 | 2:1 | | 26 days |
| Sales Assistants 604 / 258 2:1 26 days Health Care Assistants 622 / 236 3:1 28 days Kitchen Assistants 501 / 227 2:1 25 days Teaching Assistants 635 / 223 3:1 26 days Delivery Drivers 548 / 185 3:1 26 days Kitchen Porters 548 / 185 3:1 26 days Kitchen Porters 395 / 175 2:1 26 days Team Leads 457 / 174 3:1 26 days Bar Staff 316 / 154 2:1 26 days Customer Service Advisors 404 / 153 3:1 27 days Customer Service Advisors 200 / 150 2:1 25 days Wait Staff 301 / 135 2:1 26 days Receptionists 309 / 133 2:1 26 days Supervisors 242 / 128 2:1 26 days Nursery Practitioners 205 / 124 2:1 26 days Supervisors 242 / 128 2:1 26 days Nursery Practitioners 205 / 124 2:1 26 days Inte | Care Assistants | 1,405 / 447 | 3:1 | | 30 days |
| Health Care Assistants 622 / 236 3:1 28 days Kitchen Assistants 501 / 227 2:1 25 days Teaching Assistants 635 / 223 3:1 26 days Dellvery Drivers 548 / 185 3:1 26 days Kitchen Porters 395 / 175 2:1 26 days Kitchen Porters 395 / 175 2:1 26 days Team Leads 457 / 174 3:1 28 days Bar Staff 316 / 154 2:1 32 days Customer Service Advisors 404 / 153 3:1 27 days Cleaning Operatives 280 / 150 2:1 25 days Wait Staff 321 / 142 2:1 26 days Receptionists 309 / 133 2:1 26 days Supervisors 242 / 128 2:1 26 days Nursery Practitioners 205 / 124 2:1 26 days Earty Vears Teachers 291 / 113 1:1 20 days Administrators 187 / 111 2:1 22 days Interpreters 181 / 108 2:1 30 days Baristas <td>Team Members</td> <td>773 / 298</td> <td>3:1</td> <td></td> <td>29 days</td> | Team Members | 773 / 298 | 3:1 | | 29 days |
| Kitchen Assistants 501/227 2:1 25 days Teaching Assistants 635/223 3:1 26 days Delivery Drivers 548/185 3:1 28 days Kitchen Porters 395/175 2:1 26 days Team Leads 3:1 28 days 28 days Bar Staff 316/154 2:1 28 days Customer Service Advisors 404/153 3:1 27 days Cleaning Operatives 280/150 2:1 25 days Wait Staff 311/142 2:1 25 days Retail Assistants 301/135 2:1 25 days Supervisors 224/128 2:1 26 days Nursery Practitioners 205/124 2:1 26 days Bartenders 231/118 2:1 20 days Bartenders 231/118 2:1 22 days Administrators 187/111 2:1 20 days Apprentices 187/111 2:1 20 days Apprentices 187/111 2:1 22 days Apprentices 188/108 2:1 | Sales Assistants | 604 / 258 | 2:1 | | 26 days |
| Teaching Assistants 635 / 223 3 : 1 26 days Delivery Drivers 548 / 185 3 : 1 28 days Kitchen Porters 395 / 175 2 : 1 26 days Team Leads 395 / 175 2 : 1 26 days Team Leads 457 / 174 3 : 1 28 days Bar Staff 316 / 154 2 : 1 32 days Customer Service Advisors 404 / 153 3 : 1 27 days Cleaning Operatives 280 / 150 2 : 1 28 days Wait Staff 321 / 142 2 : 1 28 days Receptionists 301 / 135 2 : 1 2 days Supervisors 242 / 128 2 : 1 2 days Nursery Practitioners 205 / 124 2 : 1 2 days Bartenders 21 / 118 2 : 1 2 days Administrators 187 / 111 2 : 1 2 days Apprentices 188 / 108 2 : 1 3 days Apprentices 188 / 108 2 : 1 3 days Apprentices 188 / 108 2 : 1 3 days Baristas < | Health Care Assistants | 622 / 236 | 3:1 | | 28 days |
| Delivery Drivers 548 / 185 3 : 1 28 days Kitchen Porters 395 / 175 2 : 1 26 days Team Leads 457 / 174 3 : 1 28 days Bar Staff 316 / 154 2 : 1 32 days Customer Service Advisors 404 / 153 3 : 1 27 days Cleaning Operatives 280 / 150 2 : 1 25 days Wait Staff 321 / 142 2 : 1 28 days Recapitonists 301 / 135 2 : 1 26 days Supervisors 280 / 150 2 : 1 26 days Nursery Practitioners 280 / 150 2 : 1 25 days Supervisors 309 / 133 2 : 1 2 days Nursery Practitioners 205 / 124 2 : 1 2 days Ratenders 269 / 124 2 : 1 3 2 days Interpreters 121 / 113 1 : 1 2 0 days Apprentices 188 / 108 2 : 1 3 2 days Apprentices 188 / 108 2 : 1 3 0 days Baristas 236 / 106 2 : 1 3 0 days Baristas <td>Kitchen Assistants</td> <td>501 / 227</td> <td>2:1</td> <td></td> <td>25 days</td> | Kitchen Assistants | 501 / 227 | 2:1 | | 25 days |
| Kitchen Porters 395 / 175 2:1 26 days Team Leads 457 / 174 3:1 28 days Bar Staff 316 / 154 2:1 32 days Customer Service Advisors 404 / 153 3:1 27 days Cleaning Operatives 280 / 150 2:1 25 days Wait Staff 321 / 142 2:1 28 days Receptionists 301 / 135 2:1 26 days Supervisors 242 / 128 2:1 26 days Nursery Practitioners 205 / 124 2:1 26 days Bartenders 231 / 118 2:1 26 days Administrators 187 / 111 2:1 20 days Apprentices 188 / 108 2:1 22 days Apprentices 188 / 108 2:1 30 days Baristas 236 / 106 2:1 30 days Baristas 236 / 106 2:1 30 days Bartenders 231 / 118 2:1 30 days Bartenders 126 / 124 2:1 30 days Baristas 236 / 106 2:1 <t< td=""><td>Teaching Assistants</td><td>635 / 223</td><td>3:1</td><td></td><td>26 days</td></t<> | Teaching Assistants | 635 / 223 | 3:1 | | 26 days |
| Team Leads 457 / 174 3:1 28 days Bar Staff 316 / 154 2:1 32 days Customer Service Advisors 404 / 153 3:1 27 days Cleaning Operatives 280 / 150 2:1 25 days Wait Staff 321 / 142 2:1 28 days Retail Assistants 301 / 135 2:1 26 days Receptionists 309 / 133 2:1 26 days Supervisors 242 / 128 2:1 28 days Nursery Practitioners 205 / 124 2:1 28 days Bartenders 205 / 124 2:1 29 days Bartenders 231 / 118 2:1 29 days Interpreters 269 / 124 2:1 29 days Administrators 131 / 118 2:1 20 days Apprentices 188 / 108 2:1 20 days Baristas 236 / 106 2:1 20 days Apprentices 188 / 108 2:1 20 days Baristas 236 / 106 2:1 19 days Front of House Team Members 215 / 104 | Delivery Drivers | 548 / 185 | 3:1 | | 28 days |
| Bar Staff 316 / 154 2:1 32 days Customer Service Advisors 404 / 153 3:1 27 days Cleaning Operatives 280 / 150 2:1 25 days Wait Staff 321 / 142 2:1 28 days Receptionists 301 / 135 2:1 20 days Receptionists 309 / 133 2:1 25 days Supervisors 242 / 128 2:1 28 days Nursery Practitioners 205 / 124 2:1 28 days Bartenders 269 / 124 2:1 29 days Bartenders 269 / 124 2:1 29 days Bartenders 231 / 118 2:1 20 days Administrators 187 / 111 2:1 20 days Apprentices 188 / 108 2:1 30 days Baristas 236 / 106 2:1 19 days Front of House Team Members 215 / 104 2:1 26 days Personal Care Assistants 203 / 103 2:1 26 days | Kitchen Porters | 395 / 175 | 2:1 | | 26 days |
| Customer Service Advisors 404 / 153 3 : 1 27 days Cleaning Operatives 280 / 150 2 : 1 25 days Wait Staff 321 / 142 2 : 1 28 days Retall Assistants 301 / 135 2 : 1 20 days Receptionists 309 / 133 2 : 1 25 days Supervisors 242 / 128 2 : 1 28 days Nursery Practitioners 205 / 124 2 : 1 28 days Early Years Teachers 269 / 124 2 : 1 31 days Bartenders 231 / 118 2 : 1 32 days Administrators 187 / 111 2 : 1 20 days Apprentices 188 / 108 2 : 1 30 days Baristas 236 / 106 2 : 1 10 days Front of House Team Members 215 / 104 2 : 1 10 days Personal Care Assistants 203 / 103 2 : 1 26 days | Team Leads | 457 / 174 | 3:1 | | 28 days |
| Cleaning Operatives 280 / 150 2:1 25 days Wait Staff 321 / 142 2:1 28 days Retail Assistants 301 / 135 2:1 20 days Receptionists 309 / 133 2:1 25 days Supervisors 242 / 128 2:1 28 days Nursery Practitioners 205 / 124 2:1 28 days Early Years Teachers 269 / 124 2:1 21 days Bartenders 231 / 118 2:1 20 days Interpreters 121 / 113 1:1 20 days Apprentices 188 / 108 2:1 22 days Baristas 236 / 106 2:1 19 days Front of House Team Members 215 / 104 2:1 26 days Personal Care Assistants 203 / 103 2:1 27 days | Bar Staff | 316 / 154 | 2:1 | | 32 days |
| Wait Staff 321 / 142 2:1 28 days Retail Assistants 301 / 135 2:1 20 days Receptionists 309 / 133 2:1 25 days Supervisors 242 / 128 2:1 28 days Nursery Practitioners 205 / 124 2:1 28 days Early Years Teachers 205 / 124 2:1 21 days Bartenders 231 / 118 2:1 20 days Interpreters 121 / 113 1:1 20 days Administrators 187 / 111 2:1 21 days Baristas 236 / 106 2:1 10 days Personal Care Assistants 203 / 103 2:1 20 days | Customer Service Advisors | 404 / 153 | 3:1 | | 27 days |
| Retail Assistants301 / 1352:120 daysReceptionists309 / 1332:125 daysSupervisors242 / 1282:128 daysNursery Practitioners205 / 1242:131 daysEarly Years Teachers269 / 1242:129 daysBartenders231 / 1182:132 daysInterpreters121 / 1131:120 daysAdministrators187 / 1112:122 daysBaristas236 / 1062:119 daysFront of House Team Members215 / 1042:126 daysPersonal Care Assistants203 / 1032:127 days | Cleaning Operatives | 280 / 150 | 2:1 | | 25 days |
| Receptionists309 / 1332:125 daysSupervisors242 / 1282:128 daysNursery Practitioners205 / 1242:131 daysEarly Years Teachers269 / 1242:129 daysBartenders231 / 1182:132 daysInterpreters121 / 1131:120 daysAdministrators187 / 1112:122 daysBaristas236 / 1062:119 daysFront of House Team Members215 / 1042:126 daysPersonal Care Assistants203 / 1032:127 days | Wait Staff | 321 / 142 | 2:1 | | 28 days |
| Supervisors242 / 1282:128 daysNursery Practitioners205 / 1242:131 daysEarly Years Teachers269 / 1242:129 daysBartenders231 / 1182:132 daysInterpreters121 / 1131:120 daysAdministrators187 / 1112:122 daysBaristas236 / 1062:130 daysFront of House Team Members215 / 1042:126 daysPersonal Care Assistants203 / 1032:127 days | Retail Assistants | 301 / 135 | 2:1 | I | 20 days |
| Nursery Practitioners205 / 1242:131 daysEarly Years Teachers269 / 1242:129 daysBartenders231 / 1182:132 daysInterpreters121 / 1131:120 daysAdministrators187 / 1112:122 daysApprentices188 / 1082:130 daysBaristas236 / 1062:119 daysFront of House Team Members215 / 1042:126 daysPersonal Care Assistants203 / 1032:127 days | Receptionists | 309 / 133 | 2:1 | | 25 days |
| Early Years Teachers269 / 1242:129 daysBartenders231 / 1182:132 daysInterpreters121 / 1131:120 daysAdministrators187 / 1112:122 daysApprentices188 / 1082:130 daysBaristas236 / 1062:119 daysFront of House Team Members215 / 1042:126 daysPersonal Care Assistants203 / 1032:127 days | Supervisors | 242 / 128 | 2:1 | | 28 days |
| Bartenders231 / 1182:132 daysInterpreters121 / 1131:120 daysAdministrators187 / 1112:122 daysApprentices188 / 1082:130 daysBaristas236 / 1062:119 daysFront of House Team Members215 / 1042:126 daysPersonal Care Assistants203 / 1032:127 days | Nursery Practitioners | 205 / 124 | 2:1 | | 31 days |
| Interpreters121 / 1131:120 daysAdministrators187 / 1112:122 daysApprentices188 / 1082:130 daysBaristas236 / 1062:119 daysFront of House Team Members215 / 1042:126 daysPersonal Care Assistants203 / 1032:127 days | Early Years Teachers | 269 / 124 | 2:1 | | 29 days |
| Administrators187 / 1112:122 daysApprentices188 / 1082:130 daysBaristas236 / 1062:119 daysFront of House Team Members215 / 1042:126 daysPersonal Care Assistants203 / 1032:127 days | Bartenders | 231 / 118 | 2:1 | | 32 days |
| Apprentices188 / 1082:130 daysBaristas236 / 1062:119 daysFront of House Team Members215 / 1042:126 daysPersonal Care Assistants203 / 1032:127 days | Interpreters | 121 / 113 | 1:1 | | 20 days |
| Baristas236 / 1062 : 119 daysFront of House Team Members215 / 1042 : 126 daysPersonal Care Assistants203 / 1032 : 127 days | Administrators | 187 / 111 | 2:1 | | 22 days |
| Front of House Team Members215 / 1042:126 daysPersonal Care Assistants203 / 1032:127 days | Apprentices | 188 / 108 | 2:1 | | 30 days |
| Personal Care Assistants 203 / 103 2 : 1 27 days | Baristas | 236 / 106 | 2:1 | | 19 days |
| · | Front of House Team Members | 215 / 104 | 2:1 | | 26 days |
| Housekeepers 193 / 102 2 : 1 26 days | Personal Care Assistants | 203 / 103 | 2:1 | | 27 days |
| | Housekeepers | 193 / 102 | 2:1 | | 26 days |

| Chefs | 311 / 100 | 3:1 | 25 days |
|-------------------------------|-----------|-----|---------|
| Catering Assistants | 313 / 99 | 3:1 | 30 days |
| Domestic Cleaners | 154 / 97 | 2:1 | 19 days |
| Store Colleagues | 596 / 92 | 6:1 | 26 days |
| Chefs De Partie | 213 / 89 | 2:1 | 21 days |
| Vehicle Technicians | 221 / 88 | 3:1 | 28 days |
| Registered Nurses | 327 / 87 | 4:1 | 25 days |
| Labourers | 114 / 84 | 1:1 | 21 days |
| Kitchen Team Members | 244 / 82 | 3:1 | 30 days |
| Warehouse Operatives | 114 / 82 | 1:1 | 25 days |
| Cover Supervisors | 183 / 79 | 2:1 | 29 days |
| Domestic Assistants | 207 / 79 | 3:1 | 32 days |
| Security Officers | 118 / 77 | 2:1 | 28 days |
| Food and Beverage Assistants | 159 / 77 | 2:1 | 29 days |
| Sales Advisors | 152 / 76 | 2:1 | 20 days |
| Sales Associates | 213 / 75 | 3:1 | 27 days |
| Mental Health Practitioners | 462 / 71 | 7:1 | 32 days |
| Store Managers | 190 / 71 | 3:1 | 28 days |
| Residential Support Workers | 195 / 70 | 3:1 | 31 days |
| Assistant Managers | 112 / 69 | 2:1 | 22 days |
| Deputy Managers | 142 / 68 | 2:1 | 18 days |
| Customer Service Team Members | 136 / 68 | 2:1 | 19 days |
| | | | |

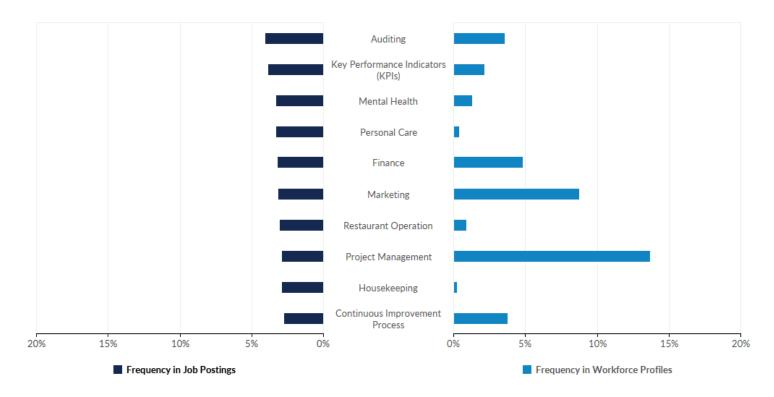
Top Industries

| Industry | - Total/Unique (Apr 2024 Mar 2025) | Posting Intensity | Median Posting Duration |
|--|---------------------------------------|-------------------|-------------------------------|
| Human Health Activities | 9,510 / 2,994 | 3:1 | 25 days |
| Retail Trade, Except of Motor Vehicles and Motorcycles | 5,969 / 2,327 | 3:1 | 23 days |
| Food and Beverage Service Activities | 5,633 / 2,118 | 3:1 | 28 days |
| Residential Care Activities | 3,773 / 1,387 | 3:1 | 24 days |
| Activities of Head Offices; Management Consultancy Activities | 2,273 / 1,218 | 2:1 | 24 days |
| Education | 2,020 / 1,061 | 2:1 | 24 days |
| Financial Service Activities, Except Insurance and Pension Funding | 1,430 / 731 | 2:1 | 23 days |
| Real Estate Activities | 1,267 / 647 | 2:1 | 24 days |
| Accommodation | 1,052 / 643 | 2:1 | 29 days |
| Services to Buildings and Landscape Activities | 1,275 / 617 | 2:1 | 23 days |

The following provides insight into the supply and demand of relevant skills by comparing the frequency of skills present in job postings against skills present in today's workforce. Along with Lightcast's job posting analytics, this comparison leverages Lightcast's dataset of more than 100M online resumés and profiles. All resumés and profiles used in these comparisons have been updated within the last three years.

*The skills associated with workforce profiles represent workers of all education and experience levels.

Top Specialized Skills

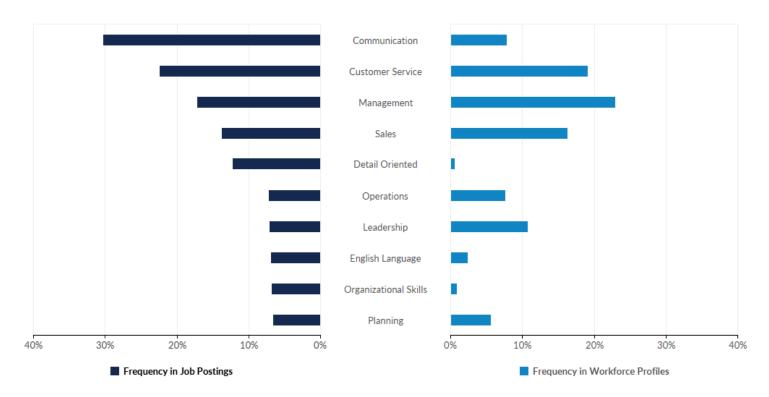


Top Specialized Skills

| | Frequency in Postings | Postings with Skill / Total Postings (Apr 2024 - Mar 2025) | Frequency in Profiles | Profiles with Skill / Total Profiles (2023 - 2025) |
|-----------------------------------|--------------------------|--|--------------------------|---|
| Auditing | 4% | 1,271 / 31,140 | 4% | 3,496 / 97,831 |
| Key Performance Indicators (KPIs) | 4% | 1,214 / 31,140 | 2% | 2,100 / 97,831 |
| Mental Health | 3% | 1,041 / 31,140 | 1% | 1,260 / 97,831 |
| Personal Care | 3% | 1,036 / 31,140 | 0% | 391 / 97,831 |
| Finance | 3% | 998 / 31,140 | 5% | 4,749 / 97,831 |
| Marketing | 3% | 985 / 31,140 | 9% | 8,565 / 97,831 |
| Restaurant Operation | 3% | 956 / 31,140 | 1% | 887 / 97,831 |
| Project Management | 3% | 914 / 31,140 | 14% | 13,396 / 97,831 |

| Housekeeping | 3% | 910 / 31,140 | 0% | 270 / 97,831 |
|--------------------------------|----|--------------|----|----------------|
| Continuous Improvement Process | 3% | 868 / 31,140 | 4% | 3,711 / 97,831 |

Top Common Skills



Top Common Skills

| | Frequency in Postings | Postings with Skill / Total Postings (Apr 2024 - Mar 2025) | Frequency in Profiles | Profiles with Skill / Total Profiles (2023 - 2025) |
|-----------------------|--------------------------|--|--------------------------|---|
| Communication | 30% | 9,445 / 31,140 | 8% | 7,686 / 97,831 |
| Customer Service | 23% | 7,008 / 31,140 | 19% | 18,746 / 97,831 |
| Management | 17% | 5,356 / 31,140 | 23% | 22,466 / 97,831 |
| Sales | 14% | 4,312 / 31,140 | 16% | 15,971 / 97,831 |
| Detail Oriented | 12% | 3,824 / 31,140 | 1% | 600 / 97,831 |
| Operations | 7% | 2,269 / 31,140 | 8% | 7,453 / 97,831 |
| Leadership | 7% | 2,240 / 31,140 | 11% | 10,512 / 97,831 |
| English Language | 7% | 2,155 / 31,140 | 2% | 2,386 / 97,831 |
| Organizational Skills | 7% | 2,134 / 31,140 | 1% | 841 / 97,831 |
| Planning | 7% | 2,079 / 31,140 | 6% | 5,508 / 97,831 |

Appendix A

Top Posting Sources

| Website | Postings on Website (Apr 2024 - Mar 2025) |
|-----------------------------------|---|
| indeed.com | 16,868 |
| dwp.gov.uk | 4,887 |
| jobrapido.com | 3,748 |
| reed.co.uk | 1,791 |
| jobs.nhs.uk | 1,290 |
| jobs24.co.uk | 1,062 |
| fish4.co.uk | 915 |
| leisurejobs.com | 822 |
| cv-library.co.uk | 741 |
| gumtree.com | 710 |
| starjobsearch.co.uk | 548 |
| myworkdayjobs.com | 538 |
| jobs4network.co.uk | 525 |
| healthjobsuk.com | 426 |
| searchukjobs.com | 366 |
| cheshirewestandchester.gov.uk | 349 |
| energyjobline.com | 344 |
| dejobs.org | 320 |
| carehome.co.uk | 319 |
| engineeringjobs.co.uk | 279 |
| e4s.co.uk | 241 |
| findapprenticeship.service.gov.uk | 194 |
| britishjobs.co.uk | 154 |
| tes.com | 152 |
| jobserve.com | 151 |
| | |

Appendix B

Sample Postings

SEN Teaching Assistants - Educate Group in Chester, Cheshire West and Chester (...

| SEN Teaching Assistant | | |
|---|--|--|
| Link to Live Job Posting: uk.indeed.com | | |
| Location: Chester, Cheshire West and Chester Company: Educate Group | | |
| Job Title: SEN Teaching Assistants | | |
| SEN Teaching Assistant Educate Group Chester CH2 1 | | |
| HD Job Description Position: | | |

SEN TA Pay:

85.98 - 95 per day Are you an experienced TA with knowledge of SEN Immediate Start Available We are seeking a motivated and enthusiastic teaching assistant with knowledge of SEN. We are looking for SEN Teaching Assistants to join our team to help support Primary Schools in the Cheshire area. If you're keen to use your skills in an educational setting, this role offers the opportunity to support students while building meaningful relationships, encouraging engagement, and making a positive impact on their learning journey.

What We're Looking For:

An experienced TA. Knowledge of SEN. Someone who is passionate about education and building connections with students. A candidate eager to make a difference in students' learning experiences.

What You'll Do:

Engage and support students, helping them succeed academically and socially. Establish positive relationships with both students and staff. Provide consistent support at the same school, eliminating the uncertainty of different assignments. Potential for a full-time contract with the school in the future.

Benefits of Joining Educate Group:

Led by a team of experienced educators with over 85+ years of combined expertise. We provide employment, free coaching, training, and support to all staff members. Gain valuable classroom experience in reputable schools across the region. Opportunity to apply for Initial Teacher Training with Educate ITT and their partner schools. Possibility of a permanent position if one becomes available.

Requirements:

Enhanced DBS on the Update Service (if you don't have one, we can help you apply for a new one through Educate). If you're interested in learning more about this opportunity with Educate Group, please get in touch today 01978 281881.

Job Types:

Full-time, Part-time, Temporary, Temp to perm

Pay:

85.98-95.24 per day

Schedule

Day shift Monday to Friday No weekends

Licence/Certification:

Driving Licence (preferred)

Work Location:

In person

Reference ID:

SENKB Expected start date: 22/04/2025

Child Welfare Managers – Unclassified in Chester, Cheshire West and Chester (Mar...

Welfare Assistant

Link to Live Job Posting: uk.indeed.com

Location: Chester, Cheshire West and Chester

Company: Unclassified

Job Title: Child Welfare Managers

Welfare Assistant Dorin Park Special School Chester Welfare Assistant Dorin Park School, Upton, Chester Grade 3, SCP 2 - 4, (Hourly Rate 12.60-12.65, pending review) 5 days per week, 30 hours per week (9.10 am - 3.40 pm) Permanent Contract, Term time only We are a successful and caring Special School looking for the right person to provide welfare assistance to our lovely students, ages 4 to 19. This will include help with toileting for a range of needs and working with students who are developing continence as they progress in their personal independence skills. We value experience but full training will be given to applicants with the right attitude and can-do approach who want to move into this line of work with a fantastic group of students who are incredibly rewarding to work with.

Other responsibilities include:

Prepare and administer minor medications Assist students with daily, personal tasks Be aware of students physical, social, emotional and medical care needs We can offer: Training in e.g. supporting children with Special Educational Needs and Disabilities (SEND), first aid, administering medication, manual handling etc. A supportive wellbeing policy An experienced and skilled team and supportive supervision process The opportunity to make a positive contribution to the lives of students with SEND The job is subject to professional reference checks and an enhanced DBS check. If you wish to apply for this role, PLEASE EMAIL - vacancy@dorinpark.cheshire.sch.uk for an application form

Closing Date :

9am, 14th April 2025 Interview date: 24th April 2025

Job Type:

Part-time Pay:

12.60-12.65 per hour Expected hours: 30 per week

Benefits:

Company pension

Schedule:

Day shift Monday to Friday No weekends Work authorisation: United Kingdom (required)

Work Location:

In person Application deadline: 14/04/2025

Reference ID:

DP/CCApr25

Care Assistants – Unclassified in Winsford, Cheshire West and Chester (Mar 2025 -...

Care Assistant

Link to Live Job Posting: uk.indeed.com

Location: Winsford, Cheshire West and Chester

Company: Unclassified

Job Title: Care Assistants

Care Assistant 3.4 3.4 out of 5 stars Winsford CW7 About us Homecarers was established in April 1994 in Liverpool with an aim to provide service users with the choice to remain in their own homes for as long as possible, promoting independence and healthy lifestyle choices. We are innovative and work collaboratively with other services and digital providers to promote and share good practice pioneers in supporting innovation and are a testbed for digital solutions in social care. Homecarers prides itself on being one of the UK's leading care companies, providing quality homecare across Liverpool, Cheshire East and Cheshire West. We provide personal care to over 400 service-users, helping them to live independently and stay in the comfort of their own homes as long as possible as well as managing four Extra Care housing schemes. Homecarers are passionate about helping those who need care and support to live better lives. We want to make a real difference to our service-users and their families, treating every care experience as though we were looking after one of our own family and ensuring that we provide a high level of continuity of care' to our service users with the same teams, where possible, visiting service-users on a regular basis. About the Role Why work for Homecarers? Imagine a job where you spend every day making a meaningful difference to people's lives and go home feeling proud of everything you have achieved. Homecarers is a recognised care provider rated GOOD overall by CQC (Care Quality Commission) We are looking for people who have a kind, friendly caring nature, who may want a change of career and flexible shifts. You don't need qualifications or experience; we offer a thorough 4-day induction programme to prepare you in your new exciting role. Job Opportunity What to expect You will be visiting clients in their own home in the Winsford and Northwich area. You will be meeting several clients each day, so you need to be a great communicator and even better listener, as our clients love to tell great stories. You will be providing personal care and assisting with personal hygiene and dressing to get them ready for the day ahead. We don't need you to be a Michelin Starred chef, however basic cooking skills, such as boiling an egg, making sandwiches and using the microwave is essential. Our clients have a range of ailments that they need support with, so our Support Workers need to be patient and have compassion. We have a variety of shifts available, including morning shifts, full days and afternoons. We also have evening shifts 6.30pm

- 11.15pm which attract an enhanced pay rate. If you let us know your availability, we'll see what we can do. Please note you have to be 18 years of age or above to apply for this role. We provide support to our clients 7 days a week, so alternate weekend working is something we require. Company Benefits Early pay
- early withdrawal payment scheme Blue Light Card Discount Guaranteed contract based on individual availability. Competitive salary Enhanced pay rate for evening shifts 300 refer a friend scheme
- with 100 also being paid to the new staff member after successful completion of probation period.

An attractive care bonus payment Paid Induction programme Company uniform and mobile phone Access to the Company pool cars Enhanced DBS check (T & C's apply) Free counselling support and advice service 24/7 High Street discounts Excellent business mileage 45p (drivers only) Opportunities for ongoing development and career progression Personal pension scheme. Essential Skills Please note whilst Homecarers welcomes applications from eligible applicants it is with regret that we do not have the facility to sponsor overseas staff If you are passionate about care and seeking to work with a forward thinking, leading care Company, then we look forward to hearing from you! Click on the Apply Now button and one of our team can call you for an informal chat about the roles and answer any questions you may have. Please note all offers of employment are subject to the satisfactory completion of a DBS check and references. Referenced ID

• 10798 DEI Statement Homecarers are committed to the principles of equality and diversity in all services and employment practices. The Company recruits, trains and develops employees based on their ability and the requirements of their job role. Starcare believes that valuing and managing diversity is about recognising and appreciating individual needs and differences and treating everyone with dignity and respect.

| Care Assistant Drivers | |
|---|-----------------------|
| Link to Live Job Posting: uk.indeed.com | |
| Location: Winsford, Cheshire West and Chester | Company: Unclassified |
| Job Title: Driver Assistants | |
| | |

Care Assistant Drivers 3.4 3.4 out of 5 stars Winsford CW7 About us Homecarers was established in April 1994 in Liverpool with an aim to provide service users with the choice to remain in their own homes for as long as possible, promoting independence and healthy lifestyle choices. We are innovative and work collaboratively with other services and digital providers to promote and share good practice pioneers in supporting innovation and are a testbed for digital solutions in social care. Homecarers prides itself on being one of the UK's leading care companies, providing quality homecare across Liverpool, Cheshire East and Cheshire West. We provide personal care to over 400 serviceusers, helping them to live independently and stay in the comfort of their own homes as long as possible as well as managing four Extra Care housing schemes. Homecarers are passionate about helping those who need care and support to live better lives. We want to make a real difference to our service-users and their families, treating every care experience as though we were looking after one of our own family and ensuring that we provide a high level of continuity of care' to our service users with the same teams, where possible, visiting service-users on a regular basis. About the Role Why work for Homecarers? Would you like to be part of an amazing team working for a leading care provider in the Cheshire area? We are a recognised care provider rated GOOD overall by CQC (Care Quality Commission) We are looking for people who have a kind, friendly caring nature, who may want a change of career and flexible shifts. You don't need qualifications or experience; we offer a thorough 4-day induction programme to prepare you in your new exciting role. Job Opportunity What to expect You will be visiting clients in their own home in the Winsford and Northwich area, so you will need to be a driver with your own car. As a driver you will also receive a pay enhancement to help with those additional costs. You will be meeting several clients each day, so you need to be a great communicator and even better listener, as our clients love to tell great stories. You will be providing personal care and assisting with personal hygiene and dressing to get them ready for the day ahead. We don't need you to be a Michelin Starred chef, however basic cooking skills, such as boiling an egg, making sandwiches and using the microwave is essential. Our clients have a range of ailments that they need support with, so our Support Workers need to be patient and have compassion. We have a variety of shifts available, including morning shifts, full days and afternoons. We also have evening shifts 6.30pm - 11.15pm which attract an enhanced pay rate. If you let us know your availability, we'll see what we can do. Please note you have to be 18 years of age or above to apply for this role. We provide support to our clients 7 days a week, so alternate weekend working is something we require. Referenced

ID-10798

Company Benefits Early pay - early withdrawal payment scheme Blue Light Card Discount Guaranteed contract based on individual availability. Competitive salary Enhanced pay rate for evening shifts 300 refer a friend scheme- with 100 also being paid to the new staff member after successful completion of probation period. An attractive care bonus payment Paid Induction programme Company uniform and mobile phone Access to the Company pool cars Enhanced DBS check (T & C's apply) Free counselling support and advice service 24/7 High Street discounts Excellent business mileage 45p (drivers only) Opportunities for ongoing development and career progression Personal pension scheme. Essential Skills Please note whilst Homecarers welcomes applications from eligible applicants it is with regret that we do not have the facility to sponsor overseas staff If you are passionate about care and seeking to work with a forward thinking, leading care Company, then we look forward to hearing from you! Click on the Apply Now button and one of our team can call you for an informal chat about the roles and answer any questions you may have. Please note all offers of employment are subject to the satisfactory completion of a DBS check and references. DEI Statement Homecarers are committed to the principles of equality and diversity in all services and employment practices. The Company recruits, trains and develops employees based on their ability and the requirements of their job role. Starcare believes that valuing and managing diversity is about recognising and appreciating individual needs and differences and treating everyone with dignity and respect.

Barbacks - Hickorys Smokehouse in Chester, Cheshire West and Chester (Mar 202...

Bar-Back

Link to Live Job Posting: Posting is no longer active

Job Title: Barbacks

Bar-Back 3.3 3.3 out of 5 stars Chester CH1 1AG Start an exciting new chapter in your hospitality career at Hickory's Smokehouse! Join us as a Bartender and we can offer you a package of up to 14.44 per hour including Tip Jar! As a barback, you set the stage for the bar. Restocking the bar, ensuring glasses are clean and place back correctly, as well as being the right-hand man for the Bartender. Drinks don't take a back seat here at Hickory's. They are the bold, daring side-kick to our full-bodied BBQ classics. They demand attention and pack a real punch. Our bars are the heart of our restaurants & the hub for neighbours. So, if you love guests, ooze personality & you're eager to develop your art, you would definitely fit in with us. We can offer you real progression opportunities and a company culture that really cares and embraces work life balance. You'll be rewarded with competitive pay & a host of benefits on offer. You work hard for us, and we will invest in you. Big time.

Thank Yous & Benefits:

A package of up to 14.44 per hour including Tip Jar

- that's up to 3.00 per hour in tips! Excellent training & progression opportunities
- through our award-winning Hickory's Training Academy. Qualification opportunities as you working (up to A-Level & Degree level equivalent). Birthday reward meal on us for you & your friends
- every year. Free smokin' BBQ on shift
- team food & drinks menu. Christmas Day off work
- every year. Moments that matter
- Paid occasions days off (Wedding day, kid's first day at school, moving into first home & more). Team Player card
- 25% discount for you & 5 friends in all Hickory's (rising to 50% for loyal service). Wellbeing support & 24-hour access to our wellness programme. Our pledge to a work-life balance
- monitoring & managing through our Red Zone. A packed team social & engagement calendar & annual team party. A chance to give a bit back' with fundraising activities for Cash For Kids. Up to 500 for you
- through the refer a friend scheme. Up for the challenge? Click apply' now
- we can promise it will be one heck of a ride!

Appendix C - Data Sources and Calculations

Lightcast Job Postings

Job postings are collected from various sources and processed/enriched to provide information such as standardized company name, occupation, skills, and geography.