Report Builder

Lightcast Q2 2022 Data Set

March 2023

Parameters

Select Timeframe: Mar 2021 - Feb 2023

:

Description	Description
Summary	Occupations
Advertised Salary	Job Titles
Advertised Wage Trend	Industries
Regions	Posting Sources
Skills	Skill Subcategories
Certifications	Trends
Companies	Timeseries

City:

Description

Middlewich, Cheshire East

Minimum Experience Required: Any

Education Level: Any

Keyword Search:

Posting Type: Active Postings

Job Postings Summary

2,740
Unique Postings
6,362 Total Postings

2:1
Posting Intensity
Regional Average: 2:1

32 days

Median Posting Duration

Regional Average: 32 days

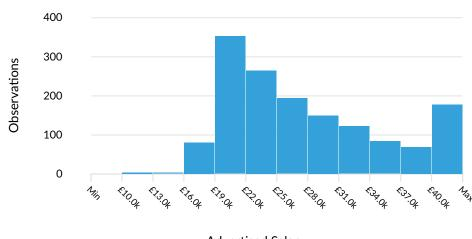
There were 6,362 total job postings for your selection from March 2021 to February 2023, of which 2,740 were unique. These numbers give us a Posting Intensity of 2-to-1, meaning that for every 2 postings there is 1 unique job posting.

This is close to the Posting Intensity for all other occupations and companies in the region (2-to-1), indicating that they are putting average effort toward hiring for this position.

Advertised Salary

There are 1,492 advertised salary observations (54% of the 2,740 matching postings).

£25.3k
Median Advertised Salary

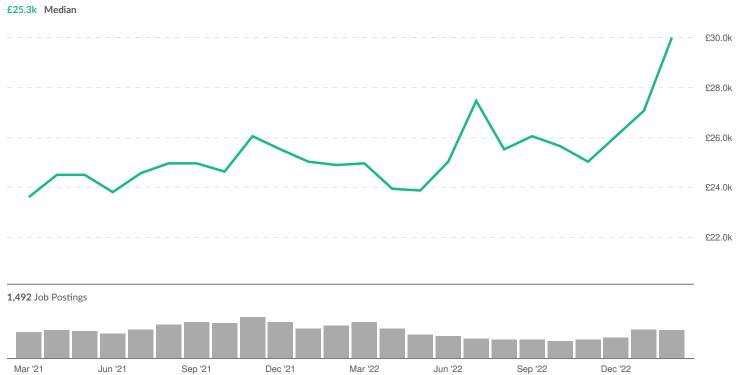


Advertised Salary

Advertised Wage Trend







Top Cities Posting

City	Total/Unique (Mar 2021 - Feb 2023)	Posting Intensity	Median Posting Duration
Middlewich, Cheshire East	6,362 / 2,740	2:1	32 days

Top Local Authorities Posting

Local Authority	Total/Unique (Mar 2021 - Feb 2023)	Posting Intensity	Median Posting Duration
Cheshire East	6,362 / 2,740	2:1	32 days

Top County/Unitary Authorities Posting

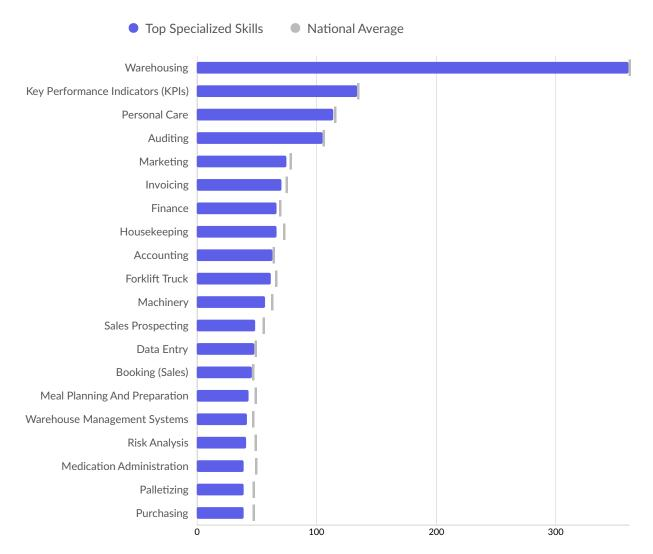
County/Unitary Authority	Total/Unique (Mar 2021 - Feb 2023)	Posting Intensity	Median Posting Duration
Cheshire East	6,362 / 2,740	2:1	32 days

Top Gov't Office Regions Posting

Gov't Office Region	Total/Unique (Mar 2021 - Feb 2023) Posting Intensity		Median Posting Duration
North West	6,362 / 2,740	2:1	32 days

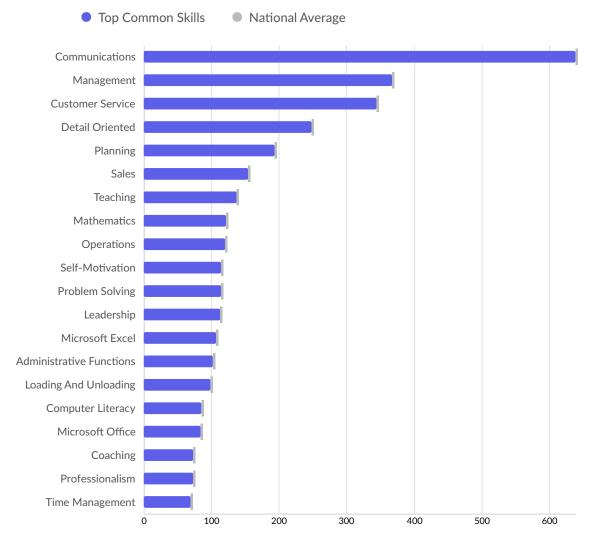
Top Countries Posting

Country	Total/Unique (Mar 2021 - Feb 2023) Posting Intensity		Median Posting Duration
England	6,362 / 2,740	2:1	32 days



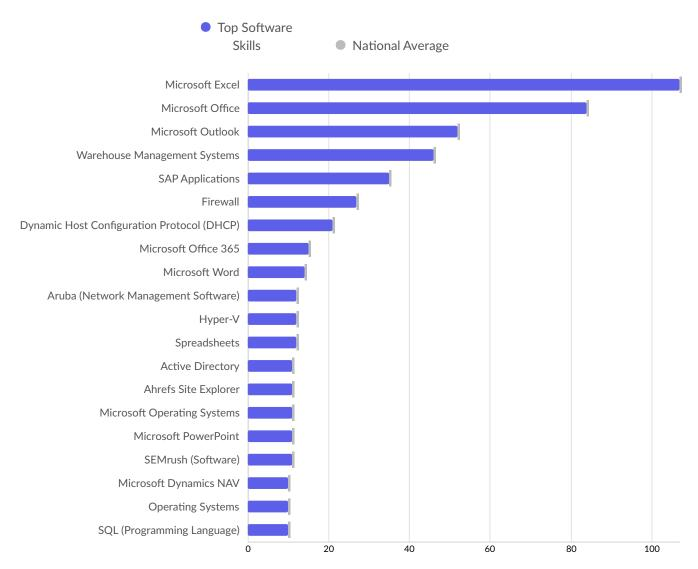
Top Specialized Skills	Unique Postings	National Average
Warehousing	361	361
Key Performance Indicators (KPIs)	134	134
Personal Care	114	115
Auditing	105	105
Marketing	75	78
Invoicing	71	74
Finance	67	69
Housekeeping	67	72
Accounting	63	63
Forklift Truck	62	65
Machinery	57	62
Sales Prospecting	49	55
Data Entry	48	48

Booking (Sales)	46	46
Meal Planning And Preparation	43	48
Warehouse Management Systems	42	46
Risk Analysis	41	48
Medication Administration	39	49
Palletizing	39	47
Purchasing	39	47



Top Common Skills	Unique Postings	National Average
Communications	639	639
Management	367	367
Customer Service	344	344
Detail Oriented	248	248
Planning	193	193
Sales	154	154
Teaching	137	137
Mathematics	122	122
Operations	121	121
Self-Motivation	115	115
Problem Solving	114	114
Leadership	113	113
Microsoft Excel	107	107

102	102
98	98
85	85
84	84
73	73
73	73
69	69
	98 85 84 73 73



Top Software Skills	Unique Postings	National Average
Microsoft Excel	107	107
Microsoft Office	84	84
Microsoft Outlook	52	52
Warehouse Management Systems	46	46
SAP Applications	35	35
Firewall	27	27
Dynamic Host Configuration Protocol (DHCP)	21	21
Microsoft Office 365	15	15
Microsoft Word	14	14
Aruba (Network Management Software)	12	12
Hyper-V	12	12
Spreadsheets	12	12

Active Directory	11	11
Ahrefs Site Explorer	11	11
Microsoft Operating Systems	11	11
Microsoft PowerPoint	11	11
SEMrush (Software)	11	11
Microsoft Dynamics NAV	10	10
Operating Systems	10	10
SQL (Programming Language)	10	10

Top Certifications

Postings with Certification Associate Project Management 2 9 **Association Of Chartered Certified Accountants** Certificate In English Language Teaching To Adults (CELTA) 1 Certified International Property Specialist 4 Certified Internet Webmaster 1 Certified Patient Care Technician (CPCT) Chartered Institute For The Management Of Sport And Physical Activity (CIMSPA) 2 9 Chartered Institute Of Management Accountants (CIMA) Chartered Institute Of Personnel And Development (CIPD) Certified 3 CIPD Level 5 9 CompTIA A+ 2 CompTIA Certification 1 CompTIA Cloud+ CompTIA IT Fundamentals (ITF+) 1 CompTIA Linux+ 1 2 CompTIA Network+ CompTIA Security+ 1 CompTIA Server+ 1 CSCS Card 46 First Aid Certification Forklift Certification 2 Functional Skills Qualification 54 Microsoft Certified Professional 23 Microsoft Certified Systems Administrator (MCSA) 4 Microsoft Certified Technology Associate National Examination Board In Occupational Safety And Health (NEBOSH) Certified 3 **NEBOSH Certificate** 3 **NEBOSH Diploma** 1

Oracle Certified Associate (OCA)	1
Personal Trainer Certification	4
Post Graduate Certificate In Education (PGCE)	13
PRINCE2 (PRojects IN Controlled Environments 2)	2
Registered Diagnostic Cardiac Sonographer (RDCS)	3
Registered Nurse (RN)	48
Registered Vascular Technologist (RVT)	1
Teaching Certificate	1
Valid Driver's License	18

Top Companies Posting

Company	Total/Unique (Mar 2021 - Feb 2023)	Posting Intensity	Median Posting Duration
Adecco	149 / 71	2:1	30 days
Cheshire East Council	103 / 65	2:1	31 days
Wincanton	182 / 55	3:1	31 days
Bupa	171 / 53	3:1	32 days
Perfect Placement Uk	103 / 49	2:1	36 days
Cera Care	275 / 48	6:1	20 days
NHS	276 / 47	6:1	26 days
Reed	97 / 47	2:1	37 days
Ansa Environmental Services Limited	50 / 34	1:1	31 days
Essential Employment	62 / 32	2:1	33 days
Simply Education	68 / 32	2:1	21 days
B&M Retail	56 / 28	2:1	34 days
Total People	103 / 28	4:1	32 days
Hays	46 / 25	2:1	26 days
David Lloyd	41 / 22	2:1	54 days
Barclays	87 / 21	4:1	18 days
Scottish Power Limited	37 / 21	2:1	18 days
Best Connection Group	32 / 20	2:1	32 days
Aspirations Care Limited	81 / 19	4:1	36 days
Morrisons	45 / 19	2:1	16 days
Chiquito	45 / 18	3:1	59 days
Gxo Logistics	31 / 18	2:1	16 days
Middlewich High School	19 / 17	1:1	50 days
Randstad	17 / 17	1:1	29 days
Appoint Group	77 / 15	5:1	37 days
XPO Logistics	32 / 15	2:1	28 days
Lightaget	Lighteast O2 2022 Data Set Highteast io		Page 14/27

Bennett & Game Recruitment Limited	35 / 14	3:1	38 days
FIS	21 / 14	2:1	31 days
Amazon	95 / 13	7:1	n/a
Morson International	20 / 13	2:1	26 days
Senitor Associates	25 / 13	2:1	36 days
Thomas Hardie Commercials Ltd	34 / 13	3:1	27 days
Frankie And Benny's	50 / 12	4:1	n/a
Albion Health	44 / 11	4:1	25 days
CastleView Group	16 / 11	1:1	35 days
Cordant People	32 / 11	3:1	37 days
Direct Line Insurance PLC	12 / 11	1:1	60 days
Resource Matters Limited	12 / 11	1:1	38 days
Service Care Solutions	29 / 11	3:1	47 days
Abbey Logistics Group	18 / 10	2:1	33 days
Absolute Solutions Group	12 / 10	1:1	42 days
Archangel Enterprises	17 / 10	2:1	16 days
Fridays	21 / 10	2:1	46 days
Gibson Hollyhomes Limited	27 / 10	3:1	47 days
Heeney Civils Limited	11 / 10	1:1	24 days
Jark	41 / 10	4:1	28 days
Tesco	33 / 10	3:1	4 days
Travelodge	25 / 10	3:1	16 days
Auto Skills Uk Logistics LTD	15 / 9	2:1	37 days
Barker Ross	12 / 9	1:1	30 days

Top Posted Occupations

Occupation	Total/Unique (Mar 2021 - Feb 2023)	Posting Intensity	Median Posting Duration
Labourer / Material Handler	349 / 156	2:1	36 days
Office / Administrative Assistant	172 / 101	2:1	31 days
Care assistant	346 / 96	4:1	27 days
Caregiver / Personal Care Aide	266 / 91	3:1	36 days
Warehouse / Inventory Associate	453 / 88	5:1	34 days
Automotive Service Technician / Mechanic	201 / 81	2:1	33 days
Customer Service Representative	237 / 79	3:1	17 days
Registered General Nurse (RGN)	381 / 77	5:1	35 days
Delivery Driver	176 / 66	3:1	41 days
Production Worker	114 / 62	2:1	32 days
Teaching Assistant	100 / 53	2:1	36 days
HGV / LGV Class 1 Driver	115 / 50	2:1	33 days
Chef	89 / 47	2:1	33 days
Security Officer	62 / 43	1:1	32 days
General cleaner	58 / 41	1:1	23 days
Bookkeeper / Accounting Clerk	55 / 41	1:1	20 days
Computer Support Specialist	79 / 37	2:1	38 days
Family / School / General Social Worker	61 / 36	2:1	38 days
Project Manager	59 / 34	2:1	26 days
Transportation Planner / Analyst	55 / 33	2:1	33 days
Auto Body Technician	59 / 32	2:1	37 days
Sales Representative	48 / 29	2:1	16 days
Coach	89 / 28	3:1	30 days
Nursing Assistant / Healthcare Assistant	67 / 28	2:1	27 days
Food Service Team Member	46 / 28	2:1	36 days
Maintenance Technician	72 / 26	3:1	29 days

Account Manager / Representative	58 / 23	3:1	38 days
HGV / LGV Class 2 Driver	41 / 23	2:1	48 days
Healthcare Manager	32 / 21	2:1	30 days
Receptionist	37 / 21	2:1	22 days
Construction Helper / Worker	28 / 21	1:1	28 days
Operations Manager	40 / 18	2:1	42 days
Financial Manager	32 / 18	2:1	33 days
Network / Systems Administrator	26 / 17	2:1	20 days
Assistant Care Worker	60 / 16	4:1	26 days
Safety Manager	36 / 16	2:1	27 days
Landscaping / Groundskeeping Worker	22 / 16	1:1	33 days
Software Developer / Engineer	22 / 15	1:1	16 days
Chemist	27 / 15	2:1	21 days
Tutor	22 / 15	1:1	24 days
Forklift / Pallet Jack Operator	19 / 15	1:1	34 days
Marketing Manager	28 / 14	2:1	31 days
Procurement Manager	25 / 14	2:1	11 days
Human Resources / Labour Relations Specialist	25 / 14	2:1	23 days
Restaurant / Food Service Supervisor	130 / 14	9:1	19 days
Painter	18 / 14	1:1	25 days
Accountant	34 / 13	3:1	35 days
Preschool / Childcare Teacher	34 / 13	3:1	22 days
Nursery nurses, assistants and playworkers	26 / 13	2:1	21 days
Primary School Teacher	31 / 13	2:1	35 days

Top Posted Job Titles

Job Title	Total/Unique (Mar 2021 - Feb 2023)	Posting Intensity	Median Posting Duration
Warehouse Operatives	498 / 105	5:1	36 days
Care Assistants	220 / 63	3:1	22 days
Support Workers	112 / 47	2:1	36 days
Forklift Drivers	108 / 40	3:1	34 days
Labourers	61 / 35	2:1	36 days
Production Operatives	61 / 32	2:1	35 days
Administrators	47 / 30	2:1	29 days
Panel Beaters	48 / 28	2:1	37 days
Transport Planners	44 / 27	2:1	38 days
HGV Technicians	61 / 25	2:1	30 days
Warehouse Administrators	38 / 25	2:1	39 days
HGV Class 1 Drivers	31 / 23	1:1	36 days
Health Care Assistants	58 / 23	3:1	27 days
Registered Nurses	65 / 22	3:1	32 days
Customer Assistants	48 / 21	2:1	17 days
Cleaners	32 / 19	2:1	15 days
Vehicle Technicians	37 / 19	2:1	33 days
Class 1 Drivers	65 / 18	4:1	25 days
Purchase Ledger Clerks	26 / 17	2:1	30 days
Apprentices	20 / 16	1:1	26 days
Chefs	41 / 15	3:1	20 days
HGV Mechanics	33 / 15	2:1	30 days
Global Vehicle Technicians	42 / 14	3:1	34 days
Learning Coaches	52 / 14	4:1	25 days
Middleware Analysts	19 / 14	1:1	28 days
MET Technicians	31 / 13	2:1	37 days

Refuse Collectors	23 / 13	2:1	24 days
Teaching Assistants	25 / 13	2:1	35 days
Residential Support Workers	47 / 12	4:1	46 days
Social Workers	21 / 12	2:1	38 days
Systems Administrators	21 / 12	2:1	28 days
Administrative Assistants	27 / 11	2:1	26 days
Catering Assistants	25 / 11	2:1	36 days
HGV Drivers	27 / 11	2:1	60 days
Human Resources Advisors	17 / 11	2:1	23 days
Nursery Nurses	22 / 11	2:1	16 days
Retail Security Officers	16 / 11	1:1	32 days
Security Officers	17 / 11	2:1	22 days
Deputy Managers	14 / 10	1:1	19 days
Family Support Workers	20 / 10	2:1	56 days
IT Support Technicians	19 / 10	2:1	42 days
Learning Support Assistants	12 / 10	1:1	21 days
Middleware Engineers	26 / 10	3:1	30 days
Primary Teachers	23 / 10	2:1	34 days
SEN Teaching Assistants	30 / 10	3:1	46 days
Business Support Administrators	11 / 9	1:1	38 days
CSCS Labourers	10 / 9	1:1	13 days
Class 2 Drivers	18 / 9	2:1	48 days
Customer Service Advisors	12 / 9	1:1	40 days
Groundworkers	15 / 9	2:1	31 days

Top Industries

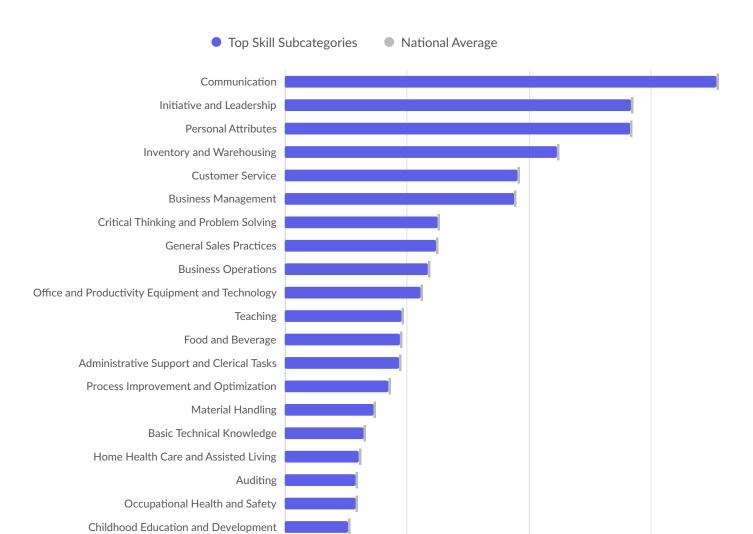
	Total/Unique (Mar 2021 - Feb 2023)	Posting Intensity	Median Posting Duration
Employment Activities	1,635 / 763	2:1	34 days
Human Health Activities	665 / 132	5:1	29 days
Retail Trade, Except of Motor Vehicles and Motorcycles	217 / 105	2:1	28 days
Warehousing and Support Activities for Transportation	337 / 101	3:1	32 days
Food and Beverage Service Activities	163 / 72	2:1	38 days
Activities of Head Offices; Management Consultancy Activities	109 / 69	2:1	28 days
Public Administration and Defence; Compulsory Social Security	108 / 69	2:1	36 days
Insurance, Reinsurance and Pension Funding, Except Compulsory Social Security	185 / 65	3:1	39 days
Education	140 / 50	3:1	34 days
Office Administrative, Office Support and Other Business Support Activities	75 / 45	2:1	25 days
Wholesale Trade, Except of Motor Vehicles and Motorcycles	78 / 38	2:1	50 days
Waste Collection, Treatment and Disposal Activities; Materials Recovery	51 / 35	1:1	34 days
Residential Care Activities	54 / 33	2:1	31 days
Financial Service Activities, Except Insurance and Pension Funding	101 / 32	3:1	17 days
Land Transport and Transport Via Pipelines	58 / 31	2:1	33 days
Sports Activities and Amusement and Recreation Activities	58 / 30	2:1	41 days
Wholesale and Retail Trade and Repair of Motor Vehicles and Motorcycles	46 / 22	2:1	33 days
Accommodation	38 / 22	2:1	34 days
Security and Investigation Activities	30 / 22	1:1	34 days
Construction of Buildings	20 / 15	1:1	34 days
Civil Engineering	15 / 14	1:1	24 days
Other Personal Service Activities	28 / 14	2:1	32 days
Social Work Activities Without Accommodation	21 / 13	2:1	24 days
Services to Buildings and Landscape Activities	19 / 11	2:1	35 days
Computer Programming, Consultancy and Related Activities	10 / 10	1:1	19 days
Architectural and Engineering Activities; Technical Testing and Analysis	85 / 10	9:1	34 days
Real Estate Activities	13 / 8	2:1	17 days
Manufacture of Chemicals and Chemical Products	23 / 7	3:1	8 days

Manufacture of Machinery and Equipment n.e.c.	8 / 7	1:1	22 days
Other Manufacturing	13 / 7	2:1	31 days
Specialised Construction Activities	13 / 7	2:1	21 days
Manufacture of Food Products	8 / 5	2:1	22 days
Telecommunications	5 / 5	1:1	19 days
Publishing Activities	6 / 4	2:1	18 days
Gambling and Betting Activities	36 / 4	9:1	32 days
Manufacture of Fabricated Metal Products, Except Machinery and Equipment	4/3	1:1	19 days
Other Professional, Scientific and Technical Activities	5/3	2:1	30 days
Rental and Leasing Activities	4/3	1:1	33 days
Manufacture of Textiles	2/2	1:1	16 days
Manufacture of Rubber and Plastic Products	2/2	1:1	28 days
Postal and Courier Activities	18 / 2	9:1	24 days
Activities Auxiliary to Financial Services and Insurance Activities	3 / 2	2:1	28 days
Manufacture of Basic Pharmaceutical Products and Pharmaceutical Preparations	1/1	1:1	60 days
Manufacture of Motor Vehicles, Trailers and Semi-trailers	1/1	1:1	31 days
Manufacture of Other Transport Equipment	1/1	1:1	11 days
Electricity, Gas, Steam and Air Conditioning Supply	1/1	1:1	n/a
Water Collection, Treatment and Supply	1/1	1:1	n/a

Top Posting Sources

Website	Postings on Website (Mar 2021 - Feb 2023)
fish4.co.uk	455
dwp.gov.uk	386
starjobsearch.co.uk	382
indeed.com	366
reed.co.uk	351
cv-library.co.uk	286
careerbuilder.co.uk	195
simplyhired.co.uk	133
careerjet.co.uk	117
independent.co.uk	89
gumtree.com	76
leisurejobs.com	76
jobs4network.co.uk	72
engineeringjobs.co.uk	67
britishjobs.co.uk	66
jobisjob.co.uk	54
constructionjobs.co.uk	51
jobs.nhs.uk	49
theguardian.com	46
joblift.co.uk	38
jobmedic.co.uk	36
cheshireeast.gov.uk	33
findapprenticeship.service.gov.uk	31
jora.com	30
carehome.co.uk	29
hiredonline.co.uk	27
adecco.co.uk	24

e4s.co.uk	23
jobrapido.com	21
dejobs.org	20
tiptopjob.com	20
jobserve.com	19
supplychainonline.co.uk	19
adzuna.co.uk	18
essentialemploy.co.uk	18
morrisons.jobs	17
absol-group.com	16
healthjobsuk.com	13
oilandgasjobsearch.com	13
staffline.co.uk	13
iberdrola.com	12
tesco-careers.com	11
monster.co.uk	10
perfectplacement.co.uk	10
reedglobal.com	9
jobstoday.co.uk	8
searchukjobs.com	8
travelodge.co.uk	7
bennettandgame.com	6
indeed.co.uk	6



200

400

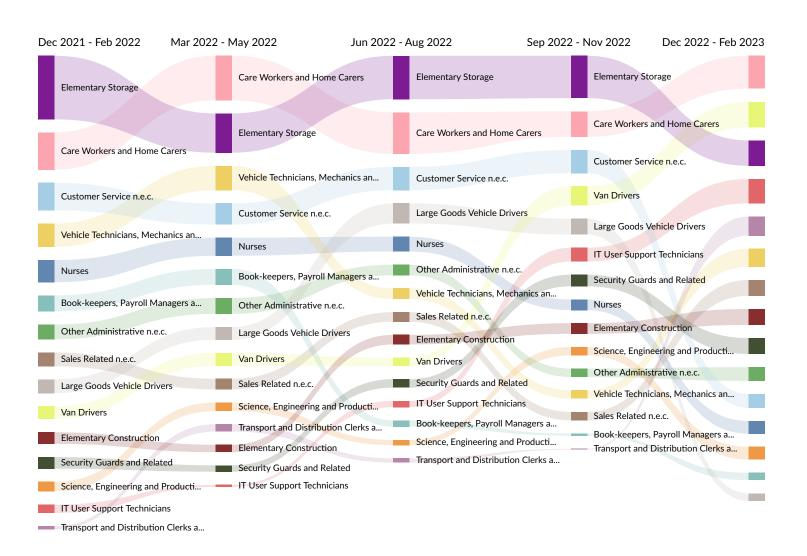
600

Top Skill Subcategories	Unique Postings	National Average
Communication	708	708
Initiative and Leadership	568	568
Personal Attributes	567	567
Inventory and Warehousing	446	446
Customer Service	381	381
Business Management	376	376
Critical Thinking and Problem Solving	251	251
General Sales Practices	248	248
Business Operations	235	235
Office and Productivity Equipment and Technology	222	222
Teaching	191	191
Food and Beverage	189	189
Administrative Support and Clerical Tasks	187	187
		5 04/0=

Process Improvement and Optimization	170	170
Material Handling	146	146
Basic Technical Knowledge	129	129
Home Health Care and Assisted Living	121	122
Auditing	116	116
Occupational Health and Safety	116	116
Childhood Education and Development	104	104

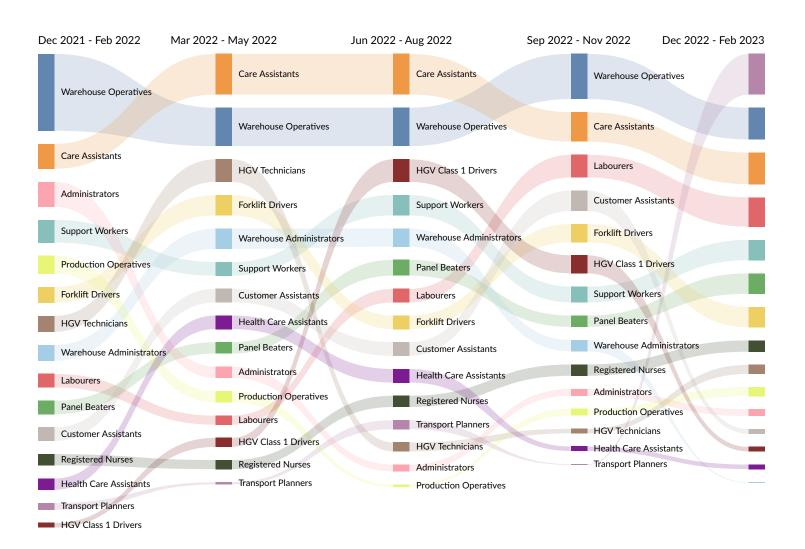
Occupation Trends in Job Postings by Quarter

The chart below captures the postings trend for the top 15 occupations posted for based on your filters.



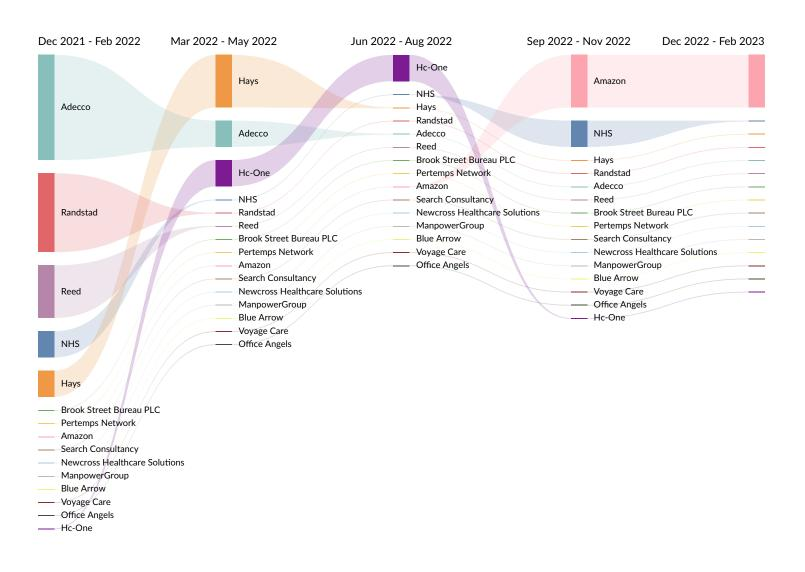
Job Title Trends in Job Postings by Quarter

The chart below captures the postings trend for the top 15 job titles posted for based on your filters.



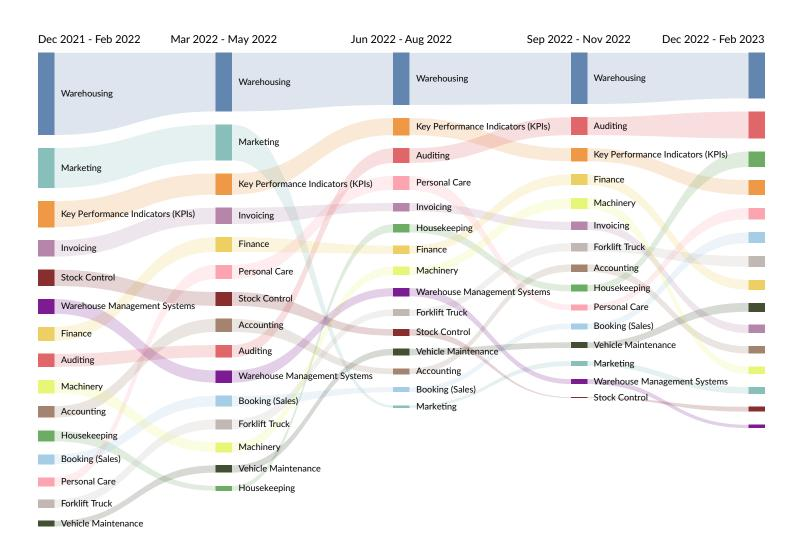
Company Trends in Job Postings by Quarter

The chart below captures the postings trend for the top 15 companies posted for based on your filters.



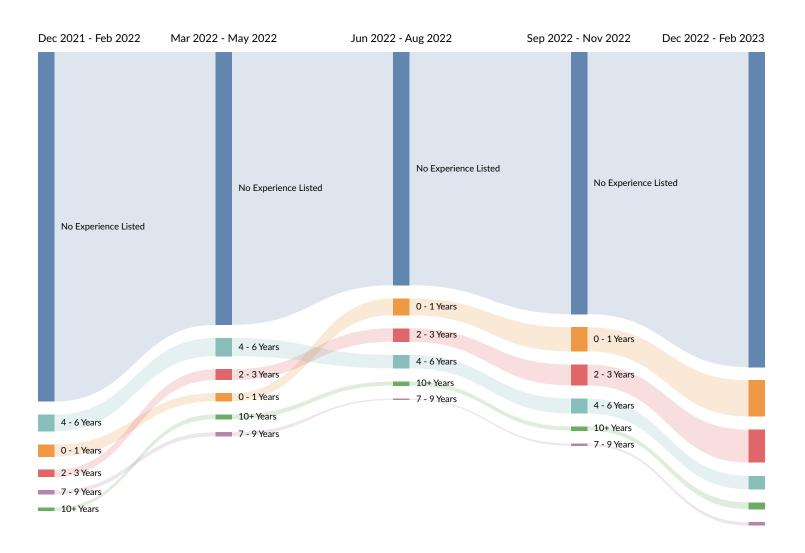
Skill Trends in Job Postings by Quarter

The chart below captures the postings trend for the top 15 skills posted for based on your filters.



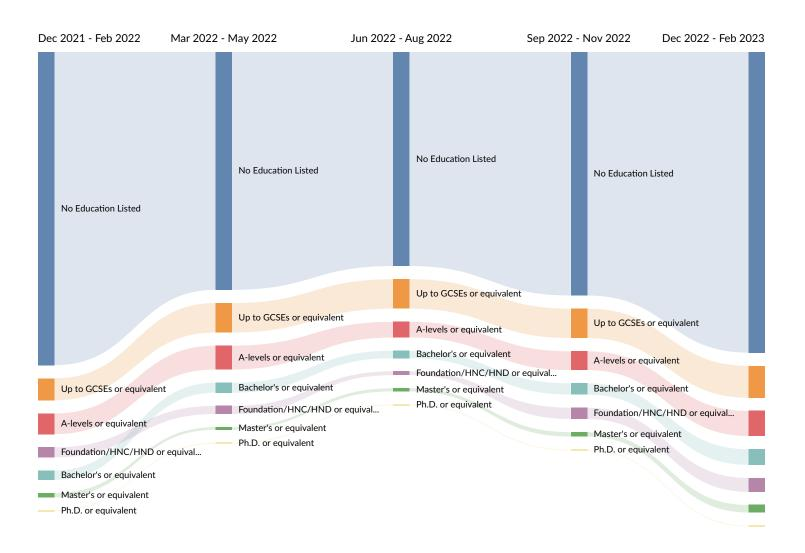
Minimum Experience Requirement Trends in Job Postings by Quarter

The chart below captures the trend for the experience requirements by quarter shown in postings in your region based on your filters.



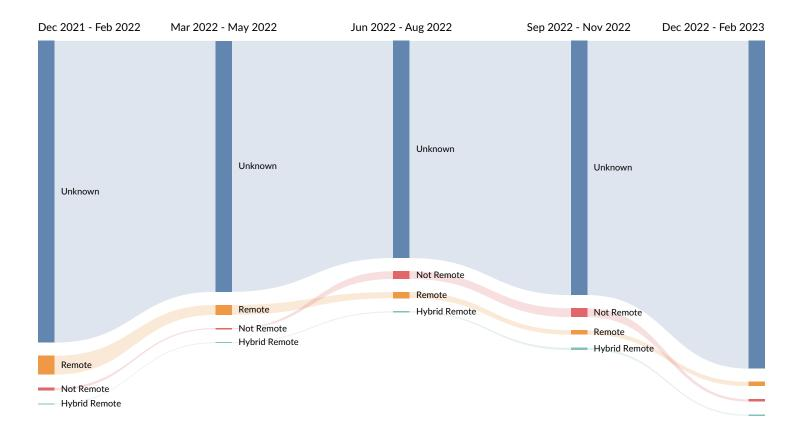
Educational Requirement Trends in Job Postings by Quarter

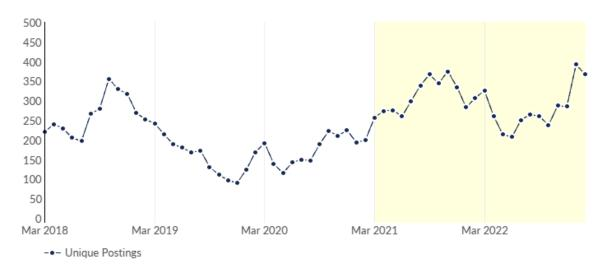
The chart below captures the quarterly trend for the educational requirements shown in postings in your region based on your filters.



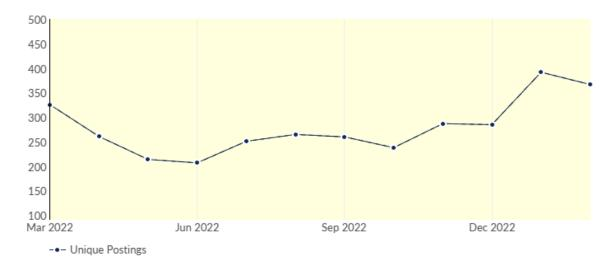
Remote Trends in Job Postings by Quarter

The chart below captures the remote posting trends based on your filters.



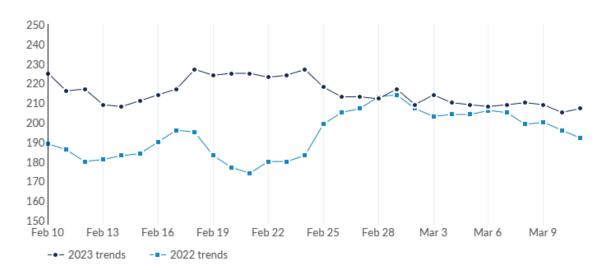


Month	Unique Postings	Posting Intensity
Feb 2023	367	2:1
Jan 2023	392	2:1
Dec 2022	285	2:1
Nov 2022	287	3:1
Oct 2022	238	2:1
Sep 2022	260	2:1
Aug 2022	265	2:1
Jul 2022	251	2:1
Jun 2022	207	3:1
May 2022	214	3:1
Apr 2022	261	3:1
Mar 2022	326	3:1



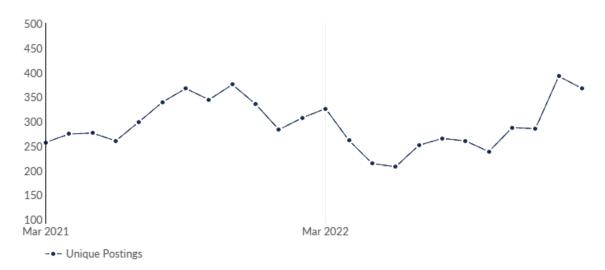
Month	Unique Postings	Posting Intensity
Feb 2023	367	2:1
Jan 2023	392	2:1
Dec 2022	285	2:1
Nov 2022	287	3:1
Oct 2022	238	2:1
Sep 2022	260	2:1
Aug 2022	265	2:1
Jul 2022	251	2:1
Jun 2022	207	3:1
May 2022	214	3:1
Apr 2022	261	3:1
Mar 2022	326	3:1

This view displays the most recent 30 days of job postings activity to show near-term trends. It does not reflect your timeframe.



Day	Unique Postings	Last Year's Unique Postings	% Change
February 10, 2023	225	189	+19.0%
February 11, 2023	216	186	+16.1%
February 12, 2023	217	180	+20.6%
February 13, 2023	209	181	+15.5%
February 14, 2023	208	183	+13.7%
February 15, 2023	211	184	+14.7%
February 16, 2023	214	190	+12.6%
February 17, 2023	217	196	+10.7%
February 18, 2023	227	195	+16.4%
February 19, 2023	224	183	+22.4%
February 20, 2023	225	177	+27.1%
February 21, 2023	225	174	+29.3%
February 22, 2023	223	180	+23.9%
February 23, 2023	224	180	+24.4%
February 24, 2023	227	183	+24.0%
February 25, 2023	218	199	+9.5%
February 26, 2023	213	205	+3.9%
February 27, 2023	213	207	+2.9%

February 28, 2023	212	213	-0.5%
March 1, 2023	217	214	+1.4%
March 2, 2023	209	207	+1.0%
March 3, 2023	214	203	+5.4%
March 4, 2023	210	204	+2.9%
March 5, 2023	209	204	+2.5%
March 6, 2023	208	206	+1.0%
March 7, 2023	209	205	+2.0%
March 8, 2023	210	199	+5.5%
March 9, 2023	209	200	+4.5%
March 10, 2023	205	196	+4.6%
March 11, 2023	207	192	+7.8%



Month	Unique Postings	Posting Intensity
Feb 2023	367	2:1
Jan 2023	392	2:1
Dec 2022	285	2:1
Nov 2022	287	3:1
Oct 2022	238	2:1
Sep 2022	260	2:1
Aug 2022	265	2:1
Jul 2022	251	2:1
Jun 2022	207	3:1
May 2022	214	3:1
Apr 2022	261	3:1
Mar 2022	326	3:1

Appendix A - Data Sources and Calculations

Lightcast Job Postings

Job postings are collected from various sources and processed/enriched to provide information such as standardized company name, occupation, skills, and geography.